LIMITED IN-PERSON ATTENDANCE PERMITTED

Due to the Novel Coronavirus pandemic and the ongoing state of emergency, in-person attendance at this Council meeting by members of the general public will be limited. Attendance will be limited to twenty percent of the stated maximum occupancy, which equates to thirty-four (34) persons (including Council members, other elected officials, and staff). Attendees will be required to sit in designated seats, appropriately spaced. In-person attendance will be allowed on a "first-come" basis.

Additionally, to ensure the meeting otherwise remains open to the public, we will continue to broadcast it live on the County's YouTube channel, which can be found via the County's website at Oconeesc.com. Further, the public may call in and listen by dialing 888-475-4499 OR 877-853-5257 and entering meeting ID # 859 8840 8608. And, individuals parked in close proximity to Council Chambers may listen to the meeting on FM 92.3.

PARTISAN POLITICAL ACTIVITY PROHIBITED

During this election season, please remain aware that engaging in partisan political activity during a County Council meeting is prohibited. Oconee Code of Ordinances Section 2-61. "Partisan political activities" are those activities that are directed at the success or failure of a political party, candidate for political office, or political group.



A G E N D A OCONEE COUNTY COUNCIL MEETING June 2, 2020 6:00 PM

Council Chambers, Oconee County Administrative Offices 415 South Pine Street, Walhalla, SC

Call to Order

Public Comment Session

[Limited to a total of forty (40) minutes, four (4) minutes per person.]

If you are not able to attend in person and you have a comment, you may submit it by contacting our Clerk to Council, Katie Smith at ksmith@oconeesc.com or 864-718-1023, so that she may receive your comment and read it into the record.

Council Member Comments

Moment of Silence

Invocation by County Council Chaplain

Pledge of Allegiance to the Flag of the United States of America

Approval of Minutes

• May 19, 2020 Regular Minutes

Administrator Comments

Council's meetings shall be conducted pursuant to the South Carolina Freedom of Information Act, Council's Rules and the Model Rules of Parliamentary Procedure for South Carolina Counties, latest edition. This agenda may not be inclusive of all issues which Council may bring up for discussion at this meeting. Items are listed on Council's agenda to give public notice of the subjects and issues to be discussed, acted upon, received as information and/or disposed of during the meeting. Items listed on Council's agenda may be taken up, tabled, postponed, reconsidered, removed or otherwise disposed of as provided for under Council's Rules, and Model Rules of Parliamentary Procedure for South Carolina Counties, latest edition, if not specified under Council's rules.

Attorney Comments

South Carolina Association of Counties / Mr. Josh Rhodes & Mr. Tim Winslow

• Membership and Accomplishments

Discussion Regarding Action Items

Discussion and actions regarding the Oconee County Rock Quarry, Quarry Operations, Quarry Pricing, and related matters

Public Comment Session

[Limited to three (3) minutes per person.]

Public Comment regarding the Rock Quarry will be limited to 3 minutes per person. Any additional comments may be made during the public comment session at the beginning of the meeting. If you have a comment you would like to submit, please contact our Clerk to Council, Katie Smith, at ksmith@oconeesc.com or 864-718-1023 or the County Administrator, Amanda Brock, at abrock@oconeesc.com or 864-903-5179 so that they may receive your comment and read it into the record.

OCCB FUNDING APPROVAL REQUESTS

Cliff's Timber, LLC Chapman Bridge Oconee Bell Preserve – 220 acres – Oconee County Conservation Bank Board Fee Simple Purchase

OCCB unanimously approved on Tuesday, May 19, 2020 for Council to approve funding in the amount of \$88,000 or 10% of the appraised value, whichever is less, for a fee simple purchase to Naturaland Trust.

Morris Family Revocable Trust – 26.26 acres – Oconee County Conservation Bank Board Conservation Easement

OCCB unanimously approved on Tuesday, May 19, 2020 for Council to approve funding in the amount of \$12,500 for a conservation easement to Upstate Forever.

Gary Lyle – 165.89 acres – Oconee County Conservation Bank Board Conservation Easement

OCCB unanimously approved on Tuesday, May 19, 2020 for Council to approve funding in the amount of \$45,000 or 10% of the appraised value, whichever is less, for a conservation easement to Oconee Soil & Water Conservation District.

Public Hearings for the Following Ordinances

If you are not able to attend in person and you would like to be heard during the public hearing, please contact Katie Smith at ksmith@oconeesc.com or 864-718-1023 so that she may coordinate your participation by telephone.

Ordinance 2020-13 "AN ORDINANCE DIRECTING THAT THE IMPLEMENTATION OF REAL PROPERTY REASSESSMENT IN OCONEE COUNTY BE DELAYED FOR ONE (1) YEAR, AS AUTHORIZED BY STATUTE; AND OTHER MATTERS RELATED THERETO."

Third Reading of the Following Ordinances

Ordinance 2020-13 [see caption above]

Second Reading of the Following Ordinances

Ordinance 2020-01 "AN ORDINANCE TO ESTABLISH THE BUDGET FOR OCONEE COUNTY AND TO PROVIDE FOR THE LEVY OF TAXES FOR ORDINARY COUNTY PURPOSES, FOR THE TRI-COUNTY TECHNICAL COLLEGE SPECIAL REVENUE FUND, FOR THE EMERGENCY SERVICES PROTECTION SPECIAL REVENUE FUND, FOR THE ROAD MAINTENANCE SPECIAL REVENUE FUND, FOR THE BRIDGE AND CULVERT CAPITAL PROJECT FUND, FOR THE ECONOMIC DEVELOPMENT CAPITAL PROJECT FUND, FOR THE DEBT SERVICE FUND, FOR THE VICTIM SERVICES SPECIAL REVENUE FUNDS, FOR THE CAPITAL VEHICLE / EQUIPMENT FUND, ALL IN OCONEE COUNTY FOR THE FISCAL YEAR BEGINNING JULY 1, 2020 AND ENDING JUNE 30, 2021."

Ordinance 2020-02 "AN ORDINANCE TO ESTABLISH THE BUDGET FOR THE SCHOOL DISTRICT OF OCONEE COUNTY AND TO PROVIDE FOR THE LEVY OF TAXES FOR THE OPERATIONS OF THE SCHOOL DISTRICT OF OCONEE COUNTY FOR THE FISCAL YEAR BEGINNING JULY 1, 2020 AND ENDING JUNE 30, 2021."

Ordinance 2020-03 "AN ORDINANCE TO PROVIDE FOR THE LEVY OF TAXES FOR THE KEOWEE FIRE SPECIAL TAX DISTRICT AND TO ESTABLISH THE BUDGET FOR THE KEOWEE FIRE SPECIAL TAX DISTRICT FOR THE FISCAL YEAR BEGINNING JULY 1, 2020 AND ENDING JUNE 30, 2021."

First Reading of the Following Ordinances

[None Scheduled]

First & Final Reading for the Following Resolutions

[None Scheduled]

Discussion Regarding Action Items

PRT Commission State and Local ATAX recommendations of \$242,500 (See attached spreadsheet). The requests were unanimously approved and recommended by the PRT Commission on 05/7/20.

- PRT Commission and PRT staff recommends \$46,500 from Local ATAX funds for the Museum Docent Program-Year 4 (\$41,500) and the South Carolina Sports Alliance (\$5,000).
- PRT Commission and PRT staff recommends a total of \$171,000 in ATAX funds for the FY20 Visit Oconee SC Budget. It is estimated that \$150,000 will come from State ATAX funds and \$21,000 from Local ATAX funds. Exact amounts from each account will be determined upon receipt of the 4th Quarter State ATAX check in August 2020.

It is staff's recommendation of approval of ATAX recommendations from the PRT Commission.

Council's meetings shall be conducted pursuant to the South Carolina Freedom of Information Act, Council's Rules and the Model Rules of Parliamentary Procedure for South Carolina Counties, latest edition. This agenda may not be inclusive of all issues which Council may bring up for discussion at this meeting. Items are listed on Council's agenda to give public notice of the subjects and issues to be discussed, acted upon, received as information and/or disposed of during the meeting. Items listed on Council's agenda may be taken up, tabled, postponed, reconsidered, removed or otherwise disposed of as provided for under Council's Rules, and Model Rules of Parliamentary Procedure for South Carolina Counties, latest edition, if not specified under Council's rules.

Change Order # 6 to PO # 53771 Title: New Office / ADA Restrooms for Chau Ram / Oconee PRT-Chau Ram / \$86,760.00

Economic Development Millage Fund: \$86,760.00 / Project Cost: \$86,760.00 / Balance: \$0.00

On October 15, 2019, Council approved Design Build / Construction services to J. Davis Construction for New Office/ ADA Restrooms for Chau Ram & Park Shelters / Storage facilities for High Falls in the amount of \$858,440.00 [plus contingency in the amount of \$44,162.00] for a total award of \$902,602.00. Council also authorized the County Administrator to sign any change orders within the contingency amount.

The Chau Ram building was originally planned to be built in-house with Facilities Maintenance handling the building and Roads and Bridges handling the site work, parking and access work. After budget approval, Facilities had to be pulled for an emergency project. The County has had three FEMA incidents occupying the Roads and Bridges division and limiting available staff. This resulted in a necessity to bid the project and has resulted in a number of change orders for items that were planned to be completed inhouse.

It is the staff's recommendation that Council [1] approve the PO # 53711 Change Order Number 6 in the amount \$86,760.00.00 which makes the total purchase order amount \$558,307.07 and [2] authorize the County Administrator to execute sign change order.

Request Council consideration and approval of a "Life After Lockup" participant for a full time employment position within Oconee County

Council Committee Reports

Executive Session

[upon reconvening Council may take a Vote and/or take Action on matters brought up for discussion in Executive Session, if required]

For the following purposes, as allowed for in § 30-4-70(a) of the South Carolina Code of Laws:

[1] Discuss contractual matter(s) related to potential property purchases for public health and safety purposes.

Adjourn

Assisted Listening Devices [ALD] are available to accommodate the special needs of citizens attending meetings held in Council Chambers.

ALD requests should be made to the Clerk to Council at least 30 minutes prior to the meeting start time.

Oconee County Council, Committee, Board & Commission meeting schedules, agendas are posted at the Oconee County Administration Building & are available on the County Council Website.

Council's meetings shall be conducted pursuant to the South Carolina Freedom of Information Act, Council's Rules and the Model Rules of Parliamentary Procedure for South Carolina Counties, latest edition. This agenda may not be inclusive of all issues which Council may bring up for discussion at this meeting. Items are listed on Council's agenda to give public notice of the subjects and issues to be discussed, acted upon, received as information and/or disposed of during the meeting. Items listed on Council's agenda may be taken up, tabled, postponed, reconsidered, removed or otherwise disposed of as provided for under Council's Rules, and Model Rules of Parliamentary Procedure for South Carolina Counties, latest edition, if not specified under Council's rules.

^{*}No questionnaires on file for the seats listed above

OCONEE CODE OF ORDINANCES

Sec. 2-61. - Access to and conduct at county meetings, facilities and property.

- (a) Purpose. The county council has determined that it is necessary to regulate access to county facilities, grounds and property in order to ensure the safety and security of the public who visit these areas or the county employees who serve them. The conduct of persons who visit county facilities and/or who have contact with county employees must also be regulated to preserve public order, peace and safety. The regulation of access and conduct must be balanced with the right of the public to have reasonable access to public facilities and to receive friendly, professional service from county employees. These regulations apply to all county facilities and meetings, as defined below, for and over which county council exercises control and regulation, and to the extent, only, not preempted by state or federal law.
- (b) Definitions. The following words, terms and phrases, when used in this section, shall have the meanings ascribed to them in this subsection, except where the context clearly indicates a different meaning:

Facility means any building, structure, or real property owned, leased, rented, operated or occupied by the county or one of its departments, offices or agencies.

Meeting means any assemblage of persons for the purpose of conducting county governmental business, operations or functions or any assemblage of persons within a county governmental facility. The term "meeting" includes, but is not limited to, county council meetings, county board and committee and staff meetings, trials, hearings and other proceedings conducted in the courts of general sessions and common pleas, family court, master-in-equity, probate court and magistrate's court; and other meetings by entities duly authorized by the county council.

- (c) Prohibited acts. It shall be unlawful for any person to:
 - Utter loud, obscene, profane, threatening, disruptive or abusive language or to engage in any disorderly or disruptive conduct that impedes, disrupts or disturbs the orderly proceedings of any meeting, or operations of any department or function of the county government, including, without limitation, speaking when not explicitly recognized and authorized to do so by the presiding official in such meeting.
 - (2) Bring, carry, or otherwise introduce any firearm, knife with blade longer than two inches or other dangerous weapon, concealed or not concealed, into any facility or meeting. This prohibition does not apply to law enforcement personnel or any other person whose official, governmental duties require them to carry such firearm, knife, or other weapon.
 - (3) Engage in partisan political activity, including speech, in any meeting not authorized and called for the purpose of partisan political activity and explicitly authorized for such purpose in the facility in which such activity is to be conducted, or refusing to cease such activity when the presiding official of the meeting in question has ruled that the activity in question is partisan political activity and has directed that such activity stop.
 - (4) Interfere with, impede, hinder or obstruct any county governmental official or employee in the performance of his duties, whether or not on county government property.
 - (5) Enter any area of a county government facility, grounds or property when such entry is prohibited by signs, or obstructed or enclosed by gates, fencing or other physical barriers. Such areas include rooms if clearly marked with signs to prohibit unauthorized entry.
 - (6) Enter by vehicle any area of a county governmental facility, grounds or property when such area is prohibited by signs or markings or are obstructed by physical barriers; or park a vehicle in such restricted areas; or park in a manner to block, partially block or impede the passage of traffic in driveways; or park within 15 feet of a fire hydrant or in a fire zone; or park in any area not designated as a parking space; or park in a handicapped parking space without proper placarding or license plate; or park in a reserved parking space without authorization.

- (7) Use any county governmental facility, grounds or other property for any purpose not authorized by law or expressly permitted by officials responsible for the premises.
- (8) Enter without authorization or permission or refuse to leave any county governmental facility, grounds or other property after hours of operation.
- (9) Obstruct or impede passage within a building, grounds or other property of any county governmental facility.
- (10) Enter, without legal cause or good excuse, a county governmental facility, grounds or property after having been warned not to do so; or, having entered such property, fail and refuse without legal cause or good excuse to leave immediately upon being ordered or requested to do so by an official, employee, agent or representative responsible for premises.
- (11) Damage, deface, injure or attempt to damage, deface or injure a county governmental property, whether real property or otherwise.
- (12) Enter or attempt to enter any restricted or nonpublic ingress point or any restricted access area, or bypass or attempt to bypass the designated public entrance or security checkpoint of a facility without authorization or permission.
- (13) Perform any act which circumvents, disables or interferes with or attempts to circumvent, disable or interfere with a facility's security system, alarm system, camera system, door lock or other intrusion prevention or detection device. This includes, without limitation, opening, blocking open, or otherwise disabling an alarmed or locked door or other opening that would allow the entry of an unauthorized person into a facility or restricted access area of the facility.
- (14) Exit or attempt to exit a facility through an unauthorized egress point or alarmed door.
- (d) Penalty for violation of section. Any person violating the provisions of this section shall be deemed guilty of a misdemeanor and, upon conviction, shall be punished in accordance with section 1-7. In addition, vehicles that are improperly parked on any county property, facility, or other premises may be towed at the owner's expense.

(Ord. No. 2003-04, §§ 1—4, 4-15-2003; Ord. No. 2012-06, § 1, 4-3-2012)



Updated FY 2020-2021 Budget Announcement

The following is the updated dates for the FY 2020-2021 Budget.

June 11, 2020 – Special Council Meeting at 6pm

- Public Hearing for Ordinances 2020-01, 2020-02, & 2020-03
- 2nd Reading for Ordinance 2020-01

June 16, 2020 at 6pm

- Public Hearing for Ordinances 2020-01, 2020-02, & 2020-03
- 3rd & Final Reading for Ordinances 2020-02 & 2020-03

June 25, 2020 – Special Council Meeting at 6pm

• 3rd & Final Reading for Ordinance 2020-01

STATE OF SOUTH CAROLINA COUNTY OF OCONEE

ORDINANCE 2020-13

AN ORDINANCE DIRECTING THAT THE IMPLEMENTATION OF REAL PROPERTY REASSESSMENT IN OCONEE COUNTY BE DELAYED FOR ONE (1) YEAR, AS AUTHORIZED BY STATUTE; AND OTHER MATTERS RELATED THERETO.

WHEREAS, Section 12-43-217(A) of the South Carolina Code of Laws, as amended ("S.C. Code"), requires that once every fifth year each county within the State of South Carolina (the "State") shall appraise and equalize those properties under its jurisdiction, and that such property evaluation must be complete at the end of December of the fourth year, and the county must notify every taxpayer of any change in value or classification if the change is one thousand dollars or more, and requires that in the fifth year, the county shall implement the program and assess all property on the newly appraised value; and,

WHEREAS, S.C. Code § 12-43-217(B) establishes that a county by ordinance may postpone, for not more than one (1) property tax year, the implementation of revised values resulting from the equalization program provided pursuant to S.C. Code § 12-43-217(A), and that the postponement ordinance will apply to all revised values, including values for state-appraised property, and that the postponement allowed by such subsection will not affect the schedule of the appraisal and equalization program required pursuant to S.C. Code § 12-43-217(A); and,

WHEREAS, Oconee County, South Carolina (the "County"), a body politic and corporate and a political subdivision of the State of South Carolina, pursuant to and in accordance with S.C. Code § 12-43-217, is in the process of completing the requirements of subsection (A) thereof, such that the property valuation required by that subsection will be complete or substantially complete by the end of December, 2020, and implemented no later than property tax year 2022; and,

WHEREAS, the County, acting by and through its County Council (the "County Council"), desires to postpone the implementation of revised values resulting from such equalization program, in order to ensure that all values compiled as a result of the reassessment are as complete and accurate as possible.

NOW, THEREFORE, be it ordained by Oconee County Council in meeting duly assembled that:

1. Oconee County, South Carolina acting by and through its County Council, and pursuant to S.C. Code § 12-43-217(B), hereby directs that the implementation of revised values resulting from the equalization program provided pursuant to S.C. Code 12-43-217(A), shall be postponed in the County for one (1) property tax year. The County Council further directs that

such postponement shall apply to all revised values, including values for state-appraised property. The County Council further directs that the postponement provided by this Ordinance shall not affect the schedule of the appraisal and equalization program otherwise required pursuant to S.C. Code § 12-43-217.

- 2. All Ordinances, orders, and resolutions in conflict herewith are, to the extent of such conflict only, repealed and rescinded.
- 3. Should any part or portion of this ordinance be deemed unconstitutional or otherwise unenforceable by any court of competent jurisdiction, such finding shall not affect the remainder hereof, all of which is hereby deemed separable.
- 4. This ordinance shall take effect and be in force from and after third reading and public hearing.

ORDAINED in meeting, duly asser	mbled, this of, 2020.
ATTEST:	
Katie Smith Clerk to Oconee County Council	Julian Davis, III Chair, Oconee County Council

First Reading: May 5, 2020
Second Reading: May 19, 2020
Third Reading: June 2, 2020
Public Hearing: June 2, 2020

STATE OF SOUTH CAROLINA COUNTY OF OCONEE ORDINANCE 2020-01

AN ORDINANCE TO ESTABLISH THE BUDGET FOR OCONEE COUNTY AND TO PROVIDE FOR THE LEVY OF TAXES FOR ORDINARY COUNTY PURPOSES, FOR THE TRI-COUNTY TECHNICAL COLLEGE SPECIAL REVENUE FUND, FOR THE EMERGENCY SERVICES PROTECTION SPECIAL REVENUE FUND, FOR THE ROAD MAINTENANCE SPECIAL REVENUE FUND, FOR THE BRIDGE AND CULVERT CAPITAL PROJECT FUND, FOR THE ECONOMIC DEVELOPMENT CAPITAL PROJECT FUND, FOR THE DEBT SERVICE FUND, FOR THE VICTIM SERVICES SPECIAL REVENUE FUNDS, FOR THE CAPITAL VEHICLE / EQUIPMENT FUND, ALL IN OCONEE COUNTY FOR THE FISCAL YEAR BEGINNING JULY 1, 2020 AND ENDING JUNE 30, 2021.

BE IT ORDAINED by the County Council for Oconee County, South Carolina, (the "County Council"), in accordance with the general law of the State of South Carolina and the Acts and Joint Resolutions of the South Carolina General Assembly, as follows:

SECTION 1

Pursuant to Section 4-9-140 of the South Carolina Code of Laws, 1976, as amended, the following amounts are hereby appropriated for the 2020-2021 fiscal year for Oconee County (the "County") for ordinary county purposes.¹

General Fund:		
Administrator	675,548	
Airport	1,305,382	
Assessor	1,091,295	
Board of Assessment Appeals	11,251	
Building Codes	639,596	
Chau Ram Park	395,565	
County Attorney	382,372	
County Council	317,277	
Debt Service Lease Payments	1,414,107	
Delinquent Tax Collector	445,255	
Department of Social Services	12,750	
Economic Development	617,849	
Emergency Services	5,484,912	
Facilities Maintenance	1,590,517	
Finance Office	645,159	
Health and Human Services Direct Aid	632,000	
Health Department	20,450	
High Falls Park	445,942	
Human Resources	324,109	
Information Technology	1,082,924	

¹ See Attachment A, which is incorporated herein by reference, for detailed budgetary appropriations.

Ordinance 2020-01 Page 1 of 11

_

Legislative Delegation	95,839	
Library	1,470,906	
Magistrate	860,602	
Non-Departmental	2,174,000	
Other Financing Uses	124,000	
Parks, Recreation and Tourism	769,448	
Planning	330,443	
Procurement	198,943	
Register of Deeds	348,364	
Roads and Bridges	2,957,906	
Soil and Water Conservation District	83,563	
Solid Waste	4,967,211	
South Cove Park	507,346	
Vehicle Maintenance	957,443	
Veterans' Affairs	209,652	
Voter Registration and Elections	250,867	
Total General:	200,007	33,840,793
Elected/Appointed Officials		
Auditor	562,436	
Clerk of Court	725,900	
Coroner	282,678	
Probate Court	373,891	
Public Defender	240,000	
Sheriff	9,690,059	
Animal Control	667,303	
Communications	1,726,084	
Detention Center	4,384,372	
Solicitor	959,785	
Treasurer	585,869	
Total Elected Officials:		20,198,377
Special Revenue Funds: ²		
Emergency Services Protection	1,447,000	
Victim Services - Sheriff's Office	127,223	
Victim Services - Solicitor's Office	76.222	
911 Fund	984,000	
Tri-County Technical College	1,604,000	
Road Maintenance Fund	2,520,000	
Total Special Revenue Funds:	,,,,,,,,,	6,758,445
		, ,
Capital Project Funds: ³		
Economic Development	1,827,873	
Bridge & Culvert Fund	1,150,000	
Capital Equipment / Vehicle Fund	1,196,728	
	,, -	

Ordinance 2020-01 Page 2 of 11

² See sections 3 – 10 below.
³ See sections 3 – 10 below.

Total Capital Project Funds:	4	1,174,601
Enterprise Fund:	5	5,081,921
Debt Service Fund:	1	1,243,688
Grand Total of all Funds FY 2020-2021	71	1,297,825

SECTION 2

A tax of sufficient millage to fund the aforestated appropriations (see also Sections 3 through 10 below) for the Oconee County Budget for the fiscal year beginning July 1, 2020 and ending June 30, 2021, after crediting against such appropriations all other unrestricted revenue anticipated to accrue to Oconee County and any fund balance budgeted to be used during said fiscal year, is hereby directed to be levied upon all taxable property, eligible to be lawfully taxed for such purposes, in Oconee County. The Auditor of Oconee County is hereby requested to recommend to the Oconee County Council, for approval by Oconee County Council, a sufficient millage levy, and the Treasurer of Oconee County is herein directed to collect sufficient millage on taxable property in Oconee County to provide for the aforestated operations appropriations and direct expenditures of Oconee County for the fiscal year beginning July 1, 2020 and ending June 30, 2021. The Auditor and Treasurer of Oconee County are hereby directed to fund such bond repayment sinking fund(s) as are necessary to provide for an orderly and timely payment of the debt service of Oconee County and to satisfy any debt covenants.

SECTION 3

A tax of 3.0 mills to provide funding for the Tri-County Technical College Special Revenue Fund is hereby levied on all taxable property, eligible to be lawfully taxed for such purposes, in Oconee County. The revenue from this levy is hereby appropriated for expenditures in the amount of \$1,604,000, for support of Tri-County Technical College. The Auditor of Oconee County is hereby requested to levy and the Treasurer of Oconee County is herein directed to collect the millage on taxable property in Oconee County to provide for the aforestated appropriations of the Tri-County Technical College Special Revenue fund for the fiscal year beginning July 1, 2020 and ending June 30, 2021. To the extent such levy results in revenues in excess of the amount appropriated above, all such revenues shall be retained and accounted for in the Tri-County Technical College Special Revenue Fund and shall be carried forward from year to year as fund balance in this fund to be appropriated by Oconee County Council through future budget adoption or budget amendments.

SECTION 4

A tax of 2.9 mills to provide funding for the Emergency Services Protection Special Revenue Fund is hereby levied on all taxable property eligible to be lawfully taxed for such purposes, in Oconee County. The combined revenue from this levy and a portion of fund balance as authorized by County Council is hereby appropriated for expenditures in the amount of \$1,447,000, for the Emergency Services Protection Special Revenue Fund. The Auditor of Oconee County is hereby requested to levy and the Treasurer of Oconee County is herein directed to collect the millage on taxable property in Oconee County to provide for the aforestated operations appropriations and direct expenditures of the Emergency Services Protection Special Revenue Fund for the fiscal year beginning July 1, 2020 and ending June 30, 2021. To the extent such levy results in revenues in excess of the amount appropriated above, all such revenues shall be retained and accounted for in the Emergency Services Protection Special Revenue Fund and shall be carried forward from year to year as fund balance in this fund to be appropriated by Oconee County Council through future budget adoption or budget amendments.

Ordinance 2020-01 Page 3 of 11

SECTION 5

A tax of 2.1 mills to provide funding for the Road Maintenance Special Revenue Fund is hereby levied on all taxable property, eligible to be lawfully taxed for such purposes, in Oconee County. The combined revenue from this levy and a portion of fund balance as authorized by County Council is hereby appropriated, for expenditures in the amount of \$2,520,000 for the Road Maintenance Special Revenue Fund. The Auditor of Oconee County is hereby requested to levy and the Treasurer of Oconee County is herein directed to collect the millage on taxable property within Oconee County to provide for the aforestated operations appropriations and direct expenditures of the Road Maintenance Special Revenue Fund for the fiscal year beginning July 1, 2020 and ending June 30, 2021. To the extent such levy results in revenues in excess of the amount appropriated above, all such revenues shall be retained and accounted for in the Road Maintenance Special Revenue Fund and shall be carried forward from year to year as fund balance in this fund to be appropriated by Oconee County Council through future budget adoption or budget amendments.

SECTION 6

A tax of 1 mill to provide funding for the Bridge and Culvert Capital Project Fund is hereby levied on all taxable property, eligible to be lawfully taxed for such purposes, in Oconee County. The combined revenue from this levy and a portion of fund balance as authorized by County Council is hereby appropriated, for expenditures in the amount of \$1,150,000, for the Bridge and Culvert Capital Project Fund. The Auditor of Oconee County is hereby requested to levy and the Treasurer of Oconee County is herein directed to collect the millage on taxable property in Oconee County to provide for the aforestated operations appropriations and direct expenditures of the Bridge and Culvert Capital Project Fund for the fiscal year beginning July 1, 2020 and ending June 30, 2021. To the extent such levy results in revenues in excess of the amount appropriated above, all such revenues shall be retained and accounted for in the Bridge and Culvert Capital Project Fund and shall be carried forward from year to year as fund balance in this fund to be appropriated by Oconee County Council through future budget adoption or budget amendments.

SECTION 7

A tax of 2.4 mills to provide funding for the Economic Development Capital Project Fund is hereby levied on all taxable property, eligible to be lawfully taxed for such purposes, in Oconee County. The combined revenue from this levy, other anticipated restricted revenues, transfers, and a portion of fund balance as authorized by County Council is hereby appropriated for expenditures in the amount of \$1,827,873 for the Economic Development Capital Projects Fund for projects approved by County Council. The Auditor of Oconee County is hereby requested to levy and the Treasurer of Oconee County is herein directed to collect the millage on taxable property in Oconee County to provide for the aforestated operations appropriations and direct expenditures of the Economic Development Capital Project Fund for the fiscal year beginning July 1, 2020 and ending June 30, 2021. To the extent such levy results in revenues in excess of the amount appropriated above, all such revenues shall be retained and accounted for in the Economic Development Capital Project Fund and shall be carried forward from year to year as fund balance in this fund to be appropriated by Oconee County Council through future budget adoption or budget amendments.

SECTION 8

A tax of 3.5 mills to provide funding for the Debt Service Fund is hereby levied on all taxable property, eligible to be lawfully taxed for such purposes, in Oconee County. The combined revenue from this levy and a portion of fund balance as authorized by County Council is hereby appropriated for expenditures in the amount of \$1,243,688, for the Debt Service Fund. The Auditor of Oconee County is hereby requested to levy and the Treasurer of Oconee County is herein directed to collect the millage on taxable property in Oconee County to provide for the aforestated operations appropriations and direct expenditures of the Debt Service Fund for the fiscal year beginning July 1,

Ordinance 2020-01 Page 4 of 11

2020 and ending June 30, 2021. To the extent such levy results in revenues in excess of the amount appropriated above, all such revenues shall be retained and accounted for in the Debt Service Fund and shall be carried forward from year to year as fund balance in this fund to be appropriated by Oconee County Council through future budget adoption or budget amendments.

SECTION 9

Oconee County receives certain recurring revenues that are restricted for certain purposes. These revenues are accounted for in various special revenue funds including the Victim Services-Sheriff's Office Fund, Victim Services-Solicitor's Office Fund, and 911 Fund, special revenue funds. Any surplus in these funds of the County or any moneys accruing therefrom shall be retained and accounted for in these funds and shall be carried forward from year to year as fund balances in such funds.

SECTION 10

A tax of 2.0 mills to provide funding for the Capital Vehicle / Equipment Fund is hereby levied on all taxable property, eligible to be lawfully taxed for such purposes, in Oconee County. The combined revenue from this levy and a portion of fund balance as authorized by County Council is hereby appropriated for expenditures in the amount of \$1,196,728, for the Capital Vehicle / Equipment Fund. The Auditor of Oconee County is hereby requested to levy and the Treasurer of Oconee County is herein directed to collect the millage on taxable property in Oconee County to provide for the aforestated operations appropriations and direct expenditures of the Capital Vehicle / Equipment Fund for the fiscal year beginning July 1, 2020 and ending June 30, 2021. To the extent such levy results in revenues in excess of the amount appropriated above, all such revenues shall be retained and accounted for in the Capital Vehicle / Equipment Fund and shall be carried forward from year to year as fund balance in this fund to be appropriated by Oconee County Council through future budget adoption or budget amendments.

SECTION 11

All capital projects and multi-year grant appropriations made by prior year budget ordinances for which the respective monies have been obligated or encumbered are hereby carried forward and reappropriated, as of July 1, 2020, as a part of the budget authorized by this Ordinance.

SECTION 12

Capital projects are budgeted on a project basis instead of an annual basis and as such, unexpended appropriations for uncompleted capital projects are carried forward as a part of the budget authorized by this Ordinance

SECTION 13

All unexpended appropriations as of June 30, 2020, except for those specifically carried forward by this Ordinance shall lapse and expire and the monies involved shall revert to the fund balance of the fund from which the appropriation originated. The remaining unexpended appropriations will revert to the fund balance of the fund from which the appropriation originated, as stated herein.

SECTION 14

The County Administrator, as required by state law, shall oversee and supervise the day-to-day implementation of this budget ordinance, including the execution and delivery, on behalf of the County, of all contractual documents necessary or required for the expenditure of funds authorized by this budget ordinance, for the purposes for which such funds are so authorized. Subject to the procurement policies of the County, the County Administrator is hereby authorized to contract and enter into contracts on behalf of the County for purposes, activities and matters budgeted for herein.

Ordinance 2020-01 Page 5 of 11

SECTION 15

The fees authorized for all county departments to charge for services of the county and to use for operations of the county are as set forth in a schedule of fees. This schedule of fees attached hereto as **ATTACHMENT B**, is incorporated herein by reference as fully as if set forth verbatim herein, and adopted as part of this ordinance, and the fees are hereby approved to be charged by the appropriate county departments. The County Administrator is hereby authorized to execute the Airport T-Hangar rental agreements, consistent with the rates established on **ATTACHMENT B**.

SECTION 16

The County began contributing to retiree health benefits (the "Retiree Health Benefit Plan" or "Plan") on behalf of employees and county retirees on January 1, 1985. Several amendments to the County's Plan guidelines have occurred since that time; however, nothing in the Plan amendments permits or affords grandfathering eligibility for any individual other than those outlined explicitly in the guidelines, which are incorporated herein by reference, as fully as if set forth verbatim, and adopted as part of this Ordinance, and the rates are hereby approved to be charged and administered according to the Retiree Health Plan Guidelines. The County Administrator is authorized to administer the Plan in accordance with these guidelines and to establish health reimbursement accounts for eligible retirees for contributory purposes for the fiscal year beginning July 1, 2020 and ending June 30, 2021. **DUE TO THE RISK OF UNKNOWN CIRCUMSTANCES, THIS PLAN** MAY BE DEEMED NON-SUSTAINABLE AT SOME FUTURE TIME. THE RETIREE HEALTH BENEFIT GUIDELINES ARE DISCRETIONARY ON THE PART OF THE COUNTY AND THE EMPLOYEE AND DO NOT CREATE ANY EXPRESS OR IMPLIED CONTRACT OF THIS BENEFIT BEING PROVIDED IN THE FUTURE OR IN ANY PARTICULAR AMOUNT AT ANY TIME. NO PAST PRACTICES OR PROCEDURES, PROMISES OR ASSURANCES, WHETHER WRITTEN OR ORAL, FORM ANY EXPRESS OR IMPLIED AGREEMENT TO CONTINUE SUCH PRACTICES OR PROCEDURES. IT IS EXPLICITLY STATED AND RECOGNIZED BY THE COUNTY AND EVERY EMPLOYEE ACCEPTING BENEFITS UNDER THE PLAN THAT ALL EMPLOYMENT IN OCONEE COUNTY (EXCEPT FOR THE OCONEE COUNTY ADMINISTRATOR AND SUCH OTHERS AS ARE SPECIFICALLY AUTHORIZED BY COUNTY COUNCIL TO BE BOUND TO AN EMPLOYMENT CONTRACT), IS "AT WILL" AND THAT ALL PROVISIONS OF ANY AND ALL EMPLOYMENT BENEFITS, INCLUDING WITHOUT LIMITATION, THOSE DESCRIBED IN THE PLAN IS ALWAYS SUBJECT TO ANNUAL **COUNTY** APPROPRIATION \mathbf{BY} **OCONEE** COUNCIL. WHICH GUARANTEED AND NEVER WILL BE GUARANTEED.

SECTION 17

If any clause, phrase, sentence, paragraph, appropriation, or section of this Ordinance shall be held invalid for any reason, it shall not affect the validity of this Ordinance as a whole or the remaining clauses, phrases, sentences, paragraphs, appropriations, or sections hereof, which are hereby declared separable.

SECTION 18

All other orders, resolutions, and ordinances of Oconee County, inconsistent herewith, are, to the extent of such inconsistency only, hereby revoked, rescinded, and repealed.

SECTION 19

This Ordinance shall become effective upon approval on third reading and enforced from and after July 1, 2020.

Ordinance 2020-01 Page 6 of 11

SECTION 20

The budget provisos attached hereto are hereby incorporated herein, by reference, as fully as if set forth verbatim herein, and adopted as part of this Ordinance.

Adopted in meeting duly assembled this d	ay of June, 2020.
	OCONEE COUNTY, SOUTH CAROLINA
	Julian Davis III
	Chairman, Oconee County Council

ATTEST

Katie Smith

Clerk to County Council

First Reading: May 19, 2020 Second Reading: June 2, 2020 Public Hearing: June 11, 2020 Third Reading: June 16, 2020 Public Hearing: June 16, 2020

Ordinance 2020-01 Page 7 of 11

STATE OF SOUTH CAROLINA COUNTY OF OCONEE BUDGET PROVISOS FOR FISCAL YEAR 2020-2021 ORDINANCE 2020-01

Section 1

The fund appropriations made herein shall not be exceeded without proper authority or amendment by Oconee County Council. Any officer incurring indebtedness on the part of the County in excess of the appropriations herein made or authorized shall be liable upon his official bond.

Section 2

The Finance Director and Treasurer of Oconee County shall prepare such separate records and books of account as may be required by the United States Government or any of its agencies or by the State of South Carolina or any of its agencies, reflecting the receipt and disposition of all funds.

Section 3

All purchasing and contracting for the acquisition of goods and services for County purposes shall be in accordance with procedures outlined in the County Procurement Ordinance, as codified. Subject to the provisions of Oconee County policies, whenever possible and practical, goods and services shall be purchased from firms and individuals located in Oconee County whenever goods and services of equal quality and specifications are available from local suppliers at prices less than or equal to prices submitted by nonresident suppliers.

Section 4

No bills or claims against Oconee County shall be approved for payment and no check will be issued for same unless such bills or claims are properly itemized showing the goods purchased or services rendered, dated as of the date of delivery of said goods and/or services and signed by the person receiving said goods or services.

Section 5

No officer, elected official, or employee of Oconee County shall furnish any services or sell any materials or supplies to the County for pay, except upon open quote or bid in accordance with the County Procurement Ordinance, as codified.

Section 6

County Council may transfer funds from any fund, department, activity, or purpose to another by normal Council action, subject to all other applicable legal requirements.

The County Administrator is authorized to:

- (1) Transfer non-salary appropriations within a department, or between departments within a fund, provided that no such transfer exceeds Fifty Thousand and 00/100 (\$50,000.00) Dollars; this restriction may not be circumvented by way of multiple transfers.
- (2) Transfer salary appropriations within a department, or between departments within a fund, provided that the sum of such transfers for the entire fiscal year does not exceed One Hundred Thousand and 00/100 (\$100,000.00) Dollars.
- (3) Transfer between salary appropriations and non-salary appropriations within a department, or between departments within a fund, provided that no such transfer exceeds Ten Thousand and 00/100 (\$10,000.00) Dollars; this restriction may not be

Ordinance 2020-01 Page 8 of 11

- circumvented by way of multiple transfers; and, the sum of such transfers for the entire fiscal year shall not exceed One Hundred Thousand and 00/100 (\$100,000.00) Dollars.
- (4) Any other transfers by the County Administrator require Council authorization.
- (5) Transfers by the County Administrator shall be reflected on the budgetary reports regularly submitted to Council.

All transfers authorized by this section are subject to the overall fund appropriation limits of this Ordinance

Section 7

For any equipment, vehicle, or any other item that is approved in the budget as a replacement for existing items, the item being replaced will be relinquished to the Procurement Director for disposal or reassignment.

Section 8

The standard mileage rate reimbursed to County employees for use of their personal vehicles will be equal to the amount set, as the authorized rate at the applicable time, by the Internal Revenue Service.

Section 9

Oconee County will pay County employees a per diem for meals while traveling on County business, including travel related to training. No per diem will be paid for meals that are included in registration fees. The rates will be \$8 for breakfast, \$12 for lunch and \$15 for dinner. Per Diem for breakfast will be reimbursed if the employee is required to leave home before 7:30 a.m. Per Diem for dinner will be reimbursed if the employee returns home after 6 p.m. For non-overnight travel reimbursement for meals will be based on actual expenditures for meals, limited to the per diem amounts above. Receipts for meals will be required for reimbursements.

Section 10

The first \$1500 of Oconee County building permit fees and related and associated building code fees are, to the extent permitted by law, hereby waived and set at \$0 for any Oconee County non-profit or eleemosynary entity duly recognized as such by the State of South Carolina and granted tax exempt status by the Internal Revenue Service of the United States ("IRS"), to the extent the building project is for the general public good, and only for so long as such entity maintains such non-profit or eleemosynary status and tax exempt recognition by the IRS. All building permit fees and building code fees in excess of \$1500, per applying non-profit, eleemosynary entity per application, will be applied and collected as usual, per this budget, this proviso, and the attached and incorporated Oconee County Departmental Fees Schedule. Oconee County Council hereby determines and finds that this reduction in fees is appropriate and justified by the provision of public services which these non-profit, eleemosynary entities provide to Oconee County and the public of Oconee County – services of public use and public benefit which would otherwise have to be provided by some unit of local government.

Section 11

For all economic development projects in a joint county industrial or business park ("MCIP") in the unincorporated portion of the County, for which revenue is first received on or after July 1, 2020, excluding any MCIP agreements now in existence (or which have been previously approved by County ordinance) wherein a different allocation is in place, and subject to any superior agreements allocating portions of such revenue, all revenue or remaining revenue, as the case may be, received from such MCIP which is/was attributable to the levy of all general fund millages shall be

Ordinance 2020-01 Page 9 of 11

divided and distributed in the following percentages, in order to offset the costs of economic development which made the project(s) possible: (1) Oconee County General Fund – 33%; Oconee County Economic Development Capital Projects Fund – 34%; School District of Oconee County - 33%; (2) all other taxing entities levying millage at the site in question - 1% each; [1] (3) all other taxing entities in Oconee County - 0%. Revenue attributable to the levy of debt service millage or other non-general fund millage shall be distributed to the taxing entity levying such millage. For joint county industrial or business parks located within municipal limits, the intergovernmental agreement governing the creation of such MCIP shall govern distribution of revenues. Any unused revenues in such fund at the end of any fiscal year shall be carried over to the succeeding fiscal year.

Section 12

Pursuant to authority given to governing bodies of South Carolina counties by the South Carolina General Assembly in Section 12-43-360 of the South Carolina Code of Laws, 1976, as amended, the Oconee County Council hereby reduces the assessment ratio otherwise applicable in determining the assessed value of general aviation aircraft subject to property tax in Oconee County to a ratio of four percent (4%) of the fair market value of such general aviation aircraft. Such assessment ratio shall apply uniformly to all general aviation aircraft subject to *ad valorem* property taxation in Oconee County. This proviso first became effective in the 2011-2012 budget ordinance and is a part of the budget ordinance beginning July 1, 2020 and ending June 30, 2021.

Section 13

Oconee County seeks to increase and maintain its unassigned fund balance to and at an amount not less than twenty-five percent (25%) of its regular general fund operating expenditures. (See Oconee Code of Ordinances Section 2-476.) Oconee County's unassigned fund balance as of the last audited fiscal year (2019) was \$6,412,141. Oconee County's assigned fund balance as of the last audited fiscal year (2019) was as follows:

Assigned funds for the Solid Waste Reserve General Fund balance: \$912,806
Assigned funds for the Healthcare Reserve General Fund balance: \$2,000,000
Assigned funds for the OPEB Reserve General Fund Balance: \$1,207,715
Assigned funds for Old Courthouse Fund Balance: \$500,000
Assigned funds for Transportation Fund Balance: \$300,000

Section 14

County Council adopts the employee benefit plan and ratifies the designation of the County Administrator to act as the Plan Administrator and affirms all plan amendments prior to the date hereof, attached hereto as **ATTACHMENT C.**

Section 15

County Council adopts the retiree health benefit plan as modified and ratifies the designation of the County Administrator to act as the Plan Administrator and affirms all plan amendments prior to the date hereof, attached hereto as **ATTACHMENT D**.

Section 16

Oconee County receives federal, state, and local grants for specified purposes. Oconee County is hereby authorized, absent any other factor, to apply for, receive, and expend all such grants for which no local match is required or for which such funds are budgeted herein, in addition to all other authority elsewhere given, and in accordance with all other policies and directives of Oconee

Ordinance 2020-01 Page 10 of 11

-

^[1] If there are other taxing entities levying millage at the site in question, then the County and the SDOC percentages shall apply to the remainder.

County. These grants, including any local match, are deemed budgeted for the specified purposes upon acceptance of such grants. These grants are budgeted for on a project basis in accordance with the grantors' terms and conditions instead of an annual basis and as such, unexpended appropriations for uncompleted grant projects are carried forward as a part of the budget authorized by this Ordinance. The Oconee County Administrator, or his or her duly authorized representative, is hereby authorized to apply for all federal, state, and other grants for which no County matching funds are required, if all necessary operating funds for the County facility, institution, or programs in question have been made available by County Council through the County's operating and capital budgets or are available in applicable County enterprise fund balances, or for those grants for which County matching funds are required when all necessary County matching funds have been made available by County Council through the annual County operating and capital budgets or are available in applicable County enterprise fund balances, for County Council authorized programs, institutions, and facilities of the County, and to receive and expend such federal and state grant funds, for the purposes authorized in the respective grant applications.

Ordinance 2020-01 Page 11 of 11

Budget FY 2020-2021 General Fund Changes from Prior

FY Budget 2020 49,989,477	
Estimated FY Budget 2021 54,039,170	4,049,693
Capital Items Requests	
- Communications - Network Switches	20,000
 Information Technology - Firewall Replacement Cybersecurity 	50,000
Fire/Emergency Services - Fire Trucks -the remainder of \$500,000 will come from refinancing a GO Bond	800,000
- Solid Waste - Transfer Station Repairs	95,000
- Solid Waste - 5 compactors	130,000
- Solid Waste - 2 Retention Ponds - completed in house	250,000
Total Capital Items	1,345,000
New Lease Payment	
- FY 2020 Lease Purchase for Fire Trucks	466,577
Total Lease Purchase Payment	466,577
New Positions Requested	
- Sheriff - Deputy II	53,483
- Communications -	55,155
Dispatcher II	48,935
Dispatcher II	48,935
- Detention - Correctional Officer	49,345
- Roads - Equipment Operator II	48,935
- Information Technology - Deputy IT Director (6 Months Funding)	50,000
- Solid Waste - Equipment Operator III	48,935
Airport - Airport AttendantPRT - Park Ranger I	47,790 47,954
	
Total New Position Requests	444,312
Salary Increases of \$1,500 per employee - With positive evaluation submissions	958,000
Misc Amendments	
Sheriff - Removed "vacancy savings" for more accurate salary budget numbers	225,000
Detention Center -Removed "vacancy savings" for more accurate salary budget numbers	225,000
- Direct Aid - OMH Ambulance Service	150,000
- Solid Waste - Tipping Fee Increase	100,000
- COVID-19 / Disasters	139,293
- Misc Increases/(Decreases) throughout all departments	(3,489)
	835,804
Estimated Differences	4,049,693



Oconee County Administrator's Recommended Budget Fiscal Year 2020-2021

415 South Pine Street, Walhalla, South Carolina 29691

Oconee County Council Approved Budget 2020-2021 **Page** 3 **General Fund Summary** 4 **Revenues and Other Financing Sources Summary Expenditures and Other Financing Uses by Department Summary** 4-5 **General Fund Revenues** 6 **Property Taxes** Intergovernmental Revenue 7 License, Permits, and Fees Revenues 8 9 Fines and Forfeitures Revenues 10 Charges for Services Revenues Interest and Investment Income Revenues 11 Miscellaneous and Other Revenues 12 Other Financing Sources & Use of General Fund Balance 13 14-15 **Employee Count by Department Summary Department Expenditures** 16 Administrator (717) 17 Airport (720) 18 Animal Control (110) 19 Assessor (301) 20 Auditor (302) 21 Board of Assessment Appeals (303) 22 Building Codes (702) 23 Chau Ram Park (205) 24 Clerk of Court (501) 25 Communication (104) 26 Coroner (103) 27 County Attorney (741) 28 County Council (704) Delinquent Tax Collector (305) 29 Department of Social Services (402) 30 31 Detention Center (106) Economic Development (707) 32 Facilities Maintenance (714) 33-35 Finance Office (708) 36 37-38 Fire/Emergency Services (107) 39 Health Department (403) Health and Human Services (705) /Direct Aid 40 41 High Falls Park (203) Human Resources (710) 42 43 Information Technology (711) Legislative Delegation (706) 44 45-46 Library (206) 47 Magistrate (509) Non- Departmental (709) 48 Parks, Recreation, and Tourism (202) 49-50 Planning (712) 51 Probate Court (502) 52 53 Procurement (713) 54 Public Defender (510) 55 Register of Deeds (735) 56 Roads and Bridges (601) 57 Sheriff Office (101) 58 Soil and Water Conservation District (716) 59 Solicitor (504) Solid Waste (718) 60 South Cove Park (204) 61 62 Treasurer (306) 63 Vehicle Maintenance (721) 64 Veterans' Affairs (404)

Table of Contents

Voter Registration and Elections (715)

65

Table of Contents Oconee County Council Approved Budget 2020-2021 **Page** 66 Other Financing Uses 67-76 Fee Schedule **Emergency Services Protection Special Revenue Fund** 77 **Sheriff Victims' Services Special Revenue Fund (210)** 78 Solicitor Victims' Services Special Revenue Fund 79 911 Communications Special Revenue Fund 80 81 Tri-County Technical College Special Revenue Fund 82 Road Maintenance Fund (260) 83-84 **Economic Development Capital Projects Fund Bridges and Culverts Capital Projects Fund** 85 Capital Equipment and Vehicle Capital Projects Fund 86 **Rock Quarry Enterprise Fund** 87 Debt Service Fund (090) 88

Oconee County, South Carolina General Fund Summary 2020-2021 Budget

Revenues and Other Financing Sources							
Description	FY 2016 Actual	FY 2017 Actual	FY 2018 Actual	FY 2019 Actual	FY 2020 Budget	FY 2021 Admin Recommended	
Property Taxes	32,027,284	34,087,754	34,418,463	36,208,256	37,609,297	38,957,543	
Intergovernmental	3,311,227	3,535,612	3,558,346	4,234,575	3,936,332	3,890,222	
Licenses, Permits and Fees	3,558,213	3,780,072	4,686,238	4,525,197	4,121,400	5,367,300	
Fines and Forfeitures	247,256	268,458	233,507	228,269	201,600	210,740	
Charges for Services	1,567,267	1,907,559	2,051,204	2,193,335	2,058,616	2,085,926	
Interest and Investment Income	508,961	175,487	358,591	982,420	475,000	500,000	
Miscellaneous and Other	245,327	176,148	179,418	174,758	184,189	213,439	
Other Financing Sources	1,413,712	2,673,300	686,159	1,271,136	1,128,043	2,814,000	
Use of Fund Balance	-	-	-	-	275,000	-	
	42,879,247	46,604,390	46,171,926	49,817,946	49,989,477	54,039,170	

Expenditures and Other Financing Uses							
Description	FY 2016 Actual	FY 2017 Actual	FY 2018 Actual	FY 2019 Actual	FY 2020 Budget	FY 2021 Admin Recommended	
General Government	8,966,894	8,301,855	8,190,787	8,163,776	9,497,940	9,979,474	
Public Safety	16,988,565	18,922,176	18,652,461	21,478,762	20,521,523	22,875,004	
Transportation	3,377,709	3,419,519	3,626,822	4,270,933	4,100,041	4,263,288	
Public Works	3,779,399	4,202,382	4,281,306	4,197,052	4,177,264	4,967,211	
Culture and Recreation	2,886,655	2,886,341	2,852,359	3,015,616	3,501,256	3,589,207	
Judicial Services	2,660,400	2,682,591	2,663,616	2,719,371	3,096,500	3,160,178	
Health and Welfare	889,132	883,249	892,464	864,346	1,023,182	874,852	
Economic Development	567,742	570,129	1,108,986	620,571	729,741	617,849	
Non-Departmental	996,432	1,206,296	3,420,893	1,506,617	1,979,500	2,174,000	
Debt Service (Lease Payments)	854,152	1,911,135	899,966	947,494	947,530	1,414,107	
Other Financing Uses	83,000	145,000	3,133,078	199,216	415,000	124,000	
	42,050,080	45,130,673	49,722,739	47,983,754	49,989,477	54,039,170	
Net Change in Fund Balance	829,167	1,473,717	(3,550,812)	1,834,192	(0)	(0)	
Program Revenues Tax Revenue	5,344,582 32,027,284	5,838,859 34,087,754	6,669,249 34,418,463	6,861,854 36,208,256	6,171,379 37.609,297	7,473,129 38,957,543	
Misc Other Revenue				, ,	, .	, ,	
MISC Other Revenue	5,507,381	6,677,777	5,084,215	6,747,836	6,208,801	7,608,498	
Actual Value of a Mill	498,012	518,357	523,596	537,612	537,612	548,364	

	Revenues and	Other Finar	ncing Sourc	es		
	FY 2016 Actual	FY 2017 Actual	FY 2018 Actual	FY 2019 Actual	FY 2020 Budget	FY 2021 Admin Recommended
2020-2021 Budget	32,027,284	34,087,754	34,418,463	36,208,256	37,609,297	38,957,543
- Intergovernmental	3,311,227	3,535,612	3,558,346	4,234,575	3,936,332	3,890,22
Licenses, Permits and Fees	3,558,213	3,780,072	4,686,238	4,525,197	4,121,400	5,367,30
Fines and Forfeitures	247,256	268,458	233,507	228,269	201,600	210,74
Charges for Services	1,567,267	1,907,559	2,051,204	2,193,335	2,058,616	2,085,92
Interest and Investment Income	508,961	175,487	358,591	982,420	475,000	500,00
Miscellaneous and Other	245,327	176,148	179,418	174,758	184,189	213,43
Other Financing Sources	1,413,712	2,673,300	686,159	1,271,136	1,128,043	2,814,00
Use of Fund Balance	-	-	-	-	275,000	
Total Revenues & Other Fin. Sources	42,879,247	46,604,390	46,171,926	49,817,946	49,989,477	54,039,17
	Expenditures	and Other F	nancing Us	es		
Department by Francisco	FY 2016	FY 2017	FY 2018	FY 2019	FY 2020	FY 2021 Admin
Department by Function	Actual	Actual	Actual	Actual	Budget	Recommended
General Government						
Council's Project List	-	-	-	-	-	
Administrative Services (747)	4 000 004	704.440	745.000	- 045 445	705.054	075.54
Administrator (717)	1,236,994	704,119	715,280	345,445	705,051	675,54
Assessor (301)	1,110,983	1,037,329	920,646	954,778	1,040,306	1,091,29
Auditor (302)	457,944	436,747	403,495	454,221	554,485	562,43
Board of Assessment Appeals (303)	9,699	3,763	4,768	2,214	12,001	11,25
County Attorney (741)	415,062	348,400	396,406	330,867	369,283	382,37
County Council (704)	267,735	273,492	255,695	302,343	308,055	317,27
Delinquent Tax Collector (305)	396,875	433,745	411,447	373,471	445,660	445,25
Facilities Maintenance (714)	1,167,847	1,207,595	1,242,085	1,224,612	1,460,576	1,590,51
Finance Office (708)	544,515	558,627	554,566	652,751	670,929	645,15
Human Resources (710)	329,250	335,376	287,484	304,392	326,404	324,10
Information Technology (711)	732,903	691,633	767,811	884,292	895,927	1,082,92
Legislative Delegation (706)	88,708	89,419	86,695	89,148	93,885	95,83
Planning Commission (712)	-	-	-	101,158	275,472	330,44
Procurement (713)	162,112	163,323	158,463	151,349	153,472	198,94
Register of Deeds (735)	345,445	324,058	302,680	298,634	317,069	348,36
Soil and Water Conservation District (716)	77,241	70,393	71,887	73,031	80,171	83,56
Treasurer (306)	510,710	548,077	518,864	484,228	614,715	585,86
Vehicle Maintenance (721)	836,513	838,470	849,422	870,837	924,797	957,443
Voter Registration and Elections (715)	276,358	237,289	243,092	266,004	249,682	250,86
Total General Government	8,966,894	8,301,855	8,190,787	8,163,776	9,497,940	9,979,474
Dublic Cofety						
Public Safety	F40.050	F20 740	E45 704	640 000	640 407	007.00
Animal Control (110)	518,659	536,742	545,704	616,322	640,407	667,303
Building Codes (702)	833,219	859,955	695,138	810,206	664,419	639,59
Communications ((104)	1,508,595	1,550,413	1,548,970	1,610,388	1,581,694	1,726,08
Coroner (103)	216,235	218,739	188,221	224,111	258,302	282,67
Detention Center (106)	3,437,863	3,832,436	3,803,603	4,073,558	4,025,939	4,384,37
Fire/Emergency Services (107)	3,442,064	3,990,436	3,806,884	4,799,385	4,441,956	5,484,91
Sheriff (101)	7,031,930	7,933,456	8,063,941	9,344,792	8,908,806	9,690,0

Total Public Safety

Total Transportation

Transportation

Airport (720) Roads and Bridges (601) 881,700 2,537,819

3,419,519

968,098 2,658,724

3,626,822

16,988,565 18,922,176

779,637 2,598,072

3,377,709

18,652,461 21,478,762 20,521,523

1,280,572 2,990,361

4,270,933

1,263,211 2,836,830

4,100,041

22,875,004

1,305,382 2,957,906

4,263,288

E	xpenditures	and Other F	inancing Us	es		
Proceedings to English	FY 2016	FY 2017	FY 2018	FY 2019	FY 2020	FY 2021 Admin
Department by Function	Actual	Actual	Actual	Actual	Budget	Recommended
Public Works						
Solid Waste (718)	3,779,399	4,202,382	4,281,306	4,197,052	4,177,264	4,967,211
Total Public Works	3,779,399	4,202,382	4,281,306	4,197,052	4,177,264	4,967,211
Culture and Recreation						
Chau Ram Park (205)	249,979	242,785	239,196	283,189	360,875	395,565
High Falls Park (203)	345,831	335,746	356,140	370,784	441,620	445,942
Library (206)	1,349,825	1,397,038	1,287,870	1,371,889	1,426,820	1,470,906
Parks, Recreation and Tourism (202)	502,415	444,557	490,168	482,349	756,728	769,448
South Cove Park (204)	438,605	466,215	478,985	507,405	515,213	507,346
Total Culture and Recreation	2,886,655	2,886,341	2,852,359	3,015,616	3,501,256	3,589,207
hudiaial Camina						
Judicial Services	000 507	670.040	C44 700	042.004	700 202	705.000
Clerk of Court (501)	669,567	670,813	641,788	643,694	706,363	725,900
Magistrate (509)	708,357	718,679	774,108	802,731	849,591	860,602
Probate Court (502)	387,646	370,360	341,998	362,847	357,171	373,891
Public Defender (510)	200,000	200,000	200,000	200,000	240,000	240,000
Solicitor (504) Total Judicial Services	694,830 2,660,400	722,739 2,682,591	705,722 2,663,616	710,099 2,719,371	943,375 3,096,500	959,785
Total Judicial Selvices	2,000,400	2,002,591	2,003,010	2,719,371	3,090,500	3,160,178
Health and Welfare						
Health and Human Services Direct Aid (705)	630,646	630,452	628,645	630,041	762,900	632,000
Department of Social Services (402)	18,595	19,093	22,108	19,867	21,200	12,750
Health Department (403)	42,617	31,773	35,581	28,815	41,634	20,450
Veterans' Affairs (404)	197,274	201,931	206,130	185,623	197,448	209,652
Total Health and Welfare	889,132	883,249	892,464	864,346	1,023,182	874,852
Economic Development (707)	567,742	570,129	1,108,986	620,571	729,741	617,849
	301,142	370,123	1,100,300	020,011	123,141	011,040
Non-Departmental (709)	996,432	1,206,296	3,420,893	1,506,617	1,979,500	2,174,000
Debt Service Lease Payments	854,152	1,911,135	899,966	947,494	947,530	1,414,107
Other Financing Uses	83,000	145,000	3,133,078	199,216	415,000	124,000
Reduction in Staff	-	-	-	-	-	
Total Expenditures and Other Financing Uses	42,050,080	45,130,673	49,722,739	47,983,754	49,989,477	54,039,170
Net Change in Fund Balance Increase						
(Decrease)	829,167	1,473,717	(3,550,812)	1,834,192	(0)	(0)

Oconee County, South Carolina Property Taxes 2020-2021 Budget

Description	FY 2016 Actual	FY 2017 Actual	FY 2018 Actual	FY 2019 Actual	FY 2020 Budget	FY 2021 Admin Recommended
Real Estate	25,878,335	27,564,194	27,803,520	29,147,069	31,271,227	32,000,000
BMW	6,108	5,391	8,423	7,992	3,316	7,500
Vehicle	2,104,618	2,201,938	2,215,954	2,259,762	2,250,000	2,400,000
Homestead Exemption	1,016,308	1,082,367	1,069,902	1,117,283	1,000,000	1,300,000
Fee-In-Lieu	1,587,064	1,747,743	1,877,527	1,836,115	1,750,000	1,800,000
Merchants Inventory	56,283	75,043	75,043	75,043	64,001	75,043
Motor Carrier	164,822	191,946	175,674	343,467	170,753	175,000
Manufacturer's Exemption	284,714	316,238	321,330	331,320	300,000	330,000
Manufacturer PVE	-	-	-	16,942	-	-
County Penalty	158,034	157,877	151,588	153,453	150,000	150,000
Delinquent	770,998	745,017	719,502	919,810	650,000	720,000
Total Property Taxes	32,027,284	34,087,754	34,418,463	36,208,256	37,609,297	38,957,543

Oconee County, South Carolina Intergovernmental 2020-2021 Budget

	FY 2016	FY 2017	FY 2018	FY 2019	FY 2020	FY 2021 Admin
Description	Actual	Actual	Actual	Actual	Budget	Recommended
Appalachian Council of	Actual	Actual	Actual	Actual	Duuget	Recommended
Governments (ACOG) Annual						
Reimbursement	2,924	2,924	1,927	_	2,924	_
iveningai sement	2,324	2,324	1,321	_	2,324	_
ATAX Grant-Chau Ram Ped Bridge	16,500	-	-	-	-	-
Impact Fee For Tires	31,356	32,321	35,624	48,033	31,000	40,000
1/2 Pollution Control Fine	11,351	8,028	800	-	500	-
State Aid to Subdivisions	2,753,991	2,881,356	2,831,768	2,859,287	3,013,261	2,750,000
Flood Control	21,323	-	79,166	55,506	31,000	31,000
TNC Act Local Assessment Fees	242	854	3,966	1,960	-	-
Sheriff Supplement	1,575	1,575	1,575	1,575	1,576	1,576
Coroner Supplement	1,575	1,575	1,575	1,575	1,576	1,576
Registration Board	6,944	6,597	7,223	6,542	6,944	6,944
Register of Deeds Supplement	1,575	1,575	1,575	1,575	1,576	1,576
Clerk of Court Supplement	1,575	1,575	1,575	1,575	1,576	1,576
Probate Judge Supplement	1,575	1,181	1,575	1,575	1,576	1,576
SCABL On Premise License	12,000	12,000	-	23,950	7,500	20,000
Veterans' Affairs State Aid	5,202	5,371	5,371	5,371	5,300	5,300
Resource Officer Reimbursement	234,752	263,464	403,928	541,374	562,000	625,000
Circuit Solicitors Extra State Funding	_	_	_	_	183,523	183,523
SC Disaster Reimb - Hurricane	_	_	_	81,961	100,020	100,020
SC DOC Echo Hills RIF Grant	_	2,198		- 01,001	_	
SCDOC C-14-2286 US Engine		2,100		_	_	
Grant	_	_	_	60,000		_
BWC Reimb Rev for Prior	-	35,144	-	-	-	-
SC State Election Reimb Revenue	38,156	73,774	51,042	32,512	15,000	25,000
Fema Disaster Hurricane	-	-	-	267,905		-
Department of Social Services	94,695	111,101	21,382	56,458	-	35,000
Sheriff Title IVD Service of						
Process	9,356	8,366	13,695	7,854	9,500	9,500
Federal Owned Land PILT	64,560	84,239	94,580	114,835	60,000	75,000
SDOC Reimb Fire Instructor	-	-	-	63,152	-	76,075
Tax Forms	-	394	-	-	-	-
Total Intergovernmental	3,311,227	3,535,612	3,558,346	4,234,575	3,936,332	3,890,222

Oconee County, South Carolina License, Permits, & Fees 2020-2021 Budget

		EV 0040	EV 0047	EV 0040	EV 0040	EV 0000	EV 0004 A L :
	Description	FY 2016	FY 2017	FY 2018	FY 2019	FY 2020	FY 2021 Admin
040 000 00005 40005	Description Tay Sale Face	Actual	Actual	Actual 245,998	Actual	Budget	Recommended
010-080-00805-10285 010-080-00805-10302	Tax Sale Fees Temporary Tag Collection	234,791 5,100	233,561 4,865	4,820	236,564 2,280	235,000	235,000
010-080-00805-10310	Vehicle Decal Fees	64,138	65,435	66,533	66,846	65,000	70,000
010-080-00805-10311	Noise Ord Permit Fee	04,130	05,435	200	150	65,000	100
010-080-00805-10311	Franchise Fee Cable TV	121,956	190,340	283,479	222,052	250,000	230,000
010-080-00805-10370	Communication Tower Fees	31,000	41,000	32,000	15,000	30,000	30,000
010-080-00805-10370	Sheriff Civil Fees	7,340	6,000	6,140	5,560	5,000	6,000
010-080-00805-10504	Worthless Checks	17,989	6,191	5,371	2,385	6,000	3,000
010-080-00003-10304	Encroachment Fees - Roads and	17,303	0,191	3,371	2,303	0,000	3,000
010-080-00805-10601	Bridges	13,264	14,328	16,549	12,896	15,000	15,000
010-080-00805-10915	Airport Special Events	-	10,125	8,520	2,825	11,000	10,000
010-080-00805-10916	Airport Shuttle - SR Solutions	-	-	6,159	3,490	3,500	3,500
010-080-00805-11000	Library Fines and Fees	39,024	40,375	32,629	29,214	35,000	25,000
010-080-00805-11100	Dog Adoption Fees	42,276	27,532	33,210	45,582	35,000	40,000
010-080-00805-11101	Cat Adoption Fees	31,888	37,070	26,745	21,050	26,000	22,000
010-080-00805-11103	Animal Boarding Fees	3,620	2,805	1,073	875	1,500	1,500
010-080-00805-11108	Animal Control Pet ID Microchips	-	_,550		-	-,550	13,000
010-080-00805-11702	Mobile Home Moving Permit Fees	2,116	80	_	_	_	0,000
010-080-00805-11703	Map Copies Assessor	1,276	3,385	3,001	2,228	2,000	1,500
010-080-00805-11711	GIS Map Copies	-,=		-,	_,	_,	- 1,000
010-080-00805-11900	Clerk of Court	287,492	247,113	266,372	219,833	250,000	250,000
010-080-00805-11902	3% State Document Fee	31,571	38,810	41,865	44,078	42,000	42,000
010-080-00805-12032	Vehicle Maintenance Labor				,	,	,
	Reimbursement	2,039	1,537	1,127	933	1,650	1,000
010-080-00805-12300	Probate Judge	-	-	-	-	-	-
010-080-00805-12301	Probate Judge Estates	105,978	121,789	175,838	141,643	135,000	150,000
010-080-00805-12302	Probate Judge Advertising	7,741	6,802	6,995	19,630	6,500	54,000
010-080-00805-12303	Probate Judge Guardians	-	-	-	-	-	-
010-080-00805-12304	Probate Judge Marriage Licenses	9,525	8,312	8,829	7,652	8,500	10,000
010-080-00805-12305	Probate Judge Returns	358	450	340	300	100	300
010-080-00805-12307	Probate Judge Marriage Certificates	5,780	6,071	5,459	5,385	5,500	5,500
010-080-00805-12308	Probate Judge Marriage Ceremony	4,230	2,865	4,445	5,717	4,000	5,000
010-080-00805-12309	Probate Judge Orders	-	51	-	-	-	-
010-080-00805-12501	Tax Collector Fees	52,003	50,607	48,604	50,200	30,000	50,000
010-080-00805-13700	Building Codes	592,429	672,374	984,976	862,741	850,000	1,250,000
010-080-00805-13701	Building Codes Mobile Home Fees	17,842	18,680	17,790	20,000	17,000	22,000
010-080-00805-13705	Building Codes Plan Review Fees	71,852	58,755	181,307	130,286	150,000	150,000
010-080-00805-13706	Subdivision Plan Review Fees	1,075	1,825	2,250	2,300	1,750	2,300
	Code Book Revenues- Comm						
010-080-00805-13708	Develop	244	226	-	-	-	-
010-080-00805-13724	Land Use Appeals - Planning	800	1,200	900	900	400	900
010-080-00805-13753	Zoning Permit Fees	18,150	21,050	21,650	21,069	20,000	20,000
010-080-00805-14100	Register of Deeds	632,045	746,876	785,056	820,785	785,000	1,142,000
010-080-00805-14904	Solid Waste Impact Fee for Tires	2,619	2,427	3,949	5,932	4,000	4,000
010-080-00805-15406	Credit Application Fees	-	-	-	2,207		1,200
010-080-00805-16000	Road Inspection Fee	14,198	-	-	648	-	-
010-080-00805-16002	Magistrate Court Fees	3,256	791	827	1,019	500	1,000
010-080-00805-16003	Magistrate Civil Paper Fees	72,956	82,421	91,573	100,585	76,000	90,000
010-080-00805-16030	Magistrate Collection Cost	4,001	3,933	2,411	2,439	2,500	2,500
010-080-00805-60105	Sign Fees - Roads and Bridges	5,734	10,966	9,841	4,083	8,500	5,000
010-080-00805-60735	One Stop Recording Fees	2,510	4,970	3,080	2,930	2,500	3,000
010-080-49807-14900	Solid Waste Tipping Fees	996,007	986,079	1,248,327	1,382,905	1,000,000	1,400,000
Total	Total License, Permits, and Fees	3,558,213	3,780,072	4,686,238	4,525,197	4,121,400	5,367,300
	Difference Between Years		221,859	906,166	(161,041)	(403,797)	1,245,900

Oconee County, South Carolina Fines & Forfeitures 2020-2021 Budget

	Description	FY 2016 Actual	FY 2017 Actual	FY 2018 Actual	FY 2019 Actual	FY 2020 Budget	FY 2021 Admin Recommended
010-080-00805-16001	Magistrate Fines	244,571	265,613	231,978	226,586	200,000	208,000
010-080-00805-16004	25% Boating Fines Retained	1,086	1,046	960	647	1,100	740
010-080-00805-16005	Litter Fines (10% OCSD)	-	-	6	_	-	-
010-080-00805-16006	Solicitor's Traffic Education	-	13	-	140	-	-
010-080-00805-16016	Litter Fines (90% GF)	1,599	1,787	563	896	500	2,000
Total	Total Fines and Forfeitures	247,256	268,458	233,507	228,269	201,600	210,740

Oconee County, South Carolina Charges for Services 2020-2021 Budget

		2020-2021 B	uugei			
	FY 2016	FY 2017	FY 2018	FY 2019	FY 2020	FY 2021 Admin
Description	Actual	Actual	Actual	Actual	Budget	Recommended
High Falls Park	134,584	158,930	161,961	159,938	150,000	140,000
South Cove Park	205,907	266,924	316,149	344,267	300,000	275,000
Chau Ram Park	39,553	49,359	44,851	39,230	45,000	35,000
County Map Sales	-	-	-	-	-	-
PRT Season Pass/Treasurer	3,010	2,890	1,470	1,055	1,200	1,000
Sheriff-Voluntary Extra Duty Pay	81,470	82,981	112,011	125,106	100,000	150,000
Airport - Hangar Rent	115,040	125,365	128,493	130,259	130,620	130,300
Airport Comm./Mechanic	6,300	6,300	6,300	6,300	6,300	6,300
Tie Down	4,452	4,133	4,430	3,605	4,920	4,000
Airport Miscellaneous	1,292	1,591	769	3,728	750	4,000
Bare Land Lease	-	2,627	2,627	2,626	2,626	2,626
Airport - Call Out Fees	5,125	7,400	5,040	8,980	7,000	10,000
Airport - Long-Term Parking Fees	1,705	1,901	1,120	970	1,000	2,000
Airport - Ramp Fee	9,200	15,018	17,280	19,673	17,000	20,000
Airport - Aviation Fuel	203,912	209,578	209,948	230,739	220,000	225,000
Airport - Jet Fuel	459,091	590,371	668,372	901,049	725,000	875,000
Fairplay Recreation Area Revenue	5,756	2,953	4,213	5,138	3,600	5,500
Lawrence Bridge Rec Area Revenue	5,999	3,310	3,864	5,018	3,500	4,400
Mullins Ford Rec Area Revenue	339	83	411	603	500	400
Choestoea Landing Revenue	1,684	358	2,200	1,569	1,600	1,600
Port Bass Landing Revenue	368	172	87	39	-	-
Seneca Creek Landing Revenue	2,650	2,080	2,471	2,826	2,000	3,000
South Union Landing Revenue	1,726	535	893	859	1,000	800
Solid Waste - Recyclables	229,673	337,850	311,523	171,667	300,000	170,000
Solid Waste - Mulch Sales	48,431	34,850	44,723	28,091	35,000	20,000
Diff from Audit	1,000	-	-	-,	-	-
Total Charges for Services	1,567,267	1,907,559	2,051,204	2,193,335	2,058,616	2,085,926

Oconee County, South Carolina Interest and Investment Income 2020-2021 Budget

	FY 2016	FY 2017	FY 2018	FY 2019	FY 2020	FY 2021 Admin
Description	Actual	Actual	Actual	Actual	Budget	Recommended
Interest - Administrative Investment						
Accounts	508,961	175,487	358,591	982,420	475,000	500,000
Total Interest and Investment Income	508,961	175,487	358,591	982,420	475,000	500,000

Oconee County, South Carolina Miscellaneous and Other 2020-2021 Budget

		FY 2016	FY 2017	FY 2018	FY 2019	FY 2020	FY 2021 Admin
	Description	Actual	Actual	Actual	Actual	Budget	Recommended
010-080-00805-10320	Rent - USDA Building	7,350	8,450	7,150	7,800	7,800	7,800
010-080-00805-10321	Rent - Bantam Chef	3,000	3,000	3,000	3,000	3,000	3,000
010-080-00805-10340	Miscellaneous Income	103,016	96,955	85,538	44,926	90,000	80,000
	Land Sales - Forfeited Land						
010-080-00805-10385	Commission (FLC)	9,847	17,440	80,015	15,595	10,000	20,000
010-080-00805-10386	Auditor FLC Processing Fees	1,160	260	746	680	250	500
010-080-00805-10387	Auditor FLC Delinquent Tax Fee	11,200	2,320	6,830	8,220	3,000	5,000
010-080-00805-10401	Miscellaneous - Sheriff	2,425	3,245	4,119	40,262	30,000	40,000
010-080-00805-11106	Animal Control Miscellaneous Revenue	11,790	11,470	9,297	18,556	-	18,000
010-080-00805-11700	Assessor's Office	2,050	200	-	-	-	-
010-080-00805-12306	Miscellaneous - Probate Judge	36,302	19,418	16,659	20,553	17,000	17,000
010-080-00805-13710	Miscellaneous - Building Codes	93	11	100	-	-	-
010-080-00805-16020	Master in Equity	14,285	11,520	10,915	11,640	12,000	11,000
010-080-00805-20800	Soil and Water	6,139	6,139	6,139	6,139	6,139	6,139
010-080-00805-60003	Storm Water Assistance Fund	5,663	4,664	6,495	4,701	5,000	5,000
	Miscellaneous Coroner	180	-	-	-	-	-
	Gain/Loss on Sales of Forfeited Land	6,585	(9,166)	(57,585)	(9,411)	-	-
	Misc Ammo Exchange Refund	24,242	222	-	-	-	-
	Restitution	-	-	-	2,097	-	-
Total	Total Miscellaneous and Other	245,327	176,148	179,418	174,758	184,189	213,439

Oconee County, South Carolina Other Financing Sources and Use of General Fund Balance 2020-2021 Budget

	Other	Financing S	ources			
	FY 2016	FY 2017	FY 2018	FY 2019	FY 2020	FY 2021 Admin
Description	Actual	Actual	Actual	Actual	Budget	Recommended
Transfer From Capital Projects (012)	_	-	-	185,681		-
Transfer From Rock Quarry	502,000	500,000	500,000	500,000	750,000	1,000,000
Transfer From State Accommodations						
Tax (Fund 230)	32,120	34,741	33,753	72,522	34,000	34,000
Transfer From Debt Service to						
Replenish FB	-	1,456,000	-	-	-	-
Transfer From Local Accommodations						
Tax (Mountain Lakes CVB LAT Salaries)						
(Fund 235)	-	-	-	213,488	174,343	200,000
Transfer From Local Accommodations						
Tax (Maint for ADA Upgrades High Falls						
Par, Fund 235) FY2020 Chau Ram	-	-	-	-	79,700	-
Transfer From Economic Development						
(Fund 315)	-	540,000	-	-	-	-
Sale of Capital Assets	60,900	31,465	-	67,030	-	1,500,000
Insurance Recovery & Health Plan	74,954	77,009	89,514	231,670	75,000	75,000
OFS Insurance Proceeds Prepaid Legal	43,738	34,085	62,892	745	15,000	5,000
Transfer from TCTC (Fund 250)	700,000	-	-	-	-	-
	1,413,712	2,673,300	686,159	1,271,136	1,128,043	2,814,000
Use of		ınd Balance				
	FY 2015	FY 2016	FY 2017	FY 2018	FY 2019	FY 2020 Admin
Description	Actual	Actual	Actual	Actual	Rudget	Pacammandad

	1,415,712	2,673,300	000,109	1,2/1,130	1,128,043	2,814,000
Use o	of General Fu	ınd Balance				
	FY 2015	FY 2016	FY 2017	FY 2018	FY 2019	FY 2020 Admin
Description	Actual	Actual	Actual	Actual	Budget	Recommended
Use of Prior Years Fund Balance	-	-	-	-	275,000	-
Total Other Financing Sources	-	-	-	-	275,000	-
Total of OFS	1,413,712	2,673,300	686,159	1,271,136	1,403,043	2,814,000

eneral Fund (010)		FY 2017		FY 2019		
Administrator (717)	3	5	3	2	3	3
Airport (720)	4	4	5	5	6	7
Animal Control (110)	6	6	6	7	7	7
Assessor (301)	17	16	16	16	16	16
Auditor (302)	7	7	6	7	7	7
Board of Assessment Appeals (303)	-	-	-	-	-	-
Building Codes (702)	11	11	10	10	7	7
Chau Ram Park (205)	3	3	3	4	4	5
Clerk of Court (501)	10	10	10	10	10	10
Communications (104)	21	21	21	21	21	23
Coroner (103)	1	1	2	2	2	2
County Attorney (741)	2	2	2	2	2	2
County Council (704)	1	1	1	1	1	1
Delinquent Tax Collector (305)	3	3	3	3	3	3
Department of Social Services (402)	-	-	-	-	-	_
Detention Center (106)	48	48	47	47	47	48
Economic Development (707)	4	4	4	5	5	4
Facilities Maintenance (714)	12	12	13	14	15	15
Finance Office (708)	7	6	6	7	6	6
Fire - Emergency Services (107)	21	26	26	36	36	36
						- 00
Health and Human Services Direct Aid (705)	-	-	-	-	-	-
Health Department (403)	-	-	-	-	-	-
High Falls Park (203)	4	4	4	4	5	5
Human Resources (710)	4	3	3	3	3	3
nformation Technology (711)	5	5	6	6	5	6
Legislative Delegation (706)	1	1	1	1	1	1
Library (206)	18	19	19	19	19	19
Magistrate (509)	9	9	9	9	9	9
Non-Departmental (709)	-	-	-	-	-	-
Parks, Recreation and Tourism (202)	5	5	5	5	5	5
Planning	-	-	-	3	4	4
Probate Court (502)	6	5	5	5	5	5
Procurement (713)	2	2	2	2	2	2
Public Defender (510)	-	-	-	-	-	-
Register of Deeds (735)	4	4	4	4	4	4
Roads and Bridges (601)	37	35	36	36	36	37
Sheriff (101)	92	95	96	109	112	113
Soil and Water Conservation District (716)	1	1	1	1	1	1
Solicitor (504)	12	12	12	12	12	12
Solid Waste (718)	36	36	35	35	36	37
South Cove Park (204)	5	5	5	5	5	5
Freasurer (306)	6	5	6	6	6	6
/ehicle Maintenance (721)	14	14	14	14	14	14
/eterans' Affairs (404)	3	3	3	3	3	3
/oter Registration and Elections (715)	2	2	2	2	2	2

Summary						
Other Funds	FY 2016	FY 2017	FY 2018	FY 2019	FY 2020	FY 2021
Sheriff - Child Elder - Grant Fund 013	1	1	1	1	0	0
Sheriff - JAG Officer - Grant Fund 013	1	1	1	1	0	0
Sheriff - Traffice Grant Fund 13	-	-	-	-	1	1
Sheriff - Victims Services Fund 210	2	2	2	2	2	2
Solicitor - Victims Services Fund 215	1	1	1	1	1	1
Clerk of Court - Federal DSS Child Support Fund 265	2	2	2	2	2	2
FOCUS Fund	3	2	0	-	-	-
Rock Quarry Fund 017	17	19	19	19	18	19
Total Other Funds Employee Count	27	28	26	26	24	25
Total Full Time Employees (All Funds)	474	479	478	509	511	520
Part Time Positions Through Payroll	EV 0040					
<u> </u>	FY 2016	FY 2017	FY 2018	FY 2019	FY 2020	FY 2021
Sheriff (101)	FY 2016 4	FY 2017 4	FY 2018 9	FY 2019 9	FY 2020 9	FY 2021 9
Sheriff (101) Communications (104)			9 1			
Sheriff (101) Communications (104) Fire/Emergency Services (107)			9			
Sheriff (101) Communications (104) Fire/Emergency Services (107) Library (206)	4 1		9 1	9 1	9 1	
Sheriff (101) Communications (104) Fire/Emergency Services (107) Library (206) Auditor (302) Not Budgeted	4 1 1	4 1 1	9 1 7	9 1 5	9 1 7	9 1 7
Sheriff (101) Communications (104) Fire/Emergency Services (107) Library (206)	4 1 1	4 1 1	9 1 7	9 1 5	9 1 7	9 1 7
Sheriff (101) Communications (104) Fire/Emergency Services (107) Library (206) Auditor (302) Not Budgeted	4 1 1 4	4 1 1 4	9 1 7 3 1	9 1 5 3	9 1 7	9 1 7
Sheriff (101) Communications (104) Fire/Emergency Services (107) Library (206) Auditor (302) Not Budgeted Board of Assessment Appeals (303)	4 1 1 4 -	4 1 1 4	9 1 7 3 1	9 1 5 3	9 1 7	9 1 7
Sheriff (101) Communications (104) Fire/Emergency Services (107) Library (206) Auditor (302) Not Budgeted Board of Assessment Appeals (303) Clerk of Court (501)	4 1 1 4 -	4 1 1 4 - 1	9 1 7 3 1	9 1 5 3 1 1	9 1 7 2 - 1	9 1 7 2 - 1
Sheriff (101) Communications (104) Fire/Emergency Services (107) Library (206) Auditor (302) Not Budgeted Board of Assessment Appeals (303) Clerk of Court (501) Magistrate (509)	4 1 1 4 - 1 1	4 1 1 4 - 1 -	9 1 7 3 1 1 -	9 1 5 3 1 1 -	9 1 7 2 - 1	9 1 7 2 - 1

Oconee County, South Carolina Administrator (717) 2020-2021 Budget

Description	FY 2016	FY 2017 Actual	FY 2018	FY 2019	FY 2020	FY 2021 Admin Recommended
Description Salary and Wages	Actual 240,764	377,110	Actual 289,040	Actual 100,211	Budget 177,204	209,611
Pay Increase including fringe	240,704	377,110	209,040	100,211	177,204	
	- 040	-	- 4 400	700	-	3,733
Overtime	213	655	1,188	768	40.070	1,000
Social Security	15,580	26,250	19,365	7,253	19,370	16,107
Retirement	26,396	52,016	49,718	14,128	39,399	34,867
Workers Compensation	1,783	6,485	7,143	1,775	4,384	2,960
Health Insurance	30,459	44,836	23,749	16,495	18,278	27,417
Dental Insurance	1,353	1,939	1,515	667	1,100	1,650
Vision Insurance	220	316	247	109	200	300
Vehicle Allowance	785	10,200	9,023	-		
Salary and Wage Totals	317,553	519,806	400,988	141,405	259,935	297,645
New Positions	-		_	_	_	_
New Position Total	-	-	-	-	-	
Travel	72	197	383	81	-	-
Maintenance on Equipment	-	-	-	-	-	-
Professional	99,838	53,606	101,901	43,669	106,500	100,000
Professional-Staffing Study	, -	, -		,		,
Implementation	_	_	_		_	_
Copier Click Charges	1.482	2,284	2,599	1,696	2,500	2,500
Advertising	75,072	75,620	179,243	128,629	_,,,,,	_,,,,,
Dues: Organizations	3,125	2,280	6,250	7,285	7,000	6,000
Staff Development	2,084	3,511	2,489	1,366	2,500	15,000
Maint Building and Grounds	2,001	31,701	1,780	- 1,000	2,000	- 10,000
Small Equipment	4,967	1,100	1,290	2,109	1,000	2,500
Operational	9,419	8,630	14,242	1,719	10,000	5,000
Food	1,595	1,429	3,577	8,121	5,000	5,000
IT Replacement Eq/Software	2,931	2,546	3,311	0,121	3,000	3,000
Periodicals	109	109	_	_	110	110
Vehicle, Capital Expend	109	-	_	6,000	110	110
venicie, Capitai Experiu	-	-	-	0,000		-
Buildings Cap Expend - Admin Renov	4,102	-	-	_	-	-
Land, Capital Expenditure	681,587	-	-	-	-	-
Gravel Usage	28,692	-	-	2,108	-	-
Contingency	761	-	-	-	308,006	100,000
Contingency - COVID-19/Disaster						139,293
Vehicle Maintenance - Administrator	1,474	593	216	752	1,000	1,000
Gasoline - Administrator	2,131	709	322	505	1,500	1,500
Expenditure Total	919,441	184,313	314,292	204,040	445,116	377,903
Department Total	,		715,280		705,051	
Cost to Serve Analysis	FY 2016	FY 2017	FY 2018	FY 2019	FY 2020	FY 2021
Percentage of Budget	2.94%	1.56%	1.44%	0.72%	1.41%	1.25%
Departmental Total Cost	521,852	704,119	715,280	343,337	397,045	575,548
Departmental Direct Revenue	-	-	-	-	-	-
Other Revenue	162,012	104,185	73,138	48,579	87,569	95,114
Cost in Tax Dollars	359,840	599,934	642,141	294,758	309,476	480,434
		1.16				
Estimated Millage	0.72	1.16	1.23	0.55	0.58	0.88
Total Full Time Francisco				0		•
Total Full Time Employees	3	4	3	2	2	3
Cost Per Employee	105,851	129,952	133,663	70,702	129,968	99,215

Oconee County, South Carolina Airport (720) 2020-2021 Budget

	2020-2021 Budget										
Description	FY 2016 Actual	FY 2017 Actual	FY 2018 Actual	FY 2019 Actual	FY 2020 Budget	FY 2021 Admin Recommended					
Salary and Wages	190,016	198,935	212,638	228,487	217,635	270,114					
Pay Increase including fringe	-	-	-	-		11,379					
Overtime	6,070	4,434	6,546	9,929	5,500	7,500					
Social Security	14,233	14,747	15,992	17,494	17,070	21,237					
Retirement	21,528	22,643	28,549	34,065	34,720	45,973					
Workers Compensation	2,578	3,146	7,091	6,857	4,537	6,160					
Health Insurance	41,938	45,522	30,813	43,244	45,695	54,834					
Dental Insurance	1,939	2,101	2,485	2,222	2,750	3,300					
Vision Insurance	316	342	405	362	500	600					
Salary and Wage Totals	278,618	291,869	304,518	342,660	328,407	421,097					
New Positions											
Grounds Keeper P/T to F/T	-	-		-	41,504	48.935					
New Position Total	-	-	-	-	41,504	48,935					
Equipment Maintenance	3,589	2,239	3,308	2,578	6,000	3,500					
Professional	24,257	28,793	53,260	102,762	80,000	75,000					
Equipment Rental	4,630	2,521	2,569	4,666	24,000	24,000					
Telecommunications				480		-					
Airport Shuttle Service - Sr. Solut	_	_	420	760	_	_					
Copier Click Charges	325	377	368	437	600	500					
Dues: Organizations	-	250	250	250	450	450					
School/Seminar/Training/MTG	919	503	672	969	2,200	2,000					
Commission Honoraria	700	700	700	700	700	700					
Building/Grounds Maintenance	21,589	30,576	36,563	47,413	25,000	30,000					
Electricity	18,667	19.311	20,230	19,377	23.000	21,000					
Water/Sewer/Garbage	844	907	923	1,006	1,000	1,000					
Safety Equipment	250	431	463	538	2,000	1,500					
Small Equipment	1,958	2,034	3,814	4,892	3,500	3,000					
Operational	4,095	4,103	4,849	5,107	6,800	6,500					
Postage	96	56	38	148	250	200					
Food	606	900	608	862	1,200	1,000					
IT Replacement Eq/Software	2,114	732	-	730	1,200	1,000					
Uniforms/Clothing	1,149	1,730	1,016	1,122	2,000	2,000					
Airport Resale Items	627	1,232	426	1,370	1,500	1,500					
Aviation Gas	163,538	165,550	166,178	178,813	200,000	175,000					
Jet Fuel	211,915	274,420	337,020	484,244	475,000	450,000					
Equipment, Capital Expenditures	9,630	19,398	337,020	36,783	-110,000	400,000					
Buildings, Capital Expenditures	9,030	19,590		50,765							
Credit Cards Processing Fees	21,039	23,013	22,066	26,655	24,000	20,000					
Vehicle Maintenance	4,722	6,295	5,426	11,331	9,000	11,000					
Gasoline	3,183	3,133	1,452	2,720	3,500	3,000					
Diesel	577	629	961	1,199	1,600	2,500					
Miscellaneous Grant Match	-	-	-	1,100	- 1,000	2,300					
Expenditure Total	501,019	589,831	663,581	937,912	893,300	835,350					
Department Total	779,637	881,700	968,098	1,280,572	1,263,211	1,305,382					
Cost to Serve Analysis	FY 2016	FY 2017	FY 2018	FY 2019	FY 2020	FY 2021					
Percentage of Budget	1.82%	1.89%	2.10%	2.57%	2.53%	2.42%					
Departmental Total Cost	779,637	881,700	968,098	1,280,572	1,263,211	1,305,382					
Departmental Direct Revenue Other Revenue	806,117	964,284	1,050,538	1,311,419	1,118,716	1,282,726					
Other Revenue	100,136	126,336	106,602	173,453	156,894	183,793					
Cost in Tax Dollars	(126 616)	(208,919)	(180 041)	(204,300)	(12 300)	(161,137					
Estimated Millage	(126,616) -0.25	-0.42	(189,041) -0.38	-0.41	(12,399) -0.02	-0.32					
Estilliated Williage	-0.23	-0.42	-0.36	-0.41	-0.02	-0.32					
Total Full Time Employees	4	4	5	5	6	7					
Cost Per Employee	69,655	72,967	60,904	68,532	54,735	60,157					
Difference in Direct Revenue and Department Cost	26,480	82,584	82,439	30,847	(144,495)	(22,656					

Oconee County, South Carolina Animal Control (110) 2020-2021 Budget

			J			
	EV 0040	EV 0047	EV 0040	EV 2040	EV 0000	EV 0004 Admin
— 1.0	FY 2016	FY 2017	FY 2018	FY 2019	FY 2020	FY 2021 Admin
Description	Actual	Actual	Actual	Actual	Budget	Recommended
Salary and Wages	174,605	188,168	189,982	226,743	236,296	237,946
Davido ana ana in alcodin ni fuin na						40.00
Pay Increase including fringe	-	-				13,395
Overtime	10,411	13,733	22,307	22,047	17,500	17,500
Social Security	13,357	14,484	15,704	18,395	19,415	19,542
Retirement	22,561	25,859	31,949	39,426	42,373	45,053
Workers Compensation	2,639	2,967	7,290	7,698	5,600	5,644
Health Insurance	61,874	63,710	50,584	62,799	63,973	63,973
Dental	2,969	2,868	-	2,101	3,850	3,850
Vision	484	467	-	342	700	700
Salary and Wage Totals	288,900	312,257	317,816	379,551	389,707	407,603
New Positions Includes Salary						
and Fringe	-	-		-	-	-
New Position Total	-	-	-	-	-	-
	<u>.</u>					
Maintenance on Equipment	40	-	-	-	-	-
Professional - Spay/Neuter	_					
Program	80,009	80,925	79,876	87,337	80,000	80,000
Copier Click Charges	1,824	1,571	1,543	1,986	1,500	1,500
Medical	72,077	66,735	68,506	76,668	72,000	75,000
Staff Development	784	4,443	1,190	1,001	3,500	3,000
_ ,,,,	0.044	0.007	0.440	4 404	0.000	0.000
Building/Grounds Maintenance	8,014	2,967	3,146	4,191	9,000	6,000
Gas and Fuel Oil	8,693	7,991	11,283	10,816	13,500	12,500
Electricity	10,988	10,513	10,628	10,146	13,000	12,500
Water/Sewer/Garbage	5,570	5,676	6,916	4,831	6,750	6,750
Small Equipment		1,501	1,089	191	2,500	2,000
Operational	17,707	18,074	21,781	15,425	19,000	20,000
Pet ID Micropchips	-			-	-	13,000
Uniforms/Clothing	4,024	4,874	5,929	3,923	6,700	6,200
Capital Equipment	-	-	-	-	-	-
Capital Expenditures Building	-	-	-	-	-	-
Vehicles/Equipment, Capital	1,440	-	-	-	-	-
General Gravel Use	-		431	927	3,000	1,000
Vehicle Maintenance	6,422	7,048	2,582	6,219	5,250	5,250
Gasoline	12,167	12,166	12,988	13,110	15,000	15,000
Expenditure Total	229,759	224,485	227,888	236,771	250,700	259,700
Department Total	518,659	536,742	545,704	616,322	640,407	667,303
						=1/ 000
Cost to Serve Analysis	FY 2016	FY 2017	FY 2018			FY 2021
Percentage of Budget	1.23%	1.19%	1.10%		1.28%	1.23%
Departmental Total Cost	518,659	536,742	545,704	616,322	640,407	667,303
Departmental Direct		07	04 :55	07	00 -00	
Revenue	77,877	67,418	61,128	67,507	62,500	63,500
Other Revenue	67,930	79,419	55,799	86,672	79,540	93,954
	070 07-	000 55 7	400	400 : : :	400	
Cost in Tax Dollars	372,852	389,904	428,777	462,143	498,367	509,849
	^	0.70	0.86	0.93	1.00	1.02
Estimated Millage	0.75	0.78				
	0.75	0.76				
Estimated Millage						
	0.75 6 48,150	6 52,043	6 52,969	6 63,259	7 55,672	7 58,229

Oconee County, South Carolina Assessor (301) 2020-2021 Budget

	FY 2016	FY 2017	FY 2018	FY 2019	FY 2020	FY 2021 Admin
Description	Actual	Actual	Actual	Actual	Budget	Recommended
Salary and Wages	625,540	619,739	533,317	572,780	610,427	595,373
Pay Increase including fringe	-	-	-	-	-	30,123
Overtime	805	179	77	26	1,500	1,500
Social Security	45,098	44,260	38,515	40,681	46,812	45,661
Retirement	69,101	71,135	72,684	83,272	95,216	98,842
Workers Compensation	5,348	6,421	12,646	10,860	9,017	8,697
Health Insurance	189,506	186,935	134,816	143,627	146.224	146,224
Dental	8,605	8,524	-	7,352	8,800	8,800
Vision	1,402	1,388	_	1,197	1,600	1,600
Salary and Wage Totals	945,405	938,581	792,055	859,795	919,596	936,820
Salary and Wage Totals	940,400	930,361	192,000	059,795	919,390	930,620
New Position	_	_	_	_	_	_
New Position Total	_	_	_	_	_	
itow i ositioni fotal	-	-	-			
Equipment Maintenance	3,116	-	-	_	1,000	1,000
Professional	39,000	_	8,000	_	- 1,000	11,000
Professional Services-	33,000	-	0,000	_		11,000
Reassessment Temp Clerk	-	-	6,974	-	-	-
Telecommunications	300	300	50	-	-	-
Data Processing	69,438	69,012	65,330	71,103	85,000	106,000
Copies	4,504	3,405	2,837	4,450	4,500	5,000
Dues: Organizations	606	355	50	240	475	500
Staff Development	8,005	6,367	7,084	4,282	9,310	9,500
Small Equipment	5,806	806	986	2,883	1,000	2,000
Operational	13,919	8,459	5,275	3,159	7,500	7,000
Postage	1,301	1,232		500	1,725	1,725
Postage Reassessment	1,001	1,202	26,988	-	1,720	1,720
IT Replacement	-	-	20,900	-		<u>-</u>
Equipment/Software	2,103	-		-	-	-
Uniforms/Clothing	1,615	1,107	1,186	656	1,200	1,250
Capital Vehicle	10,515	_	_	_	_	_
Vehicle Maintenance	1,748	3,812	348	3,670	3,000	3,500
Gasoline	3,602	3,893	3,483	4,040	6,000	6.000
Expenditure Total	165,578	98,748	128,591	94,983	120,710	154,475
Department Total	1,110,983	1,037,329	920,646	954,778	1,040,306	1,091,295
	1,110,000	1,001,020	020,010	001,110	1,010,000	1,001,200
Cost to Serve Analysis	FY 2016	FY 2017	FY 2018	FY 2019	FY 2020	FY 2021
Percentage of Budget	2.64%	2.30%	1.85%	1.99%	2.08%	2.02%
Departmental Total Cost	1,110,983	1,037,329	920,646	954,778	1,040,306	1,091,295
Departmental Direct Revenue	1,276	3,385	3,001	2,228	2,000	1,500
Other Revenue	145,508	153,489	94,137	134,268	129,208	153,650
Caron Neveride	1-10,000	100,700	o -r , 10 <i>1</i>	10-7,200	120,200	100,000
Cost in Tax Dollars	964,199	880,455	823,508	818,282	909,098	936,145
Estimated Millage	1.94	1.70	1.57	1.52	1.69	1.71
		2				
Total Full Time Employees	17	16	16	16	16	16
Cost Per Employee	55,612	58,661	49,503	53,737	57,475	58,551

Oconee County, South Carolina Auditor (302) 2020-2021 Budget

Description Salary and Wages Pay Increase including fringe	254,677	236,483	Actual 235,949	Actual	Budget	Recommended
Pay Increase including fringe	-	230,403			276,249	275,077
	_	_		257,042	270,249	13,096
Overtime						13,030
Social Security	17,059	16,435	16,836	18,279	20,661	21,043
Retirement	27,662	27,771	31,997	37,197	42,024	45,553
Workers Compensation	1,737	1,199	1,503	824	1,732	1,744
Health Insurance	69,800	65,343	42,129	60,889	63,973	63,973
Dental	3,192	2,969		1,455	3.850	3,850
Vision	520	484	_	237	700	700
Salary and Wage Totals	374,647	350,684	328,414	375,923	409,189	425,036
New Positions-		-	-	-	-	
New Position Total	-	-	-	-	-	-
Travel	_		-	352	500	1,000
Equipment Maintenance	-	-	-	-	200	-
Professional	-	-	-	-	-	25,000
Telecommunications	-	-	-	-	1,440	-
Advertising	-	-	-	-	-	-
Data Processing	55,643	53,753	46,096	51,863	102,556	70,000
Copier Click Charges	1,358	946	1,512	961	1,750	1,750
Dues: Organizations	50	150	100	100	150	150
Staff Development	544	2,045	1,665	2,666	5,000	5,000
Small Equipment	1,751	4,839	-	-	-	2,500
Operational	20,533	21,433	21,391	20,662	30,000	28,000
IT Replacement						
Equipment/Software Food	2,696	1,252 -	3,337	500	2,500	2,500
Uniforms/Clothing	-	785	547	582	700	1,000
Forfeited Land Commission						,
(FLC) Expenditures	722	186	433	297	500	500
Temporary Tags	-	674	-	315	- 445.000	- 407.400
Expenditure Total Department Total	83,297	86,063	75,081	78,298	145,296	137,400
Department Total	457,944	436,747	403,495	454,221	554,485	562,436
Cost to Serve Analysis	FY 2016	FY 2017	FY 2018	FY 2019	FY 2020	FY 2021
Percentage of Budget	1.09%	0.97%	0.81%	0.95%	1.11%	1.04%
Departmental Total Cost	457,944	436,747	403,495	454,221	554,485	562,436
Departmental Direct Revenue	5,100	4,865	4,820	2,280	-	-
Other Revenue	59,978	64,623	41,258	63,876	68,868	79,189
Cost in Tax Dollars	392,866	367,259	357,417	388,065	485,617	483,247
Estimated Millage	0.79	0.74	0.72	0.78	0.98	0.97
Total Full Time Employees	7	7	6	6	7	7
Cost Per Employee	53,521	50,098	54,736	62,654	58,456	60,719

Oconee County, South Carolina Board of Assessment Appeals (303) 2020-2021 Budget

Description	FY 2016 Actual	FY 2017 Actual	FY 2018 Actual	FY 2019 Actual	FY 2020 Budget	FY 2021 Admin Recommended
Salary and Wages	8,452	3,419	4,228	2,039	10,477	10,477
Board Members	-	-	-	-	-	-
Social Security	341	162	174	83	266	266
Workers Compensation	7	3	9	3	8	8
Salary and Wage Totals	8,800	3,584	4,411	2,125	10,751	10,751
New Position	-	-	-	-	-	-
New Position Total	-	-	-	-	-	-
Travel	817	167	331	89	950	300
Advertising	-	12	26	-	200	100
Operational	82	-	-		100	100
Expenditure Total	899	179	357	89	1,250	500
Department Total	9,699	3,763	4,768	2,214	12,001	11,251

Cost to Serve Analysis	FY 2016	FY 2017	FY 2018	FY 2019	FY 2020	FY 2021
Percentage of Budget	0.02%	0.01%	0.01%	0.00%	0.02%	0.02%
Departmental Total Cost	9,699	3,763	4,768	2,214	12,001	11,251
Departmental Direct Revenue	-	-	-	-	-	-
Other Revenue	1,270	557	488	275	1,827	-
Cost in Tax Dollars	8,429	3,206	4,280	1,939	10,174	11,251
Estimated Millage	0.02	0.01	0.01	0.00	0.02	0.02
Total Full Time Employees	-	-	-	-	-	-
Cost Per Employee	-	-	-	-	-	-

Oconee County, South Carolina Building Codes Department (702) 2020-2021 Budget

Description	FY 2016	FY 2017	FY 2018	FY 2019	FY 2020	FY 2021 Admin
Description	Actual	Actual	Actual	Actual	Budget	Recommended
Salary and Wages	520,788	498,200	356,620	393,668	360,702	325,952
Pay Increase including fringe		-				13,209
Overtime	11,299	9,365	10,579	7,958	15,000	10,000
Social Security	39,060	38,038	27,281	29,009	28,741	26,083
Retirement	58,394	54,012	49,259	56,953	58,459	56,189
Workers Compensation	5,545	6,065	9,656	8,824	6,630	5,890
Health Insurance	107,287	115,918	84,273	86,103	73,112	63,973
Dental	5,050	5,353	-	3,396	4,400	3,850
Vision	823	872	-	638	800	700
Salary and Wage Totals	748,246	727,823	537,668	586,549	547,844	505,846
New Positions includes salary						
and fringe						
N., 5	-	-	-	-	-	-
New Position Total	-	-	-	-	-	-
Travel	572	80	-		-	-
Professional	1,920	37,939	87,001	120,952	40,000	65,000
Intern Program	9,262	-	-	-	-	-
Data Processing	24,568	27,121	30,896	33,200	35,500	35,000
Copies	4,569	2,581	3,044	2,881	3,700	3,000
Advertising	647	468	675	979	-	-
Dues: Organizations	3,230	2,784	895	1,347	2,750	2,000
Staff Development	16,353	5,310	10,402	6,070	12,000	5,000
Commission Honoraria	3,850	3,200	4,000	4,375	-	-
Safety Equipment	-	440	476	354	625	1,000
Small Equipment	774	3,372	1,987	1,266	2,500	1,750
Operational	8,961	8,738	4,917	7,691	5,000	6,000
Food	_	70	48	42	-	-
IT Replacement						
Equipment/Software	-	1,356	2,554	-	-	-
Uniforms/Clothing	1,566	250	1,876	718	2,500	2,000
Vehicle Capital Expenditure	-	27,500	-	29,889	-	-
Vehicle Maintenance	2,537	4,229	1,303	3,241	3,500	3,500
Gasoline	6,164	6,694	7,396	10,652	8,500	9,500
Expenditure Total	84,973	132,132	157,470	223,657	116,575	133,750
Department Total	833,219	859,955	695,138	810,206	664,419	639,596
Coat to Come Analysis	EV 2040	EV 2047	EV 2040	EV 2040	EV 2000	EV 2004
Cost to Serve Analysis	FY 2016	FY 2017	FY 2018	FY 2019	FY 2020	FY 2021
Percentage of Budget	1.98%	1.91%	1.40%	1.62%	1.33%	1.18%
Departmental Total Cost	833,219	859,955	695,138	810,206	664,419	639,596
Departmental Direct Revenue	710,171	778,854	1,215,368	1,041,997	1,044,150	1,450,200
Other Revenue	109,128	127,244	71,079	109,366	82,522	90,053
Coat in Toy Dellars	40.000	(40.440)	(E04.000)	(0.44.453)	(400.050)	(000.057)
Cost in Tax Dollars	13,920	(46,142)	(591,308)	(341,157)	(462,253)	(900,657)
Estimated Millage	0.03	-0.09	-1.19	-0.69	-0.93	-1.81
Total Full Time Employees	11	11	10	10	7	7
Cost Per Employee	68,022	66,166	53,767	58,655	78,263	72,264
	,	,	,	,	-,	,_•

Oconee County, South Carolina Chau Ram Park (205) 2020-2021 Budget

	4	2020-2021 B	uaget			
2	FY 2016	FY 2017	FY 2018	FY 2019	FY 2020	FY 2021 Admin
Description	Actual	Actual	Actual	Actual	Budget	Recommended
Salary and Wages	105,162	109,642	108,311	130,832	145,952	145,952
Pay Increase including fringe	-	-	-	-	-	7,643
Overtime	4,445	7,131	6,607	5,790	5,500	5,500
Social Security	8,156	8,756	8,638	10,208	11,510	11,586
Retirement	12,052	13,531	15,543	19,840	23,410	25,080
Workers Compensation	2,130	2,622	5,531	5,747	4,762	4,79
Health Insurance	33,559	34,141	25,277	38,986	36,556	36,556
Dental	1,555	1,576	-	1,552	2,200	2,20
Vision	253	256	-	253	400	40
Salary and Wage Totals	167,312	177,655	169,907	213,208	230,290	239,71
New Positions						
	-	-	-	-	-	47,954
New Position Total	-	-	-	-	-	47,95
Equipment Maintenance	1,010	1,012	1,105	614	1,200	1,200
Equipment (Leased or Rented)	1,010	.,0.2	962	86	9,700	2,700
Professional	31,749	26,412	33,046	34,665	45,585	30,00
Building/Grounds Maintenance Building/Grounds Maint - ATAX	10,669	12,388	8,814	11,165	31,000	31,000
Grant	15,790			-		
Gas and Fuel Oil	2,376	1,056	2,443	3,442	2,400	2,500
Electricity	10,712	12,322	12,573	10,592	12,000	12,000
Water/Sewer/Garbage	2,424	1,332	1,346	1,228	1,800	1,800
Small Equipment	1,708	1,909	1,868	2,612	9,500	7,500
Operational	4,609	5,965	4,856	3,751	4,500	6,500
Food	-	218	225	177	300	500
Uniforms/Clothing	1,172	1,510	1,775	1,426	1,600	2,200
Concessions	448	1,006	276	223	11,000	10,000
Capital Expenditures Equipment	_	_	_	_	_	
Buildings, Capital Expenditures	-	_	_	_	_	
Vehicles/Equipment, Capital Expenditures	-	-				
Expenditure Total	82,667	65,130	69,289	69,981	130,585	107,90
Department Total	249,979	242,785	239,196	283,189	360,875	395,565
Cost to Serve Analysis	FY 2016	FY 2017	FY 2018	FY 2019	FY 2020	FY 2021
Percentage of Budget	0.59%	0.54%	0.48%	0.57%	0.72%	0.73
Departmental Total Cost	249,979	242,785	239,196	283,189	360,875	395,569
Departmental Direct Revenue	39,553	49,359	44,851	39,230	45,000	35,000
Other Revenue	32,740	35,924	24,458	35,173	54,926	-
Cost in Tax Dollars	177,686	157 500	160 007	200 700	260.040	260.50
		157,502	169,887	208,786	260,949	360,56
Estimated Millage	0.36	0.32	0.34	0.42	0.52	0.7
Total Full Time Employees	3	3	3	4	4	
Cost Per Employee	55,771	59,218	56,636	53,302	57,573	57,533
COOL FOR Employee	50,111	00,210	55,050	50,502	51,515	01,000

Oconee County, South Carolina Clerk of Court (501) 2020-2021 Budget

Description	FY 2016	FY 2017	FY 2018	FY 2019	FY 2020	FY 2021 Admin
Description	Actual	Actual	Actual	Actual	Budget	Recommended
Salary and Wages Pay Increase including fringe	312,465	341,459	329,793	334,721	353,816	353,816 22,400
	440		- 04	200	-	
Overtime Social Security	113	570	84	389	500	500
Social Security	21,636	23,890	23,132	23,683	27,105	27,105
Retirement	34,327	39,227	44,692	48,869	55,132	58,675
Workers Compensation	383	578	1,157	1,081	850	850
Health Insurance	97,139	101,679	75,831	79,160	91,390	91,390
Dental	4,372	4,680	-	4,317	5,500	5,500
Vision	713	763	474.000	703	1,000	1,000
Salary and Wage Totals	471,148	512,846	474,689	492,923	535,293	561,236
New Positions						
Reclassification - Part-time Clerk I to Full-time	-	_	_	_	_	_
New Position Total	-	-	-	-	-	-
Travel	470	474	326	216	250	250
Equipment Maintenance	7,977	-	-	-	-	-
Professional	27,409	6,576	8,349	7,032	-	
Court Expenditures	51,142	58,543	58,634	48,002	60,000	61,000
Equipment Rental	-	-	-		-	-
Data Processing	41,922	25,000	33,689	33,950	35,250	32,000
Copier Click Charges	5,587	4,456	4,768	5,104	5,500	5,500
Staff Development	1,625	1,595	1,147	1,515	1,600	3,500
Small Equipment	4,021	3,356	2,934	2,938	10,500	3,500
Operational	7,356	7,497	6,977	5,205	7,500	7,500
IT Replacement Equipment/Software	-	_	_	-	-	-
DSS Child Support Title IV-D	14,854	14,414	14,219	10,753	14,414	14,414
Master in Equity	36,056	36,056	36,056	36,056	36,056	37,000
Expenditure Total	198,419	157,967	167,099	150,771	171,070	164,664
Department Total	669,567	670,813	641,788	643,694	706,363	725,900
Cost to Serve Analysis	FY 2016	FY 2017	FY 2018	FY 2019	FY 2020	FY 2021
Percentage of Budget	1.59%	1.49%	1.29%	1.34%	1.41%	1.34%
Departmental Total Cost	669,567	670,813	641,788	643,694	706,363	725,900
Departmental Direct Revenue	320,818	287,498	309,813	265,486	293,576	293,576
Other Revenue	87,694	99,257	65,624	90,521	87,732	102,204
On at in Tou D. !!	004.055	004.050	000.050	007.007	005.055	202 422
Cost in Tax Dollars	261,055	284,058	266,352	287,687	325,055	330,120
Estimated Millage	0.52	0.57	0.54	0.58	0.65	0.66

Does not include Federal Paid Employees of 2.78 FTEs

9

37,177

10

36,650

10

35,417

10

35,987

10

38,227

10

38,227

Total Full Time Employees

Cost Per Employee

Oconee County, South Carolina Communications (104) 2020-2021 Budget

		2020-2021				
	FY 2016	FY 2017	FY 2018	FY 2019	FY 2020	FY 2021 Admin
Description	Actual	Actual	Actual	Actual	Budget	Recommended
Salary and Wages	749,740	793,399	811,593	820,307	851,420	838,675
Pay Increase including fringe	-	-	-	-	-	41,182
Overtime	95,994	102,900	125,405	116,758	75,000	45,000
Social Security	61,020	64,803	68,740	68,381	70,871	69,896
Retirement	95,985	106,645	130,207	139,170	146,627	150,957
Workers Compensation	3,634	4,438	10,244	8,457	5,157	4,785
Health Insurance	229,991	231,218	193,597	205,956	191,919	191,919
Dental	10,443	10,549	-	7,859	11,550	11,550
Vision	9,459	7,860	-	1,280	2,100	2,100
Salary and Wage Totals	1,256,266	1,321,812	1,339,786	1,368,168	1,354,644	1,356,064
New Positions			Decition of	ded from DD	ICMA Ales	
Dispatcher II			Position ad	ded from PR	ISWA AISO	40.025
Dispatcher II						48,935
•			-	-	-	48,935
New Position Total	-	-	-	-	-	97,870
Travel	183	_	539	553	_	500
Equipment Maintenance	70,279	78,710	54,075	79,206	82,000	50,000
Professional	673	501	526	2,461	4,000	3,000
Telecommunications	88,598	83,539	89,885	89,040	92,000	90,000
Data Processing	23,410	13,482	14,318	27,412	17,000	60,000
Copier Click Charges	363	2,412	2,566	1,691	2,000	2,000
Medical	-	-	-	-	-	_
Dues: Organizations	413	413	505	510	450	450
Staff Development	5,891	5,814	5,345	5,849	6,000	6,000
Building/Grounds Maintenance						
(External Radio Sites)	637	925	-	168	1,700	1,700
Gas and Fuel Oil - Generators	379	1,079	1,351	640	1,400	1,000
Electricity - Radio Sites	6,405	6,492	7,127	6,315	6,500	6,500
Small Equipment	13,662	11,187	3,326	6,775	4,000	26,000
Operational	3,913	3,864	3,809	3,700	4,000	4,000
Postage	28	28	-	-	-	-
Food	981	734	954	840	1,000	1,000
IT Replacement EQ/Software	1,033	_	_	3,302	5,000	20,000
Periodical Subscriptions	-	-	-	-	-	-
Equipment, Capital						
Expenditures	35,481	19,421	24,858	13,758	-	-
Expenditure Total	252,329	228,601	209,184	242,220	227,050	272,150
Department Total	1,508,595	1,550,413	1,548,970	1,610,388	1,581,694	1,726,084
Cost to Serve Analysis	EV 2046	EV 2047	EV 2040	EV 2040	EV 2020	FY 2021
•	FY 2016	FY 2017	FY 2018	FY 2019	FY 2020	
Percentage of Budget	3.59%	3.44%	3.12%	3.36%	3.16%	3.19%
Departmental Total Cost	1,508,595	1,550,413	1,548,970	1,610,388	1,581,694	1,726,084
Departmental Direct Revenue	31,000	41,000	32,000	15,000	30,000	30,000
Other Revenue	197,584	229,407	158,384	226,465	196,450	243,026
Cost in Tax Dollars	1,280,011	1,280,005	1,358,586	1,368,923	1,355,244	1,453,058
Estimated Millage	2.57	2.57	2.73	2.75	2.72	2.92
	2.57	2.57		0		2.02
Total Full Time Employees	21	21	21	21	21	23
Cost Per Employee	59,822	62,943	63,799	65,151	64,507	63,215

Oconee County, South Carolina Coroner (103) 2020-2021 Budget

	EV 0040	EV 0047	EV 0040	EV 0040	EV 0000	EV 0004 Admin
Description	FY 2016 Actual	FY 2017 Actual	FY 2018 Actual	FY 2019 Actual	FY 2020 Budget	FY 2021 Admin Recommended
Salary and Wages	61,082	61,743	61,379	98,531	103,826	103,826
Pay Increase including fringe	01,002	01,743	01,379	90,001	103,020	3,807
Social Security					7.042	
Retirement	4,313	4,358	4,423	6,956	7,943	7,943
	6,712	7,095	8,323	14,361	16,155	17,194
Workers Compensation	896	1,158	2,483	3,491	2,780	2,780
Health Insurance Dental	10,811	11,380	8,439	15,072	18,278	18,278
Vision	525	525	-	525	1,100	1,100
	85 84,424	85 86,344	85,047	86 139,022	200 150.282	200
Salary and Wage Totals	04,424	00,344	05,047	139,022	130,262	155,128
New Positions						
New Positions	_	_	_	_	_	
New Position Total		_	_			
New Fosition Total		-	-	-	-	
Equipment Maintenance	382	660	972	1,098	750	1,500
Professional	62,540	61.831	79,105	61,445	80,000	80,000
Professional - COVID-19	52,040	51,001	70,100	51,770	50,000	5,000
Pauper Funerals - Moved from						0,000
DSS in 2021	-	-	-	-	-	8,000
Telecommunications	232	166	185	194	240	250
Copier Click Charges	488	594	804	798	1,000	1,000
Dues: Organizations	330	330	330	360	330	500
Staff Development	1,756	1,931	1,829	50	2,000	2,000
Building/Grounds Maintenance	5,703	5,737	823	2,586	1,000	5,000
Gas & Fuel Oil	56	195	183	200	350	350
Electricity	4,289	4,945	4,006	4,554	4,600	4,600
Water/Sewer/Garbage	1,051	1,235	1,032	1,134	1,700	1,700
Safety Equipment	205	714	13	258	250	250
Small Equipment	917	3,045	2,540	28	1,500	2,000
Operational	2,486	4,006	4,466	5,495	4,500	5,000
IT Replacement Eq/Software	-	1,801	-	-	-	600
Uniforms/Clothing	384	238	535	414	550	550
Periodicals	230	240	220	220	250	250
Equipment, Capital Expenditures	5,201	-	-	-	-	-
Capital Building Expenditure	34,255	-	-	-	-	-
Vehicle Capital Equipment	-	39,392	-	-	-	-
Vehicle Maintenance	7,155	958	1,207	1,543	2,500	2,500
Gasoline	4,151	4,377	4,924	4,712	6,500	6,500
Expenditure Total		132,395	103,174	85,089	108,020	127,550
Department Total	216,235	218,739	188,221	224,111	258,302	282,678
Contro Compo Ameliais	FY 2016	EV 0047	EV 0040	EV 0040	EV 0000	EV 0004
Cost to Serve Analysis	0.51%	FY 2017 0.48%	FY 2018	FY 2019 0.47%	FY 2020	FY 2021
Percentage of Budget Departmental Total Cost			0.38%		0.52% 258,302	0.52%
	216,235	218,739	188,221	224,111		282,678
Departmental Direct Revenue	1,575	1,575 32,366	1,575	1,575	1,576	1,576
Other Revenue	28,321	32,300	19,246	31,516	32,082	39,800
		184,799	167,400	191,020	224,644	241,302
Cost in Tax Dollars	186,339		,	,	,	
Cost in Tax Dollars Estimated Millage		,	0.34	0.38	0.45	0.48
	0.37	0.37	0.34	0.38	0.45	0.48
		,	0.34	0.38	0.45	0.48
		,	0.34	0.38	0.45	0.48

Oconee County, South Carolina County Attorney (741) 2020-2021 Budget

	FY 2016	FY 2017	FY 2018	FY 2019	FY 2020	FY 2021 Admin
Description	Actual	Actual	Actual	Actual	Budget	Recommended
Salary and Wages	89,229	154,188	170,349	169,015	173,430	193,280
Pay Increase including Fringe						1,867
Overtime	-	-	-	31	-	-
Social Security	6,359	10,844	12,498	12,360	13,267	14,786
Retirement	9,401	17,563	23,082	24,492	26,986	32,007
Workers Compensation	1,405	1,862	1,150	4,046	1,467	554
Health Insurance	11,533	19,169	16,853	16,809	18,278	18,278
Dental	303	828	-	949	1,100	1,100
Vision	49	135	-	154	200	200
Salary and Wage Totals	118,279	204,589	223,932	227,856	234,728	262,072
New Positions		-	-	-	-	-
New Position Total		-	-	-	-	-
Travel	-	-	43	53	-	-
Professional	281,519	136,010	161,669	90,213	110,000	100,000
Dues: Organizations	675	805	605	785	755	1,000
Staff Development	1,609	2,175	2,594	2,310	3,500	3,000
Telephone System	-	424	-	-	-	-
Small Equipment	8,287	-	853	966	1,500	1,000
Operational	4,157	4,367	6,661	7,250	8,000	7,500
IT Replacement Eq/Software	449	-	-	1,384	500	-
Periodicals	87	30	49	50	300	300
Contingency		-	-	-	10,000	7,500
Expenditure Total	296,783	143,811	172,474	103,011	134,555	120,300
Department Total	415,062	348,400	396,406	330,867	369,283	382,372
Cost to Serve Analysis	FY 2016		FY 2018	FY 2019	FY 2020	FY 2021
Percentage of Budget	0.99%	0.77%	0.80%	0.69%	0.74%	0.71%
Departmental Total Cost	415,062	348,400	396,406	330,867	369,283	382,372
Departmental Direct Revenue	-	-	-	-	-	-
Other Revenue	54,361	51,551	40,533	46,529	45,866	53,836
Cost in Tax Dollars	360 704	206 940	25E 072	201 220	202 447	328,536
	360,701	296,849	355,873	284,338	323,417	
Estimated Millage	0.72	0.57	0.68	0.53	0.60	0.60
Total Full Time Employees	4	2	2	0	2	2
Total Full Time Employees	110.070		111.066	112 029		121 026
Cost Per Employee	118,279	102,294	111,966	113,928	117,364	131,036

Oconee County, South Carolina County Council (704) 2020-2021 Budget

Description							
Salary and Wages			-				FY 2021 Admin
Pay Increase including Fringe Covertime - 39 288 564 - Social Security 5,636 5,153 4,556 4,614 6,322 Retirement 7,136 7,805 10,199 10,702 12,859 1 Workers Compensation 446 659 1,419 1,262 1,514 Health Insurance 44,654 46,175 30,448 44,776 54,834 55 Dental 2,101 2,141 2,788 2,626 3,300 Vision 342 349 457 427 600 Salary and Wage Totals 141,352 138,656 125,208 141,793 162,069 16 16 16 16 16 16 16	·						Recommended
New Position	-	81,037	76,335	75,043	76,822	82,640	82,640
Social Security							1,899
Retirement		-				-	-
Workers Compensation	Social Security	5,636	5,153	4,556	4,614	6,322	6,322
Health Insurance	Retirement	7,136	7,805	10,199	10,702	12,859	13,685
Dental	Workers Compensation	446	659	1,419	1,262	1,514	1,514
Vision	Health Insurance	44,654	46,175	30,448	44,776	54,834	54,834
Salary and Wage Totals	Dental	2,101	2,141	2,798	2,626	3,300	3,300
New Positions		342	349		427	600	600
New Position Total	Salary and Wage Totals	141,352	138,656	125,208	141,793	162,069	164,794
New Position Total							
Travel 1,973 2,113 1,872 1,774 3,500 Professional 3,151 3,357 6,406 5,533 5,500 Professional - Auditing Firm 49,900 51,500 52,000 53,500 55,000 Xerox Copies 1,622 1,706 1,745 2,226 2,000 Advertising 833 1,037 1,929 2,526 - Dues: Organizations 1,535 1,485 1,535 1,535 1,535 Staff Development 8,671 6,050 8,220 9,772 13,000 1 Small Equipment - 1,443 - 2,968 - Operational 1,443 1,062 792 434 1,750 Food 657 151 1,285 1,238 1,500 Magazines/Newspapers 152 153 152 - 153 Donated Gravel 7,114 11,057 93 20,664 - Contingency 2,827			-	-	-	-	-
Professional 3,151 3,357 6,406 5,533 5,500 Professional - Auditing Firm 49,900 51,500 52,000 53,500 55,000 Xerox Copies 1,622 1,706 1,745 2,226 2,000 Advertising 833 1,037 1,929 2,526 - Dues: Organizations 1,535 1,485 1,535 1,535 1,535 Staff Development 8,671 6,050 8,220 9,772 13,000 1 Small Equipment - 1,443 - 2,968 - - Operational 1,443 1,062 792 434 1,750 Food 657 151 1,285 1,238 1,500 Magazines/Newspapers 152 153 152 - 153 Donated Gravel 7,114 11,057 93 20,664 - Contingency 2,827 3,536 591 833 4,500 SC Association of Counties </th <th>New Position Total</th> <th>-</th> <th>-</th> <th>-</th> <th>-</th> <th>-</th> <th>-</th>	New Position Total	-	-	-	-	-	-
Professional 3,151 3,357 6,406 5,533 5,500 Professional - Auditing Firm 49,900 51,500 52,000 53,500 55,000 Acrox Copies 1,622 1,706 1,745 2,226 2,000 Advertising 833 1,037 1,929 2,526 - Dues: Organizations 1,535 1,485 1,535 1,535 1,535 Staff Development 8,671 6,050 8,220 9,772 13,000 1 Small Equipment - 1,443 - 2,968 - Operational 1,443 1,062 792 434 1,750 Food 657 151 1,285 1,238 1,500 Magazines/Newspapers 152 153 152 - 153 Donated Gravel 7,114 11,057 93 20,664 - Contingency 2,827 3,536 591 833 4,500 SC Association of Counties 13,	Troval	4.070	0.445	4 070	٠ د	0.500	0.000
Professional - Auditing Firm 49,900 51,500 52,000 53,500 55,000 Xerox Copies 1,622 1,706 1,745 2,226 2,000 Advertising 833 1,037 1,929 2,526 - Dues: Organizations 1,535 1,485 1,535 1,535 1,535 Staff Development 8,671 6,050 8,220 9,772 13,000 1 Small Equipment - 1,443 - 2,968 - Operational 1,443 1,062 792 434 1,750 Food 657 151 1,285 1,238 1,500 Magazines/Newspapers 152 153 152 - 153 Donated Gravel 7,114 11,057 93 20,664 - Contingency 2,827 3,536 591 833 4,500 SC Association of Counties 13,554 13,554 13,554 13,554 13,554 13,555 1 <t< th=""><th></th><th></th><th></th><th></th><th></th><th></th><th>3,000</th></t<>							3,000
Xerox Copies 1,622 1,706 1,745 2,226 2,000 Advertising 833 1,037 1,929 2,526 - Dues: Organizations 1,535 1,485 1,535 1,535 1,535 Staff Development 8,671 6,050 8,220 9,772 13,000 1 Small Equipment - 1,443 - 2,968 - Operational 1,443 1,062 792 434 1,750 Food 657 151 1,285 1,238 1,500 Magazines/Newspapers 152 153 152 - 153 Donated Gravel 7,114 11,057 93 20,664 - Contingency 2,827 3,536 591 833 4,500 SC Association of Counties 13,554 13,554 13,554 13,554 13,554 13,554 13,554 13,554 13,554 13,554 13,554 13,554 13,555 1 Go							6,000
Advertising 833 1,037 1,929 2,526 - Dues: Organizations 1,535 1,485 1,535 1,535 1,535 Staff Development 8,671 6,050 8,220 9,772 13,000 1 Small Equipment - 1,443 - 2,968 - - Operational 1,443 1,062 792 434 1,750 Food 657 151 1,285 1,238 1,500 Magazines/Newspapers 152 153 152 - 153 Donated Gravel 7,114 11,057 93 20,664 - Contingency 2,827 3,536 591 833 4,500 SC Association of Counties 13,554 13,554 13,554 13,554 13,555 1 Appalachian Council of Governments 27,951 31,632 35,313 38,993 38,993 3 Ten at the Top (TATT) 5,000 5,000 5,000 5,000 <t< th=""><th>_</th><th></th><th></th><th></th><th></th><th></th><th>60,000</th></t<>	_						60,000
Dues: Organizations	·					2,000	2,500
Staff Development 8,671 6,050 8,220 9,772 13,000 1 Small Equipment - 1,443 - 2,968 - Operational 1,443 1,062 792 434 1,750 Food 657 151 1,285 1,238 1,500 Magazines/Newspapers 152 153 152 - 153 Donated Gravel 7,114 11,057 93 20,664 - Contingency 2,827 3,536 591 833 4,500 SC Association of Counties 13,554 13,5							-
Small Equipment - 1,443 - 2,968 - Operational 1,443 1,062 792 434 1,750 Food 657 151 1,285 1,238 1,500 Magazines/Newspapers 152 153 152 - 153 Donated Gravel 7,114 11,057 93 20,664 - Contingency 2,827 3,536 591 833 4,500 SC Association of Counties 13,554 13,554 13,554 13,554 13,555 1 Appalachian Council of Governments 27,951 31,632 35,313 38,993 38,993 3 Ten at the Top (TATT) 5,000 5,000 5,000 5,000 5,000 Expenditure Total 126,383 134,836 130,487 160,550 145,986 15 Department Total 267,735 273,492 255,695 302,343 308,055 31 Cost to Serve Analysis FY 2016 FY 2017	-						1,535
Departmental Total Departmental Direct Revenue Departmental Direct Revenue Departmental Direct Revenue Departmental Direct Revenue Departmental Total Direct Revenue Departmental Total Direct Revenue Departmental Total Departmental Direct Revenue Departmental Total Departmental Direct Revenue Departm	•	8,671		8,220		13,000	13,000
Food 657 151 1,285 1,238 1,500 Magazines/Newspapers 152 153 152 - 153 Donated Gravel 7,114 11,057 93 20,664 - Contingency 2,827 3,536 591 833 4,500 SC Association of Counties 13,554 13,554 13,554 13,554 13,555 1 Appalachian Council of Governments 27,951 31,632 35,313 38,993 38,993 3 Ten at the Top (TATT) 5,000 5,000 5,000 5,000 5,000 Expenditure Total 126,383 134,836 130,487 160,550 145,986 15 Department Total 267,735 273,492 255,695 302,343 308,055 31 Cost to Serve Analysis FY 2016 FY 2017 FY 2018 FY 2019 FY 2020 FY 2020 Percentage of Budget 0.64% 0.61% 0.51% 0.63% 0.62% Departmental Tot							500
Magazines/Newspapers 152 153 152 - 153 Donated Gravel 7,114 11,057 93 20,664 - Contingency 2,827 3,536 591 833 4,500 SC Association of Counties 13,554 13,554 13,554 13,554 13,555 1 Appalachian Council of Governments 27,951 31,632 35,313 38,993 38,993 3 Ten at the Top (TATT) 5,000 5,000 5,000 5,000 5,000 Expenditure Total 126,383 134,836 130,487 160,550 145,986 15 Department Total 267,735 273,492 255,695 302,343 308,055 31 Cost to Serve Analysis FY 2016 FY 2017 FY 2018 FY 2019 FY 2020 FY 2020 Percentage of Budget 0.64% 0.61% 0.51% 0.63% 0.62% Departmental Total Cost 267,735 273,492 255,695 302,343 308,055 31	•	, -					1,750
Donated Gravel 7,114 11,057 93 20,664 - Contingency 2,827 3,536 591 833 4,500 SC Association of Counties 13,554 13,554 13,554 13,554 13,555 1 Appalachian Council of Governments 27,951 31,632 35,313 38,993 38,993 3 Ten at the Top (TATT) 5,000 5,000 5,000 5,000 5,000 Expenditure Total 126,383 134,836 130,487 160,550 145,986 15 Department Total 267,735 273,492 255,695 302,343 308,055 31 Cost to Serve Analysis FY 2016 FY 2017 FY 2018 FY 2019 FY 2020 FY 2020 Percentage of Budget 0.64% 0.61% 0.51% 0.63% 0.62% Departmental Total Cost 267,735 273,492 255,695 302,343 308,055 31 Departmental Direct Revenue - - - - -					1,238		1,500
Contingency 2,827 3,536 591 833 4,500 SC Association of Counties 13,554 13,554 13,554 13,554 13,555 1 Appalachian Council of Governments 27,951 31,632 35,313 38,993 38,993 3 Ten at the Top (TATT) 5,000 5,000 5,000 5,000 5,000 Expenditure Total 126,383 134,836 130,487 160,550 145,986 15 Department Total 267,735 273,492 255,695 302,343 308,055 31 Cost to Serve Analysis FY 2016 FY 2017 FY 2018 FY 2019 FY 2020 FY 2020 Percentage of Budget 0.64% 0.61% 0.51% 0.63% 0.62% Departmental Total Cost 267,735 273,492 255,695 302,343 308,055 31 Departmental Direct Revenue - - - - - -					-	153	150
SC Association of Counties 13,554 13,554 13,554 13,554 13,555 1 Appalachian Council of Governments 27,951 31,632 35,313 38,993 38,993 3 Ten at the Top (TATT) 5,000 5,000 5,000 5,000 5,000 Expenditure Total 126,383 134,836 130,487 160,550 145,986 15 Department Total 267,735 273,492 255,695 302,343 308,055 31 Cost to Serve Analysis FY 2016 FY 2017 FY 2018 FY 2019 FY 2020 FY 2020 Percentage of Budget 0.64% 0.61% 0.51% 0.63% 0.62% Departmental Total Cost 267,735 273,492 255,695 302,343 308,055 31 Departmental Direct Revenue - - - - - -	Donated Gravel					-	-
Appalachian Council of Governments 27,951 31,632 35,313 38,993 38,993 3 Ten at the Top (TATT) 5,000 5,000 5,000 5,000 5,000 5,000 Expenditure Total 126,383 134,836 130,487 160,550 145,986 15 Department Total 267,735 273,492 255,695 302,343 308,055 31 Cost to Serve Analysis FY 2016 FY 2017 FY 2018 FY 2019 FY 2020 FY 207 Percentage of Budget 0.64% 0.61% 0.51% 0.63% 0.62% Departmental Total Cost 267,735 273,492 255,695 302,343 308,055 31 Departmental Direct Revenue - - - - - -							5,000
Governments 27,951 31,632 35,313 38,993 38,993 3 Ten at the Top (TATT) 5,000 5,000 5,000 5,000 5,000 Expenditure Total 126,383 134,836 130,487 160,550 145,986 15 Department Total 267,735 273,492 255,695 302,343 308,055 31 Cost to Serve Analysis FY 2016 FY 2017 FY 2018 FY 2019 FY 2020 FY 2019 Percentage of Budget 0.64% 0.61% 0.51% 0.63% 0.62% Departmental Total Cost 267,735 273,492 255,695 302,343 308,055 31 Departmental Direct Revenue - - - - - -		13,554	13,554	13,554	13,554	13,555	13,555
Ten at the Top (TATT) 5,000 15 15 Department Total Total Cost 267,735 273,492 255,695 302,343 308,055 31 Departmental Total Cost 267,735 273,492 255,695 302,343 308,055 31 Departmental Direct Revenue - - - - - -		27,951	31.632	35.313	38.993	38.993	38,993
Expenditure Total 126,383 134,836 130,487 160,550 145,986 15							5,000
Cost to Serve Analysis FY 2016 FY 2017 FY 2018 FY 2019 FY 2020 FY 2020 Percentage of Budget 0.64% 0.61% 0.51% 0.63% 0.62% Departmental Total Cost 267,735 273,492 255,695 302,343 308,055 31 Departmental Direct Revenue - - - - - -	. ` ` /	-,		-,	-	-	152,483
Cost to Serve Analysis FY 2016 FY 2017 FY 2018 FY 2019 FY 2020 FY 2020 Percentage of Budget 0.64% 0.61% 0.51% 0.63% 0.62% Departmental Total Cost 267,735 273,492 255,695 302,343 308,055 31 Departmental Direct Revenue - - - - - -	Department Total	267,735	273,492	255,695	302,343	308,055	317,277
Percentage of Budget 0.64% 0.61% 0.51% 0.63% 0.62% Departmental Total Cost 267,735 273,492 255,695 302,343 308,055 31 Departmental Direct Revenue - - - - - -		,,,,,,,,,,,,,,,,,,,,,,,,,,,,,,,,,,,,,,,	102	,,,,,,,,,,,,,,,,,,,,,,,,,,,,,,,,,,,,,,,	,,,,,,,,,,,,,,,,,,,,,,,,,,,,,,,,,,,,,,,	,,,,,,,,,	011,211
Percentage of Budget 0.64% 0.61% 0.51% 0.63% 0.62% Departmental Total Cost 267,735 273,492 255,695 302,343 308,055 31 Departmental Direct Revenue - - - - - -	Cost to Serve Analysis	FY 2016	FY 2017	FY 2018	FY 2019	FY 2020	FY 2021
Departmental Total Cost 267,735 273,492 255,695 302,343 308,055 31 Departmental Direct Revenue - - - - - - -							
Departmental Direct Revenue							317,277
		- ,		-	- ,- ,- ,-	-	_
,	The state of the s	35,066	40.467	26.145	42,518	38.261	44,671
.,		,	.,	.,	,,,,,	,== .	,
Cost in Tax Dollars 232,669 233,024 229,550 259,825 269,794 27	Cost in Tax Dollars	232,669	233,024	229,550	259,825	269,794	272,606
Estimated Millage 0.47 0.45 0.44 0.48 0.50							
	, and the second						
Total Full Time Employees 1 1 1 1 1	Total Full Time Employees	1	1	1	1	1	1
Cost Per Employee 73,935 71,239 57,791 74,376 94,652 9	Cost Per Employee	73,935	71,239	57,791	74,376	94,652	97,377

Oconee County, South Carolina Delinquent Tax Collector (305) 2020-2021 Budget

Social Security							
Description							
Salary and Wages							
Pay Increase including Fringe							
Overtime - - 375 229 - 1,000 Social Security 8,253 8,328 8,7,166 8,053 9,385 10,711 Retirement 12,515 13,198 13,522 16,755 19,088 23,187 Workers Compensation 399 648 2,463 1,526 2,611 2,980 Health Insurance 33,413 34,141 25,278 25,501 27,417 27,417 Dental 1,576 1,576 - 1,050 1,650 1,650 Vision 257 257 - 171 300 300 Salary and Wage Totals 170,341 172,999 148,251 166,782 183,125 207,930 New Positions -		113,928	114,851	99,447	113,495	122,674	
Social Security	Pay Increase including Fringe						5,685
Retirement 12,515 13,198 13,522 16,755 19,088 23,187	Overtime	-	-	375	229	-	1,000
Workers Compensation 399 648 2,463 1,528 2,611 2,980 Health Insurance 33,413 34,141 25,278 25,501 27,417 27,417 27,417 Dental 1,576 1,576 - 1,050 1,650 1,650 Nision 257 257 - 171 300 300 300 Salary and Wage Totals 170,341 172,999 148,251 166,782 183,125 207,930 New Positions - - -	Social Security	8,253	8,328	7,166	8,053	9,385	10,711
Health Insurance	Retirement	12,515	13,198	13,522	16,755	19,088	23,187
Dental	Workers Compensation	399	648	2,463	1,528	2,611	2,980
New Positions	Health Insurance	33,413	34,141	25,278	25,501	27,417	27,417
New Positions	Dental	1,576	1,576	-	1,050	1,650	1,650
New Positions	Vision	257	257	-	171	300	300
Equipment Maintenance	Salary and Wage Totals	170,341	172,999	148,251	166,782	183,125	207,930
Equipment Maintenance							
Equipment Maintenance	New Positions	_	-	-	-	-	-
Professional-Tax Sale 157,766 176,941 178,637 132,998 175,000 160,000 Data Processing 6,678 6,495 6,710 6,891 7,320 7,300 Copier Click Charges 2,336 2,209 2,596 2,330 2,750 2,500 Advertising- Tax Sale 28,579 28,401 30,095 31,353 32,000 32,000 Dues: Organizations 80 50 110 50 115 125 Staff Development 1,300 1,164 1,254 1,205 1,800 2,000 Small Equipment - - 901 - - - - Operational 1,694 1,264 2,451 1,070 1,400 1,250 Operational- Tax Sale 4,596 6,938 3,509 4,455 6,000 27,000 TR Replacement Equipment/Software - 1,627 1,216 - - - Uniform Clothing - Tax Sale 136 61	New Position Total	-					-
Professional-Tax Sale 157,766 176,941 178,637 132,998 175,000 160,000 Data Processing 6,678 6,495 6,710 6,891 7,320 7,300 Copier Click Charges 2,336 2,209 2,596 2,330 2,750 2,500 Advertising- Tax Sale 28,579 28,401 30,095 31,353 32,000 32,000 Dues: Organizations 80 50 110 50 115 125 Staff Development 1,300 1,164 1,254 1,205 1,800 2,000 Small Equipment - - 901 - - - - Operational 1,694 1,264 2,451 1,070 1,400 1,250 Operational- Tax Sale 4,596 6,938 3,509 4,455 6,000 27,000 TR Replacement Equipment/Software - 1,627 1,216 - - - Uniform Clothing - Tax Sale 136 61							
Data Processing 6,678 6,495 6,710 6,891 7,320 7,300 Copier Click Charges 2,336 2,209 2,596 2,330 2,750 2,500 Advertising- Tax Sale 28,579 28,401 30,095 31,353 32,000 32,000 Dues: Organizations 80 50 110 50 115 125 Staff Development 1,300 1,164 1,254 1,205 1,800 2,000 Small Equipment - - 901 - - - Operational Tax Sale 4,596 6,938 3,509 4,455 6,000 5,000 Postage - Tax Sale 23,369 35,596 35,580 26,254 36,000 27,000 IT Replacement - - 1,627 1,216 - - - Equipment/Software - 1,627 1,216 - - - - Uniform Clothing - Tax Sale 136 61 137 83	Equipment Maintenance	-	-	-	-	-	-
Copier Click Charges 2,336 2,209 2,596 2,330 2,750 2,500 Advertising- Tax Sale 28,579 28,401 30,095 31,353 32,000 32,000 Dues: Organizations 80 50 110 50 115 125 Staff Development 1,300 1,164 1,254 1,205 1,800 2,000 Small Equipment - - 901 - - - - Operational 1,694 1,264 2,451 1,070 1,400 1,250 Operational- Tax Sale 4,596 6,938 3,509 4,455 6,000 5,000 Postage - Tax Sale 23,369 35,596 35,580 26,254 36,000 27,000 IT Replacement Equipment/Software - 1,627 1,216 - - - - Uniform Clothing - Tax Sale 136 61 137 83 150 150 Expenditure Total 226,534 260,746 <th>Professional-Tax Sale</th> <th>157,766</th> <th>176,941</th> <th>178,637</th> <th>132,998</th> <th>175,000</th> <th>160,000</th>	Professional-Tax Sale	157,766	176,941	178,637	132,998	175,000	160,000
Advertising- Tax Sale 28,579 28,401 30,095 31,353 32,000 32,000 Dues: Organizations 80 50 110 50 115 125 Staff Development 1,300 1,164 1,254 1,205 1,800 2,000 Small Equipment - - 901 - - - - Operational 1,694 1,264 2,451 1,070 1,400 1,250 Operational- Tax Sale 4,596 6,938 3,509 4,455 6,000 5,000 Postage - Tax Sale 23,369 35,596 35,580 26,254 36,000 27,000 IT Replacement Equipment/Software - 1,627 1,216 - - - Uniform Clothing - Tax Sale 136 61 137 83 150 150 Expenditure Total 226,534 260,746 263,196 206,689 262,535 237,325 Department Total 396,875 433,745 <	Data Processing	6,678	6,495	6,710	6,891	7,320	7,300
Advertising- Tax Sale 28,579 28,401 30,095 31,353 32,000 32,000 Dues: Organizations 80 50 110 50 115 125 Staff Development 1,300 1,164 1,254 1,205 1,800 2,000 Small Equipment - - 901 - - - - Operational 1,694 1,264 2,451 1,070 1,400 1,250 Operational- Tax Sale 4,596 6,938 3,509 4,455 6,000 5,000 Postage - Tax Sale 23,369 35,596 35,580 26,254 36,000 27,000 IT Replacement Equipment/Software - 1,627 1,216 - - - Uniform Clothing - Tax Sale 136 61 137 83 150 150 Expenditure Total 226,534 260,746 263,196 206,689 262,535 237,325 Department Total 396,875 433,745 <	Copier Click Charges	2,336	2,209	2,596	2,330	2,750	2,500
Dues: Organizations 80 50 110 50 115 125 Staff Development 1,300 1,164 1,254 1,205 1,800 2,000 Small Equipment - - 901 - - - Operational 1,694 1,264 2,451 1,070 1,400 1,250 Operational- Tax Sale 4,596 6,938 3,509 4,455 6,000 5,000 Postage - Tax Sale 23,369 35,596 35,580 26,254 36,000 27,000 IT Replacement Equipment/Software - 1,627 1,216 - - - Uniform Clothing - Tax Sale 136 61 137 83 150 150 Expenditure Total 226,534 260,746 263,196 206,689 262,535 237,325 Department Total 396,875 433,745 411,447 373,471 445,660 445,255 Departmental Total Cost 396,875 433,745 411,447<		28,579	28,401		31,353	32,000	32,000
Staff Development 1,300 1,164 1,254 1,205 1,800 2,000 Small Equipment - - 901 - - - Operational 1,694 1,264 2,451 1,070 1,400 1,250 Operational- Tax Sale 4,596 6,938 3,509 4,455 6,000 5,000 Postage - Tax Sale 23,369 35,596 35,580 26,254 36,000 27,000 IT Replacement Equipment/Software - 1,627 1,216 - - - Uniform Clothing - Tax Sale 136 61 137 83 150 150 Expenditure Total 226,534 260,746 263,196 206,689 262,535 237,325 Department Total 396,875 433,745 411,447 373,471 445,660 445,255 Cost to Serve Analysis FY 2016 FY 2017 FY 2018 FY 2019 FY 2020 FY 2021 Percentage of Budget 0.94%		80			50		125
Small Equipment - - 901 -			1.164				
Operational 1,694 1,264 2,451 1,070 1,400 1,250 Operational- Tax Sale 4,596 6,938 3,509 4,455 6,000 5,000 Postage - Tax Sale 23,369 35,596 35,580 26,254 36,000 27,000 IT Replacement Equipment/Software - 1,627 1,216 - - - Uniform Clothing - Tax Sale 136 61 137 83 150 150 Expenditure Total 226,534 260,746 263,196 206,689 262,535 237,325 Department Total 396,875 433,745 411,447 373,471 445,660 445,255 Cost to Serve Analysis FY 2016 FY 2017 FY 2018 FY 2019 FY 2020 FY 2021 Percentage of Budget 0.94% 0.96% 0.83% 0.78% 0.89% 0.82% Departmental Total Cost 396,875 433,745 411,447 373,471 445,660 445,255 Departmental	·	_				_	-
Operational- Tax Sale 4,596 6,938 3,509 4,455 6,000 5,000 Postage - Tax Sale 23,369 35,596 35,580 26,254 36,000 27,000 IT Replacement Equipment/Software - 1,627 1,216 - - - - Uniform Clothing - Tax Sale 136 61 137 83 150 150 Expenditure Total 226,534 260,746 263,196 206,689 262,535 237,325 Department Total 396,875 433,745 411,447 373,471 445,660 445,255 Cost to Serve Analysis FY 2016 FY 2017 FY 2018 FY 2019 FY 2020 FY 2021 Percentage of Budget 0.94% 0.96% 0.83% 0.78% 0.89% 0.82% Departmental Total Cost 396,875 433,745 411,447 373,471 445,660 445,255 Departmental Direct Revenue 286,794 284,168 294,602 286,764 265,000 285,000 <th></th> <th>1.694</th> <th>1.264</th> <th></th> <th>1.070</th> <th>1.400</th> <th>1.250</th>		1.694	1.264		1.070	1.400	1.250
Postage - Tax Sale 23,369 35,596 35,580 26,254 36,000 27,000 IT Replacement Equipment/Software - 1,627 1,216 - - - - Uniform Clothing - Tax Sale 136 61 137 83 150 150 Expenditure Total 226,534 260,746 263,196 206,689 262,535 237,325 Department Total 396,875 433,745 411,447 373,471 445,660 445,255 Cost to Serve Analysis FY 2016 FY 2017 FY 2018 FY 2019 FY 2020 FY 2021 Percentage of Budget 0.94% 0.96% 0.83% 0.78% 0.89% 0.82% Departmental Total Cost 396,875 433,745 411,447 373,471 445,660 445,255 Departmental Direct Revenue 286,794 284,168 294,602 286,764 265,000 285,000 Other Revenue 51,979 64,179 42,071 52,520 55,352 62,690	·	-	·				
TReplacement Equipment/Software							
Uniform Clothing - Tax Sale 136 61 137 83 150 150 Expenditure Total 226,534 260,746 263,196 206,689 262,535 237,325 Department Total 396,875 433,745 411,447 373,471 445,660 445,255 Cost to Serve Analysis FY 2016 FY 2017 FY 2018 FY 2019 FY 2020 FY 2021 Percentage of Budget 0.94% 0.96% 0.83% 0.78% 0.89% 0.82% Departmental Total Cost 396,875 433,745 411,447 373,471 445,660 445,255 Departmental Direct Revenue 286,794 284,168 294,602 286,764 265,000 285,000 Other Revenue 51,979 64,179 42,071 52,520 55,352 62,690 Cost in Tax Dollars 58,102 85,398 74,775 34,187 125,308 97,565 Estimated Millage 0.12 0.16 0.14 0.06 0.23 0.18 Total Full Time Emp	IT Replacement		00,000	00,000	20,20	00,000	
Expenditure Total 226,534 260,746 263,196 206,689 262,535 237,325 Department Total 396,875 433,745 411,447 373,471 445,660 445,255 Cost to Serve Analysis FY 2016 FY 2017 FY 2018 FY 2019 FY 2020 FY 2021 Percentage of Budget 0.94% 0.96% 0.83% 0.78% 0.89% 0.82% Departmental Total Cost 396,875 433,745 411,447 373,471 445,660 445,255 Departmental Direct Revenue 286,794 284,168 294,602 286,764 265,000 285,000 Other Revenue 51,979 64,179 42,071 52,520 55,352 62,690 Cost in Tax Dollars 58,102 85,398 74,775 34,187 125,308 97,565 Estimated Millage 0.12 0.16 0.14 0.06 0.23 0.18 Total Full Time Employees 3 3 3 3 3 3 3	Equipment/Software	-	1,627	1,216	-	-	-
Cost to Serve Analysis FY 2016 FY 2017 FY 2018 FY 2019 FY 2020 FY 2021 Percentage of Budget 0.94% 0.96% 0.83% 0.78% 0.89% 0.82% Departmental Total Cost 396,875 433,745 411,447 373,471 445,660 445,255 Departmental Direct Revenue 286,794 284,168 294,602 286,764 265,000 285,000 Other Revenue 51,979 64,179 42,071 52,520 55,352 62,690 Cost in Tax Dollars 58,102 85,398 74,775 34,187 125,308 97,565 Estimated Millage 0.12 0.16 0.14 0.06 0.23 0.18 Total Full Time Employees 3 3 3 3 3 3 3	Uniform Clothing - Tax Sale		61	137	83	150	
Cost to Serve Analysis FY 2016 FY 2017 FY 2018 FY 2019 FY 2020 FY 2021 Percentage of Budget 0.94% 0.96% 0.83% 0.78% 0.89% 0.82% Departmental Total Cost 396,875 433,745 411,447 373,471 445,660 445,255 Departmental Direct Revenue 286,794 284,168 294,602 286,764 265,000 285,000 Other Revenue 51,979 64,179 42,071 52,520 55,352 62,690 Cost in Tax Dollars 58,102 85,398 74,775 34,187 125,308 97,565 Estimated Millage 0.12 0.16 0.14 0.06 0.23 0.18 Total Full Time Employees 3 3 3 3 3 3 3 3	Expenditure Total	226,534	260,746	263,196	206,689	262,535	237,325
Percentage of Budget 0.94% 0.96% 0.83% 0.78% 0.89% 0.82% Departmental Total Cost 396,875 433,745 411,447 373,471 445,660 445,255 Departmental Direct Revenue 286,794 284,168 294,602 286,764 265,000 285,000 Other Revenue 51,979 64,179 42,071 52,520 55,352 62,690 Cost in Tax Dollars 58,102 85,398 74,775 34,187 125,308 97,565 Estimated Millage 0.12 0.16 0.14 0.06 0.23 0.18 Total Full Time Employees 3 3 3 3 3 3	Department Total	396,875	433,745	411,447	373,471	445,660	445,255
Percentage of Budget 0.94% 0.96% 0.83% 0.78% 0.89% 0.82% Departmental Total Cost 396,875 433,745 411,447 373,471 445,660 445,255 Departmental Direct Revenue 286,794 284,168 294,602 286,764 265,000 285,000 Other Revenue 51,979 64,179 42,071 52,520 55,352 62,690 Cost in Tax Dollars 58,102 85,398 74,775 34,187 125,308 97,565 Estimated Millage 0.12 0.16 0.14 0.06 0.23 0.18 Total Full Time Employees 3 3 3 3 3 3							
Departmental Total Cost 396,875 433,745 411,447 373,471 445,660 445,255 Departmental Direct Revenue 286,794 284,168 294,602 286,764 265,000 285,000 Other Revenue 51,979 64,179 42,071 52,520 55,352 62,690 Cost in Tax Dollars 58,102 85,398 74,775 34,187 125,308 97,565 Estimated Millage 0.12 0.16 0.14 0.06 0.23 0.18 Total Full Time Employees 3 3 3 3 3 3	Cost to Serve Analysis	FY 2016	FY 2017	FY 2018	FY 2019	FY 2020	FY 2021
Departmental Direct Revenue 286,794 284,168 294,602 286,764 265,000 285,000 Other Revenue 51,979 64,179 42,071 52,520 55,352 62,690 Cost in Tax Dollars 58,102 85,398 74,775 34,187 125,308 97,565 Estimated Millage 0.12 0.16 0.14 0.06 0.23 0.18 Total Full Time Employees 3 3 3 3 3 3	Percentage of Budget	0.94%	0.96%	0.83%	0.78%	0.89%	0.82%
Other Revenue 51,979 64,179 42,071 52,520 55,352 62,690 Cost in Tax Dollars 58,102 85,398 74,775 34,187 125,308 97,565 Estimated Millage 0.12 0.16 0.14 0.06 0.23 0.18 Total Full Time Employees 3 3 3 3 3	Departmental Total Cost	396,875	433,745	411,447	373,471	445,660	445,255
Cost in Tax Dollars 58,102 85,398 74,775 34,187 125,308 97,565 Estimated Millage 0.12 0.16 0.14 0.06 0.23 0.18 Total Full Time Employees 3 3 3 3 3 3	Departmental Direct Revenue	286,794	284,168	294,602	286,764	265,000	285,000
Estimated Millage 0.12 0.16 0.14 0.06 0.23 0.18 Total Full Time Employees 3 3 3 3 3 3 3	Other Revenue	51,979	64,179	42,071	52,520	55,352	62,690
Estimated Millage 0.12 0.16 0.14 0.06 0.23 0.18 Total Full Time Employees 3 3 3 3 3 3 3							
Total Full Time Employees 3 3 3 3 3 3	Cost in Tax Dollars	58,102	85,398	74,775	34,187	125,308	97,565
	Estimated Millage	0.12	0.16	0.14	0.06	0.23	0.18
Cost Per Employee 56,780 57,666 49,417 55,594 61,042 69,310	Total Full Time Employees	3	3	3	3	3	3
	Cost Per Employee	56,780	57,666	49,417	55,594	61,042	69,310

Oconee County, South Carolina Department of Social Services (402) 2020-2021 Budget

Description	FY 2016 Actual	FY 2017 Actual	FY 2018 Actual	FY 2019 Actual	FY 2020 Budget	FY 2021 Admin Recommended
Telecommunications	8,890	14,346	14,212	9,276	11,700	11,500
Non-Capital Equipment	-	-	1,552	3,457	1,000	1,000
Operational	-	247	57	22	500	250
Equipment Capital Expenditure Pauper Funerals -Moved to Coroner	4,705	-	-	-	-	-
in 2021	5,000	4,500	6,287	7,112	8,000	-
Expenditure Total	18,595	19,093	22,108	19,867	21,200	12,750
Department Total	18,595	19,093	22,108	19,867	21,200	12,750

Cost to Serve Analysis	FY 2016	FY 2017	FY 2018	FY 2019	FY 2020	FY 2021
Percentage of Budget	0.04%	0.04%	0.04%	0.04%	0.04%	0.02%
Departmental Total Cost	18,595	19,093	22,108	19,867	21,200	12,750
Departmental Direct Revenue	-	2,198	-	-	-	-
Other Revenue	2,435	2,825	2,261	2,794	2,633	1,795
Cost in Tax Dollars	16,160	14,070	19,847	17,073	18,567	10,955
Estimated Millage	0.03	0.03	0.04	0.03	0.03	0.02
Total Full Time Employees	-	-	-	-	-	-
Cost Per Employee	-	-	-	-	-	-

Oconee County, South Carolina Detention Center (106) 2020-2021 Budget

	FY 2016	FY 2017	FY 2018	FY 2019	FY 2020	EV 2024 Admin
Description						FY 2021 Admin
Description	Actual	Actual	Actual	Actual	Budget	Recommended
Salary and Wages	1,537,796	1,758,009	1,844,883	1,827,617	1,781,973	1,883,888
Pay Increase including Fringe						91,269
Overtime	65,686	63,372	38,626	69,509	60,000	55,000
Social Security	116,767	133,045	138,993	138,408	142,441	150,237
Retirement	217,760	258,060	306,162	323,714	338,633	376,062
Workers Compensation	25,238	33,561	73,262	66,647	48,959	51,688
Health Insurance	444,396	461,252	337,030	405,514	429,533	429,533
Dental	26,133	27,011	-	17,865	25,850	25,850
Vision	2,833	3,329	-	2,886	4,700	4,700
Salary and Wage Totals	2,436,609	2,737,639	2,738,956	2,852,160	2,832,089	3,068,227
New Position						
Correctional Officer II	-	-	_	-	_	49,345
New Position Total	-	-	-	-	-	49,345
Equipment Mainter	6 460	10 700	10.005	14 005	14.000	44.000
Equipment Maintenance Professional	6,160	12,738 738	18,265 954	11,235 790	14,000 3.600	14,000
	1,130				-,	3,500
State Inmate Stipend	- 00.400	2,172	4,524	7,652	14,600	17,550
Data Processing	20,160	13,065	22,380	16,747	23,500	30,000
Copier Click Charges Medical	8,828	8,106	6,867	7,361	10,000	10,000
	255,636	277,829	272,884	288,201	315,000	310,000
Dues: Organizations	1,290	1,398	1,653	1,950	2,000	2,000
Staff Development	4,158	9,183	5,832	8,918	9,000	10,000
Building/Grounds Maintenance Gas and Fuel Oil	36,352	53,136	46,412	62,714	62,000	62,000
	22,715	20,599	20,375	21,859	20,000	22,000
Electricity Water/Sewer/Garbage	202,927 42,332	211,473 45,200	209,871 43,578	230,515 44,429	48,000	225,000 45,000
Small Equipment						
Operational	22,303	42,561	18,281	47,291	30,000	35,000
Postage	58,172 120	64,605 158	77,017 154	63,982 82	79,000 900	80,000 500
Food	204,630	260,685	243,297	249,568	266,000	293,000
Food	204,030	200,003	243,291	249,300	200,000	293,000
IT Replacement Equipment/Software	6,673	8,518	11,046	7,970	9,000	9,000
Uniforms/Clothing	45,082	41,397	37,174	56,059	55,000	60,000
Periodicals	152	210	-	190	250	250
Equipment, Capital Expenditures	30,381	-	5,600	37,655	-	-
Capital Vehicles	-	-	-	33,687	-	-
Juvenile Detention Services						
(Department of Juvenile Justice)	32,053	21,026	18,483	22,543	32,000	38,000
Expenditure Total		1,094,797	1,064,647	1,221,398	1,193,850	1,266,800
Department Total	3,437,863	3,832,436	3,803,603	4,073,558	4,025,939	4,384,372
Cost to Serve Analysis	FY 2016	FY 2017	FY 2018	FY 2019	FY 2020	FY 2021
Percentage of Budget	8.18%	8.49%	7.65%	8.49%	8.05%	8.11%
Departmental Total Cost	3,437,863	3,832,436	3,803,603	4,073,558	4,025,939	4,384,372
Departmental Direct Revenue	-	-	-	-	-	-,55.,572
Other Revenue	450,264	567,068	388,923	572,854	500,030	617,302
Coot in Toy Dollars	2.007.500	2 265 260	2 444 670	2 500 704	2 525 000	2 707 070
Cost in Tax Dollars	2,987,599	3,265,368	3,414,679	3,500,704	3,525,909	3,767,070
Estimated Millage	6.00	6.30	6.52	6.51	6.56	6.87
Total Full Time Employees	48	48	47	47	47	48
Cost Per Employee	50,763	57,034	58,276	60,684	60,257	64,949

Oconee County, South Carolina Economic Development (707) 2020-2021 Budget

	FY 2016	FY 2017	FY 2018	FY 2019	FY 2020	FY 2021 Admin
Description			Actual			
Description	Actual	Actual		Actual	Budget	Recommended
Salary and Wages	182,341	205,461	219,738	216,831	317,630	231,570
Pay Increase including Fringe						7,580
Overtime	-	3,683	5,194	32,053	-	5,000
Social Security	13,408	15,281	16,480	17,344	24,299	18,098
Retirement	19,994	24,154	30,287	33,750	49,423	39,176
Workers Compensation	1,071	1,361	4,389	4,166	6,760	5,035
Health Insurance	24,252	31,806	33,703	37,380	45,695	36,556
Dental	1,050	1,252	-	1,656	2,750	2,200
Vision	171	204	-	270	500	400
Salary and Wage Totals	242,287	283,202	309,791	343,450	447,057	345,615
New Positions	-	-	-	-	-	-
New Position Total	-	-	-	-	-	-
Professional	25,000	-	-	-	-	-
Professional - SCDOC Echo Hills						
RIF	-	2,197	-	-	-	-
Copier Click Charges	1,736	2,002	1,781	786	3,500	1,700
Rent	20,400	20,655	21,012	21,012	21,012	21,012
Equip Maint _ GCCP Sewer South	-	-	9,387	_	-	_
Electricity - Commerce Center	2,215	2,400	2,215	1,902	2,225	2,000
Electricity-OITP	-,	3,766	4,229	3,321	4,900	4,700
Electricity-Golden Corner	-	-	-,===	-	5,000	-
Electricity - Echo Hills	2,432	-	-	-	-	-
Water/Sewer/Garbage	_,	-	4,912	550	-	-
Small Equipment	530	-	-,0.2	-	-	500
	000					000
Operational- GCCP Sewer South	_	_	320	405	_	_
Vehicles, Capital Expenditures	22,876	_	-	-	-	_
Econ Dev Land Transf To	-	_	500,319	_		_
Vehicle Maintenance	153	714	91	346	500	600
Gasoline	1,306	1,972	1,708	803	2,500	2,000
Mountain Lakes Business	1,000	1,572	1,700	000	2,500	2,000
Development Corporation	39,000	36.000	36,500	39,000	37,050	35.000
Development Corporation	39,000	30,000	30,300	39,000	37,030	33,000
EDIS Partnership via Appalachian						
Council of Governments	12,199	12.199	12,199	12,199	12,199	12,199
Oconee Economic Alliance	164,500	167,500	167,000	159,275	156,275	155,000
Upstate SC Alliance	33,108					
Expenditure Total	325,455	37,522 286,927	37,522 799,195	37,522 277 121	37,523 282,684	37,523 272,234
Department Total		-		277,121		
Department Total	567,742	570,129	1,108,986	620,571	729,741	617,849
Cost to Sorve Applysis	EV 2016	EV 2047	EV 2019	EV 2010	EV 2020	FY 2021
Cost to Serve Analysis	FY 2016		FY 2018	FY 2019	FY 2020	
Percentage of Budget	1.35%	1.26%	2.23%	1.29%	1.46%	1.14%
Departmental Total Cost	567,742	570,129	1,108,986	620,571	729,741	617,849
Departmental Direct Revenue	-	-	-	-	-	-
Other Revenue	74,358	84,359	113,395	87,269	90,635	86,991
Cost in Tax Dollars	493,384	485,770	995,591	533,302	639,106	530,858
Estimated Millage	0.99	0.94	1.90	0.99	1.19	0.97
Total Full Time Employees	4	4	4	4	5	4
Cost Per Employee	60,572	70,800	77,448	85,863	89,411	86,404
						•

Oconee County, South Carolina Facilities Maintenance (714) 2020-2021 Budget

	FY 2016	FY 2017	FY 2018	FY 2019	FY 2020	FY 2021 Admin
Description	Actual	Actual	Actual	Actual	Budget	Recommended
Salary and Wages	412,456	414,592	447,681	464,029	503,721	552,573
Pay Increase including Fringe						28,750
Work Release Program	-	-	-	-	15,000	15,000
Overtime	733	1,245	1,486	1,852	1,500	1,500
Social Security	28,936	29,164	32,098	32,957	38,649	42,387
Retirement	45,282	47,714	60,813	67,590	78,612	91,754
Workers Compensation	8,359	10,502	22,211	20,395	18,025	19,768
Health Insurance	132,036	136,238	93,451	119,298	127,946	137,085
Dental	6,201	6,282	6,585	5,959	7,150	8,250
Vision	1,010	1,023	1,073	970	1,300	1,500
ARC - Retiree Health Plan	-	-	-	-	-	
Salary and Wage Totals	635,013	646,760	665,398	713,050	791,903	898,567
New Positions includes salary and						
fringe						
Custodian I	-	-	-	-	-	
New Position Total	-	-	-	-	-	-
Equipment Maintenance	1,263	1,684	699	533	2,000	1,000
Professional	24,553	43,199	36,016	29,528	40,000	35,000
Copier Clicks	40	22	43	13	200	200
Staff Development	60	-	-	-	500	200
Building/Grounds Maintenance	5,580	4,254	5,891	5,567	7,000	7,000
Building Maintenance - Probation						
and Parole	3,022	715	13,632	4,592	8,000	3,500
Building/Grounds - Oakway Intm	-	5,852	2,344	7,594	1,000	2,000
Building/Grounds - Christ Central	-	-	-	27,639	-	-
Building Maintenance - DSS Building	13,361	15,609	21,631	22,533	20,000	12,000
Building Maintenance - Lakeview Rest Home	4,591	6,748	6,522	4,158	7,000	6,000
Building Maintenance - Courthouse	51,537	48,937	74,328	39,863	59,000	56,000
Building Maintenance - Walhalla Health Department	4,395	3,901	3,411	3,995	6,300	125,000
Building Maintenance - Economic Development Building	150	-	_	-	-	_
Building Maintenance - USDA Building	1,539	336	3,270	3,448	3,500	3,000
Building Maintenance - Pine Street	40,706	32,914	24,959	33,662	30,000	35,000

Oconee County, South Carolina Facilities Maintenance (714) 2020-2021 Budget

		OZO ZOZI E				
	FY 2016	FY 2017	FY 2018	FY 2019	FY 2020	FY 2021 Admin
Description	Actual	Actual	Actual	Actual	Budget	Recommended
Building Maintenance - Brown						
Building	2,593	1,291	1,683	6,924	3,000	5,000
Gas and Fuel Oil - Probation and						
Parole	1,530	1,434	1,630	1,999	1,900	2,200
Gas and Fuel Oil - Oakway Intm	-	590	5,082	3,979	2,500	4,000
Gas and Fuel Oil - Courthouse	49,189	43,024	29,521	12,577	45,000	35,000
Gas and Fuel Oil - Economic						
Development Building	87	-	-	-	-	-
Gas and Fuel Oil - Pine Street	3,249	2,382	2,843	3,317	3,500	4,000
Gas and Fuel Oil - Brown Building	1,451	1,307	1,180	1,047	1,900	1,500
Electricity - Facilities Maintenance	543	494	620	907	1,000	1,000
Electricity - Probation and Parole	5,432	5,229	5,344	5,496	6,200	5,700
Electricity - Oakway School	-	4,628	18,951	18,120	17,000	17,000
Electricity - DSS Building	45,089	45,674	48,162	46,707	50,000	50,000
Electricity - Walhalla Health	47.400	47.400	40 500	40.504	45.000	00.000
Department	17,460	17,406	13,599	13,564	15,000	20,000
Electricity - Foothills Alliance	405.007	61	1,113	1,465	1,300	1,300
Electricity - Courthouse	125,397	121,611	112,519	101,611	117,813	115,000
Electricity - Economic	200	200				
Development Building	893	223		-	-	-
Electricity - Pine Street	54,189	53,186	51,335	25,541	55,000	50,000
Electricity - Brown Building	9,296	9,330	9,847	10,260	12,000	13,000
Water - Facilities Maintenance	734	772	737	796	800	850
Water - Probation and Parole	711	701	1,349	1,366	1,000	1,000
Water - Oakway School	-	152	568	479	500	600
Water - DSS Building	2,552	2,454	2,692	3,152	2,850	3,000
Water - Walhalla Health	750	679	694	945	810	1,000
Water - Foothills Alliance	-		414	676	700	700
Water - Courthouse	3,182	3,704	3,354	3,294	3,600	3,500
Water - Economic Development						
Building	245	-	-	-	-	-
Water - Pine Street	4,894	2,520	2,085	2,202	2,500	2,500
Water - Brown Building	1,049	1,685	1,177	1,154	1,300	1,200
Safety Equipment	1,970	2,336	2,066	2,010	2,500	2,500
Small Equipment	6,914	6,900	7,981	3,918	12,000	7,500
Operational	23,972	26,273	25,564	28,944	27,000	30,000

Oconee County, South Carolina Facilities Maintenance (714) 2020-2021 Budget

FY 2016 Actual	FY 2017 Actual	FY 2018 Actual	FY 2019 Actual	FY 2020 Budget	FY 2021 Admin Recommended
-	-	-	-	-	-
3,862	5,037	4,553	5,320	5,500	7,500
1,174	19,400	8,345	-	70,000	_
_		_		70,000	_
_	_	_	_	_	_
_	_	_	_	_	_
4,910	6,186	6,556	7,453	6,500	6,000
8,720	9,995		13,214	13,500	13,500
532,834	560 835		511,562	668,673	691,950
332,037	300,033	370,000	311,302	000,073	031,330
1,167,847	1,207,595	1,242,085	1,224,612	1,460,576	1,590,517
1,167,847	1,207,595	1,242,085	1,224,612	1,460,576	1,590,517
1,167,847 FY 2016	1,207,595 FY 2017	1,242,085 FY 2018	1,224,612 FY 2019	1,460,576 FY 2020	1,590,517 FY 2021
1,167,847 FY 2016 2.78%	1,207,595 FY 2017 2.68%	1,242,085 FY 2018 2.50%	1,224,612 FY 2019 2.55%	1,460,576 FY 2020 2.92%	1,590,517 FY 2021 2.94%
1,167,847 FY 2016	1,207,595 FY 2017	1,242,085 FY 2018	1,224,612 FY 2019	1,460,576 FY 2020	1,590,517 FY 2021
1,167,847 FY 2016 2.78%	1,207,595 FY 2017 2.68%	1,242,085 FY 2018 2.50%	1,224,612 FY 2019 2.55%	1,460,576 FY 2020 2.92%	1,590,517 FY 2021 2.94%
1,167,847 FY 2016 2.78%	1,207,595 FY 2017 2.68%	1,242,085 FY 2018 2.50%	1,224,612 FY 2019 2.55%	1,460,576 FY 2020 2.92%	1,590,517 FY 2021 2.94%
1,167,847 FY 2016 2.78% 1,167,847 -	1,207,595 FY 2017 2.68% 1,207,595 -	1,242,085 FY 2018 2.50% 1,242,085	1,224,612 FY 2019 2.55%	1,460,576 FY 2020 2.92%	1,590,517 FY 2021 2.94% 1,590,517
1,167,847 FY 2016 2.78%	1,207,595 FY 2017 2.68%	1,242,085 FY 2018 2.50%	1,224,612 FY 2019 2.55% 1,224,612 -	1,460,576 FY 2020 2.92% 1,460,576 -	1,590,517 FY 2021 2.94%
1,167,847 FY 2016 2.78% 1,167,847 - 1,167,847	1,207,595 FY 2017	1,242,085 FY 2018 2.50% 1,242,085 - 1,242,085	1,224,612 FY 2019 2.55% 1,224,612 - 1,224,612	1,460,576 FY 2020 2.92% 1,460,576 - 1,460,576	1,590,517 FY 2021 2.94% 1,590,517 - 1,590,517
1,167,847 FY 2016 2.78% 1,167,847 - 1,167,847	1,207,595 FY 2017	1,242,085 FY 2018 2.50% 1,242,085 - 1,242,085	1,224,612 FY 2019 2.55% 1,224,612 - 1,224,612	1,460,576 FY 2020 2.92% 1,460,576 - 1,460,576	1,590,517 FY 2021 2.94% 1,590,517 - 1,590,517
	FY 2016 Actual - 3,862 1,174 4,910 8,720	FY 2016 Actual	Actual Actual Actual - - - 3,862 5,037 4,553 1,174 19,400 8,345 - - - - - - - - - - - - 4,910 6,186 6,556 8,720 9,995 12,373	FY 2016 Actual FY 2017 Actual FY 2018 Actual FY 2019 Actual 3,862 5,037 4,553 5,320 1,174 19,400 8,345 - - - - - - - - - - - - - - - - - - - - - - - - - 4,910 6,186 6,556 7,453 8,720 9,995 12,373 13,214	FY 2016 Actual FY 2017 Actual FY 2018 Actual FY 2019 Actual FY 2020 Budget 3,862 5,037 4,553 5,320 5,500 1,174 19,400 8,345 - - - - - 70,000 - - - - 4,910 6,186 6,556 7,453 6,500 8,720 9,995 12,373 13,214 13,500

Oconee County, South Carolina Finance Department (708) 2020-2021 Budget

Description	FY 2016 Actual	FY 2017 Actual	FY 2018 Actual	FY 2019 Actual	FY 2020 Budget	FY 2021 Admin Recommended
Salary and Wages	309.630	316,595	290,257	332,526	344,635	299,953
Pay Increase including Fringe	300,000	0.0,000	200,201	002,020	0,000	11,200
Overtime	412	301	135	234	500	1,000
Social Security	21,412	22,035	20,567	23,779	26.441	23,023
Retirement	33.943	36.576	39.216	48.532	53.781	49.675
Workers Compensation	436	537	1,044	1,069	829	885
Health Insurance	66,816	73,458	46,890	54,396	63,973	63,973
Dental	3,535	3,676	3,153	2,992	3,850	3,850
			· ·	· ·	700	
Vision	576	599	513	487		700
Salary and Wage Totals	436,760	453,777	401,776	464,015	494,709	454,259
New Positions	-	-	-	-	-	-
New Position Total	-	-	-	-	-	-
Travel	740	1,120	-	672	1,000	1,000
Equipment Maintenance	719	790	936	-	720	_
Professional	13,668	9,419	8,126	9,288	10,300	9,800
Telecommunications	_	-	-	300	-	_
Data Processing	60,345	64,162	131,087	161,841	140,000	160,000
Copies	5,525	4,117	4,185	3.948	4.800	4,500
Advertising	466	411	1,083	1,142	500	-
Dues: Organizations	899	1,295	1,592	1,095	1,600	1,600
Staff Development	12,030	5,873	609	2,920	10,000	6,000
Safety Equipment	-	- 0,010	-		-	- 0,000
Small Equipment	2,386	6,907	1,643	424	1,800	1,500
Operational	7,401	10,223	2,885	4,833	5,000	6,000
IT Replacement	7,401	10,223	2,000	4,033	3,000	0,000
Equipment/Software	3,306	-	-	1,368	-	-
Periodicals	109	159	159	180	500	500
Capital IT Equip/Software	-	-	-	-	-	-
Vehicle Maintenance Gasoline	161	374	182 304	122 603	-	-
Expenditure Total	107,755	104,850	152,790	188,736	176,220	190,900
Department Total	544,515	558,627	554,566	652,751	670,929	645,159

Cost to Serve Analysis	FY 2016	FY 2017	FY 2018	FY 2019	FY 2020	FY 2021
Percentage of Budget	1.29%	1.24%	1.12%	1.36%	1.34%	1.19%
Departmental Total Cost	544,515	558,627	554,566	652,751	670,929	645,159
Departmental Direct Revenue	-	-	-	-	-	-
Other Revenue	71,316	82,657	56,705	91,795	83,331	90,836
Cost in Tax Dollars	473,199	475,969	497,861	560,956	587,598	554,323
Estimated Millage	0.95	0.92	0.95	1.04	1.09	1.01
Total Full Time Employees	7	7	6	6	7	6
Cost Per Employee	62,394	64,825	66,963	77,336	70,673	75,710

Oconee County, South Carolina Fire/Emergency Services (107) 2020-2021 Budget

		2020-2021	Buuget			
	FY 2016	FY 2017	FY 2018	FY 2019	FY 2020	FY 2021 Admin
Description	Actual	Actual	Actual	Actual	Budget	
Salary and Wages	915,358	942,813	1,033,365	1,348,486	1,409,640	Recommended 1,403,764
Pay Increase including Fringe	910,336	942,013	1,033,303	1,340,400	1,409,040	
	20.040	25 400	04.000	00.444	20,000	72,200
Overtime	30,016	35,102	21,939	23,144	20,000	20,000
Social Security	67,245	71,606	77,782	100,548	109,367	108,918
Retirement	122,205	136,280	164,417	232,553	258,830	271,796
Workers Compensation Health Insurance	23,398 192,566	42,544	123,945	129,102	146,352	145,919
Dental	8,487	208,556 9,323	161,762	260,890 7,795	319,865 19,250	319,865 19,250
Vision	1,382	1,518	-	1,270	3,500	3,500
ARC - Retiree Health Plan	1,302	1,516	-	1,270	3,500	3,300
Salary and Wage Totals	1,360,657	1,447,742	1,583,210	2,103,788	2,286,804	2,365,212
Salary and wage rotals	1,300,037	1,447,742	1,363,210	2,103,700	2,200,004	2,303,212
New Position						
Restructure to keep staff PT						
County employee	_	_	_	_	_	21,000
New Position Total	-	-	-	-	-	21,000
New 1 Osition Total	_	_	_		_	21,000
Travel	6	_	_	696	_	_
Equipment Maintenance	15,633	15,415	15,962	18,575	16,000	25,000
Professional	8,506	356	2,180	4,948	5,775	2,500
Equipment Rental	0,000	-	2,100	7,540	5,775	2,300
Telecommunications	4,760	5,070	4,744	4,176	5,000	6,000
Data Processing	23,000	23,364	25,966	31,227	31,352	35,000
Copier Click Charges	2,290	5,646	3,469	4,476	4,200	4,200
Medical - Physicals for Volunteers and Medical Supplies	81,786	85,442	83,202	79,096	82,500	85,000
Dues: Organizations	2,283	2,476	2,249	1,579	2,525	3,000
Staff Development	46,066	33,605	45,195	44,372	60,000	50,000
Commission Honoraria	1,100	1,200	1,200	-	1,200	1,200
Buildings/Grounds Maintenance	00.450	04.000	10.440	05.000	20,000	40,000
Gas and Fuel Oil - Westminster	20,458	21,363	13,440	25,632	20,000	18,000
Electricity	11 200	6 907	9 404	0.210	9 900	9 900
Water/Sewer/Garbage	11,309 808	6,897 409	8,404 442	9,318 710	8,800 850	8,800 900
Small Equipment	32,293	30,766	46,416	69,489	37,000	35,000
Small Equipment - FD Comb	13,112	50,700	40,410	09,409	37,000	33,000
Operational	33,039	32,169	26,738	25,439	27,000	27,000
Postage	615	457	189	317	700	500
Food	8,247	8,660	9,453	8,008	9,050	9,100
It Replacement	0,217	0,000	0,100	0,000	0,000	0,100
Equipment/Software	5,948	5,674	2,736	725	5,000	3,000
Uniforms/Clothing	9,354	9,506	12,883	10,163	15,200	13,000
Equipment Capital Equipment	-	8,975	6,533	35,484		-
Buildings Capital Expenditures	-	-,5.5	-,555		-	-
Capital Vehicle	23,548	88,454	55,779	141,275	-	_
Fire Truck		373,891	52,469	352,600	-	800,000
	-	010,001	J∠, 1 U∂	002,000	-	
Dobt Sarving (principal 9 Interest)						
Debt Service (principal & Interest) Volunteer Staffed Rescue	-	-	-	-	-	-
TOTALING OUT OF THE PROPERTY O						

Oconee County, South Carolina Fire/Emergency Services (107) 2020-2021 Budget

Description	FY 2016 Actual	FY 2017 Actual	FY 2018 Actual	FY 2019 Actual	FY 2020 Budget	FY 2021 Admin Recommended
Vehicle Maintenance	110,110	120,772	156,548	172,063	165,000	165,000
Gasoline	35,500	41,023	47,195	51,435	55,000	55,000
Diesel	4,732	7,310	6,625	11,598	8,000	9,000
OMH Ambulance Service	150,000	175,000	150,000	150,000	150,000	300,000
City of Seneca - Fire Contract	650,000	650,000	650,000	650,000	650,000	650,000
City of Walhalla Fire	300,000	300,000	300,000	300,000	300,000	300,000
City of Westminster Fire	285,000	285,000	285,000	285,000	285,000	285,000
Town of Salem Fire	200,000	200,000	200,000	200,000	200,000	200,000
Waiver of Walhalla Rescue SQ Loan	-	-	-	-	-	_
Miscellaneous Grant Match	1,904	3,794	8,657	7,196	10,000	7,500
General Gravel Use	-	-	-	-	-	-
Expenditure Total	2,081,407	2,542,694	2,223,674	2,695,597	2,155,152	3,098,700
Department Total	3,442,064	3,990,436	3,806,884	4,799,385	4,441,956	5,484,912
Cost to Serve Analysis	FY 2016	FY 2017	FY 2018	FY 2019	FY 2020	FY 2021
Percentage of Budget	8.19%	8.84%	7.66%	10.00%	8.89%	10.15%
Departmental Total Cost	3,442,064	3,990,436	3,806,884	4,799,385	4,441,956	5,484,912
Departmental Direct Revenue	-	-	-	-	-	-
Other Revenue	450,814	590,446	389,259	674,926	551,701	772,254
Cost in Tax Dollars	2,991,250	3,399,989	3,417,625	4,124,459	3,890,255	4,712,658
Estimated Millage	6.01	6.56	6.53	7.67	7.24	8.59
Total Full Time Employees	21	21	26	26	36	36
Cost Per Employee	64,793	68,940	60,893	80,915	63,522	66,284

Oconee County, South Carolina Health Department (403) 2020-2021 Budget

Description	FY 2016 Actual	FY 2017 Actual	FY 2018 Actual	FY 2019 Actual	FY 2020 Budget	FY 2021 Admin Recommended
Equipment Maintenance	77	-	-	-	200	-
Professional	913	-	145	-	728	500
Equipment Rental	-	-	-	-	1,125	-
Telecommunications	1,907	1,489	1,639	1,640	2,000	1,700
Medical	3,906	4,015	6,997	6,753	7,000	7,000
Building/Grounds Maintenance	8,321	4,718	6,501	2,602	6,750	5,000
Electricity	15,959	16,645	15,125	14,933	16,500	1,600
Water/Sewer/Garbage	1,185	1,252	1,115	1,428	1,500	1,500
Small Equipment	4,962	-	-	-	1,500	750
Operational	3,368	2,884	3,845	1,225	4,000	2,000
Postage	2,019	770	214	234	331	400
Expenditure Total	42,617	31,773	35,581	28,815	41,634	20,450
Department Total	42,617	31,773	35,581	28,815	41,634	20,450

Cost to Serve Analysis	FY 2016	FY 2017	FY 2018	FY 2019	FY 2020	FY 2021
Percentage of Budget	0.10%	0.07%	0.07%	0.06%	0.08%	0.04%
Departmental Total Cost	42,617	31,773	35,581	28,815	41,634	20,450
Departmental Direct Revenue	-	-	-	-	-	-
Other Revenue	5,582	4,701	3,638	4,052	5,171	2,879
Cost in Tax Dollars	37,035	27,072	31,943	24,763	36,463	17,571
Estimated Millage	0.07	0.05	0.06	0.05	0.07	0.03
Total Full Time Employees	-	-	-	-	-	-
Cost Per Employee	-	-	-	-	-	-

Oconee County, South Carolina Health and Human Services (705) 2020-2021 Budget

	FY 2016	FY 2017	FY 2018	FY 2019	FY 2020	FY 2021 Admin
Description	Actual	Actual	Actual	Actual	Budget	Recommended
Charity Medical:						
Rosa Clark Medical Clinic	80,000	80,000	80,000	80,000	80,000	80,000
Medically Indigent Assistance	158,162	157,468	155,161	154,057	160,000	157,000
Helping Hands (Contract)	35,000	35,000	35,000	35,000	35,000	-
Charity Medical Expenditure Total	273,162	272,468	270,161	269,057	275,000	237,000
Direct Aid						
CAT Bus System	60,000	60,000	60,000	60,000	60,000	60,000
OC Board of Disabilities and Special Needs	75,000	75,000	75,000	75,000	75,000	75,000
Anderson, Oconee, and Pickens Mental Health	60,000	60,000	60,000	60,000	60,000	60,000
Senior Solutions/Lake View Assisted	92,900	92,900	92,900	92,900	92,900	-
Oconee Support	69,584	70,084	70,584	73,084	200,000	200,000
Direct Aid Expenditure Total	357,484	357,984	358,484	360,984	487,900	395,000
Department Total	630,646	630,452	628,645	630,041	762,900	632,000

Cost to Serve Analysis	FY 2016	FY 2017	FY 2018	FY 2019	FY 2020	FY 2021
Percentage of Budget	1.50%	1.40%	1.26%	1.31%	1.53%	1.17%
Departmental Total Cost	630,646	630,452	628,645	630,041	762,900	632,000
Departmental Direct Revenue	-	-	-	-	-	-
Other Revenue	82,597	93,285	64,280	88,601	94,754	88,983
Cost in Tax Dollars	548,049	537,167	564,365	541,440	668,146	543,017
Estimated Millage	1.10	1.04	1.08	1.01	1.24	0.99
Total Full Time Employees	-	-	-	-	-	-
Cost Per Employee	-	-	-	-	-	-

Oconee County, South Carolina High Falls Park (203) 2020-2021 Budget

	FY 2016	FY 2017	FY 2018	FY 2019	FY 2020	FY 2021 Admin
Description	Actual	Actual	Actual	Actual	Budget	Recommended
Salary and Wages	137,529	143,542	141,838	152,223	182,881	182,881
Pay Increase including Fringe						9,553
Overtime	9,450	8,036	5,811	7,860	9,500	9,000
Social Security	10,632	10,976	10,371	11,250	14,717	14,717
Retirement	16,204	17,575	19,981	22,929	29,839	31,858
Workers Compensation	3,919	3,390	7,079	7,018	6,090	6,090
Health Insurance	36,060	36,770	33,703	32,332	45,695	45,695
Dental	1,576	1,702	-	1,845	2,500	2,750
Vision	257	277	-	301	500	500
ARC - Retiree Health Plan	-	-	-	-	-	202.244
Salary and Wage Totals	215,627	222,268	218,783	235,758	291,722	303,044
New Positions	_					
New Position Total		<u>-</u>				-
New I Osition Total			_			
Equipment Maintenance	596	282	579	80	700	700
Professional	47,391	49,349	45,870	51,115	50,098	50,098
Equipment Rental	-	-	-	-	10,000	
Copier Click Charges	1,502	752	638	552	1,000	1,000
Schools/Seminar/Training	-	-	-	-	-	1,000
Building/Grounds Maintenance	23,322	13,805	24,500	17,685	25,000	22,500
Gas and Fuel Oil	2,088	2,424	3,702	4,111	4,150	4,150
Electricity	25,443	30,784	29,333	33,017	28,000	31,000
Water/Sewer/Garbage	2,654	2,165	2,605	3,403	3,000	3,000
Safety Equipment (swim area)	5,670	125	231	418	1,000	1,000
Small Equipment	1,687	-	2,203	2,037	2,000	2,000
Operational	10,377	8,360	10,439	9,214	12,000	15,000
Food	191	188	-	4.057	200	200
IT Replacement/Software Uniforms/Clothing	507	706	1 760	1,057 760	500 2,250	500
Concessions	1,677 3,403	4,538	1,762 4,392	4,831	5,000	2,250 6,000
Concessions	3,403	4,330	4,392	4,031	3,000	0,000
Capital Expenditures Equipment	_	_	_	3,909	_	_
Building, Capital Expenditures	-	_	_	2,548	-	-
Vehicles, Capital Expenditures	2,155	-	8,345	_,0.0	-	-
General Gravel Use	1,541	-	2,758	289	5,000	2,500
Expenditure Total	130,204	113,478	137,357	135,026	149,898	142,898
Department Total	345,831	335,746	356,140	370,784	441,620	445,942
Dopartment Fotal	040,001	JJJ,1 40	330, I 4 0	310,104	441,020	770,572
						-1 1.000.
Cost to Serve Analysis	FY 2016	FY 2017	FY 2018	FY 2019	FY 2020	FY 2021
Percentage of Budget	0.82%	0.74%	0.72%	0.77%	0.88%	0.83%
Departmental Total Cost	345,831	335,746	356,140	370,784	441,620	445,942
Departmental Direct Revenue	134,584	158,930	161,961	159,938	150,000	140,000
Other Revenue	45,294	49,679	36,416	52,142	54,850	62,787
	,	,		,	.,,,,,,,,,	5=,. 5.
Cost in Tax Pollers	165.052	107 107	157 764	158,704	236,770	0/0 /55
Cost in Tax Dollars	165,953	127,137	157,764			243,155
Estimated Millage	0.33	0.25	0.30	0.30	0.44	0.44
Total Full Time Employees	4	4	4	4	5	5
Cost Per Employee	53,907	55,567	54,696	58,940	58,344	60,609
	,	,	,	,	,	20,000

Oconee County, South Carolina Human Resources (710) 2020-2021 Budget

	FY 2016	FY 2017	FY 2018	FY 2019	FY 2020	FY 2021 Admin
Description	Actual	Actual	Actual	Actual	Budget	Recommended
Salary and Wages	166,386	166,624	151,663	167,363	168,985	172,935
Pay Increase including Fringe						5,615
Overtime	288	156	310	303	500	500
Social Security	11,444	11,682	10,626	11,845	13,004	13,268
Retirement	18,187	19,325	20,483	24,409	26,450	28,721
Workers Compensation	344	560	1,151	1,151	876	903
Health Insurance	42,052	43,889	23,138	29,024	27,417	27,417
Dental	1,959	2,000	1,841	1,576	1,650	1,650
Vision	319	326	299	257	300	300
ARC - Retiree Health Plan	-	-	-	-	-	
Salary and Wage Totals	240,979	244,562	209,511	235,928	239,182	251,309
New Positions						
New Positions New Position Total	-	-	-	-	-	-
roduon rotui						
Travel	-	630	619	457	200	400
Professional	1,275	1,034	2,862	3,599	3,500	4,000
Telecommunications	600	660	720	720	720	750
Data Processing	24,995	24,995	16,663	-	17,000	-
Copies	1,547	1,563	1,394	1,500	3,000	2,000
Medical	42,929	44,644	40,644	53,556	45,000	50,000
Dues: Organizations	365	493	453	418	460	500
Staff Development	3,300	4,581	2,621	2,283	3,500	3,500
Safety Equipment	2,477	1,755	3,764	1,545	5,000	6,000
Small Equipment	3,848	847	135	339	1,250	1,000
Operational	4,674	6,166	5,899	2,638	6,000	3,000
Food	87	17	142	-	200	150
IT Replacement						
Equipment/Software	-	1,767	973	-	-	-
Periodicals	1,820	1,470	962	1,335	1,392	1,500
Vehicle Maintenance	164	47	77	-	-	-
Gasoline	190	145	43	74	-	-
Expenditure Total	88,271	90,814	77,972	68,464	87,222	72,800
Department Total	329,250	335,376	287,484	304,392	326,404	324,109
Cost to Serve Analysis	FY 2016	FY 2017	FY 2018	FY 2019	FY 2020	FY 2021
Cost to Serve Analysis Percentage of Budget	0.78%		0.58%		0.65%	FY 2021 0.60%
Departmental Total Cost	329,250	335,376	287,484	304,392	326,404	324,109
Departmental Direct Revenue	323,230	335,376	201,404	304,382	320,404	324, 109
Other Revenue	43,123	49,624	29,396	42,806	40,540	45,633
Other Meverine	40,120	43,024	23,330	42,000	40,040	45,033
Cost in Tax Dollars	286,127	285,752	258,088	261,586	285,864	278,476
Estimated Millage	0.57	0.55	0.49	0.49	0.53	0.51
Total Full Time Employees	4	4	3	3	3	3
Cost Per Employee	60,245	61,140	69,837	78,643	79,727	83,770
Cost Let Ellibiosee	00,240	01,140	09,037	10,043	13,121	63,770

Oconee County, South Carolina Information Technology (711) 2020-2021 Budget

	2020-2021 Budget										
Description	FY 2016 Actual	FY 2017 Actual	FY 2018 Actual	FY 2019 Actual	FY 2020 Budget	FY 2021 Admin Recommended					
Salary and Wages	205,161	212,648	282,699	235,402	271,986	305,690					
Pay Increase including Fringe	200,101	212,040	202,000	200,402	27 1,500	9,362					
Overtime						3,502					
Social Security	15,046	15,589	20,884	17.543	20,807	23,385					
Retirement	22,597	24,430	38,920	34,727	42,321	50,622					
Workers Compensation											
·	1,169 46.535	1,365	3,108	2,741	1,768	1,920 45.695					
Health Insurance	.,	48,411	39,075	42,591	45,695	.,					
Dental	2,101	2,101	2,626	2,141	2,750	2,750					
Vision	342	342	428	349	500	500					
ARC - Retiree Health Plan			-								
Salary and Wage Totals	292,951	304,886	387,740	335,494	385,827	439,924					
New Position											
Deputy IT Director (6 Months Funding)	_		_	_	_	50,000					
New Position Total	-	-	-	-	-	50,000					
Facility and Market and an artist and a second	00.5-:	0.1===	70.5:-	40.45:-	7- 6						
Equipment Maintenance	83,384	64,766	72,210	134,313	75,000	57,000					
Equipment Maintenance - Cybersecurity	_	_	_	_	_	38,000					
Equipment Maintenance - GIS	53,130	51,475	52,390	50.000	59,000	52.500					
Professional	18,985	31,789	22,414	31,491	30,000	30.000					
Professional - GIS	55,500	6,000	6,000	6,000	10,000	25,000					
Professional-Website	- 55,500	0,000	20,000	20,000	24,000	24,000					
Equipment - Leased/Rented	_	40.630	20,000	40,630	40,700	40,700					
Telecommunications	70,523	73,467	149,692	144,561	148,000	148,000					
			,								
Data Processing	62,656	54,843	8,367	9,433	52,800	11,000					
Data Processing - Cybersecurity	-	-		-	-	49,000					
Copier Click Charges	91	390	544	586	300	500					
Dues: Organizations	-	-	100	-	300	300					
Staff Development	2,988	-	3,349	1,905	5,000	3,500					
Building and Grounds Maint	-	-	1,863	-	-						
Small Equipment	7,539	3,072	-	43,918	10,000	10,000					
Small Equipment - GIS	-	-	-	-	1,500	1,000					
Operational	1,004	2,459	3,199	3,234	3,500	3,500					
Food	-	-	-	-	-	-					
IT Replacement EQ/Software (All	7.064	0.574	27 677	43.935	45.000	45.000					
Dept)	7,064	2,574	37,677	.,	45,000	45,000					
Clothing/Uniforms Capital IT Equipment/Software-	-	-	490	-	-						
Cybersecurity	71.727	49.916	_	15.897	_	50,000					
Vehicles/Equipment, Capital	,	/		.,							
Expenditures	-	-	-	-	-						
Vehicle Maintenance	1,853	1,468	311	1,016	1,500	1,500					
Gasoline	3,508	3,898	1,464	1,879	3,500	2,500					
Expenditure Total	439,952	386,747	380,071	548,798	510,100	593,000					
Department Total	732,903	691,633	767,811	884,292	895,927	1,082,924					
Cost to Serve Analysis	FY 2016	FY 2017	FY 2018	FY 2019	FY 2020	FY 2021					
Percentage of Budget	1.74%	1.53%	1.54%	1.84%	1.79%	2.00%					
Departmental Total Cost	732,903	691,633	767,811	884,292	895,927	1,082,924					
Departmental Direct Revenue	-	-	-	-	-						
Other Revenue	95,990	102,338	78,510	124,356	111,276	152,471					
Cost in Tax Dollars	636,913	589,296	689,301	759,936	784,651	930,453					
Estimated Millage	1.28	1.14	1.32	1.41	1.46	1.70					
T E			-								
Total Full Time Employees	5	5	6	6	5	6					
Cost Per Employee	58,590	60,977	64,623	55,916	77,165	81,654					

Oconee County, South Carolina Legislative Delegation (706) 2020-2021 Budget

		O ZUZI D	aagot			
	FY 2016	FY 2017	FY 2018	FY 2019	FY 2020	FY 2021 Admin
Description	Actual	Actual	Actual	Actual	Budget	Recommended
Salary and Wages	52,600	52,565	52,305	53,351	55,485	55,485
Pay Increase including Fringe						1,899
Overtime	-	-	-	-	_	_
Social Security	3,815	3,814	3,818	3,977	4,245	4,245
Retirement	5,780	6,041	7,093	7,762	8,633	9,188
Workers Compensation	76	88	190	172	133	133
Health Insurance	11,241	11,380	7,839	9,756	9,139	9,139
Dental	525	525	525	525	500	550
Vision	62	62	62	62	100	100
ARC - Retiree Health Plan	-	-	-	-	-	-
Salary and Wage Totals	74,099	74,475	71,831	75,605	78,235	80,739
New Positions	-	-	-	-	-	-
New Position Total	-	-	-	-	-	-
Travel	462	578	861	498	800	750
Copier Click Charges	565	580	504	575	750	750
Rent	11,400	11,400	11,400	11,400	11,400	11,400
Small Equipment	-	-	-	-	500	500
Operational	1,782	1,986	1,699	1,070	1,800	1,500
Postage	400	400	400	-	400	200
Expenditure Total	14,609	14,944	14,864	13,543	15,650	15,100
Department Total	88,708	89,419	86,695	89,148	93,885	95,839
Cost to Serve Analysis	FY 2016	FY 2017	2018	2019	2020	FY 2021
Percentage of Budget	0.21%	0.20%	0.17%	0.19%	0.19%	0.18%
Departmental Total Cost	88,708	89,419	86,695	89,148	93,885	95,839
Departmental Direct Revenue	-	_	_	-	-	_
Other Revenue	11,618	13,231	8,865	12,537	11,661	13,494
Cost in Tax Dollars	77,090	76,188	77,831	76,611	82,224	82,345
Estimated Millage	0.15	0.15	0.15	0.14	0.15	0.15
_						
Total Full Time Employees	1	1	1	1	1	1
Cost Per Employee	74,099	74,475	71,831	75,605	78,235	80,739

Oconee County, South Carolina Library (206) 2020-2021 Budget

			J - 1			
	FY 2016	FY 2017	FY 2018	FY 2019	FY 2020	FY 2021 Admin
Description	Actual	Actual	Actual	Actual	Budget	Recommended
Salary and Wages	670,376	663,336	624,770	658,324	695,784	695,784
Pay Increase including Fringe						39,314
Overtime	-	86	196	194	_	_
Social Security	48,423	48,230	45,300	47,925	53,227	53,227
Retirement	73,585	76,859	83,332	95,591	108,264	115,222
Workers Compensation	1,902	3,176	7,423	7,979	4,118	4,118
Health Insurance					173,641	
	181,848	198,992	151,663	184,400		173,641
Dental	8,363	8,949	-	7,353	10,450	10,450
Vision	1,362	1,457	-	1,283	1,900	1,900
ARC - Retiree Health Plan	-	-	-	-	-	-
Salary and Wage Totals	985,859	1,001,085	912,684	1,003,049	1,047,384	1,093,656
New Positions includes Colomound						
New Positions includes Salary and Fringe						
Secretary III to Admin Assistant	-	-	-	-	1,800	
New Position Total	-	-	-	-	1,800	_
					,	
Travel	125	-	-	-	-	-
Equipment Maintenance	1,275	2,400	2,450	2,470	2,450	2,450
Professional	105,251	110,665	107,512	109,551	110,000	110,000
Equipment Rental	-	-	-	-	-	-
Telecommunications	912	913	913	836	1,000	1,000
Data Processing	27,505	27,500	27,468	27,685	27,716	28,000
Copier Click Charges	10,560	8,880	8,528	7,885	10,000	7,500
Advertising	700	658	692	450	700	-
Dues: Organizations	750	745	750	750	750	750
Staff Development	3,301	2,215	3,237	3,158	3,300	3,300
Commission Honoraria	900	900	900	900	900	900
Maintenance Buildings/Grounds	-	-	61	-	-	-
Building/Grounds Maintenance -						
Walhalla	9,948	6,279	4,458	6,510	7,000	7,000
Building/Grounds Maintenance - Seneca	10,799	2,849	3,524	5,743	3,600	3,600
Building/Grounds Maintenance -						
Westminster	2,430	3,377	1,952	1,844	2,500	2,000
Building/Grounds Maintenance - Salem	1,020	2,020	1,941	1,730	2,020	2,000
Electricity - Walhalla	26,404	24,770	23,863	30,045	27,000	30,000
Electricity - Seneca	14,842	16,301	14,992	14,093	17,000	17,000
Electricity - Westminster	14,175	13,111	15,502	13,678	15,500	15,500
Electricity - Salem	5,000	5,000	5,000	5,000	5,000	5,000

Oconee County, South Carolina Library (206) 2020-2021 Budget

	FY 2016	FY 2017	FY 2018	FY 2019	FY 2020	FY 2021 Admin
Description	Actual	Actual	Actual	Actual	Budget	Recommended
Water/Sewer/Garbage	24	62	-	-	-	-
Water/Sewer/Garbage - Walhalla	1,086	858	1,274	1,528	1,400	1,500
Water/Sewer/Garbage - Seneca	932	786	795	902	1,000	1,000
Water/Sewer/Garbage - Westminster	882	797	806	468	1,000	750
Small Equipment	4,112	2,696	2,800	4,750	2,800	3,000
Operational	9,048	14,267	14,526	7,310	8,000	7,500
Postage	528	724	882	450	1,000	500
Food	499	464	414	229	500	500
IT Replacement Equipment/Software	-	-	-	-	-	-
Books	80,763	84,891	94,506	83,095	86,000	86,000
Periodicals	16,000	20,000	19,999	21,630	22,200	22,500
Audio Visual	10,499	10,500	10,500	10,500	11,300	11,500
Buildings Capital Expenditures	-	-	-	-	-	-
Capital Expenditure, Land	-	27,722	-	-	-	-
Vehicles Capital Expenditures	-	-	-	-	-	-
Capital Expenditure, Paving	-	-	-	-	-	-
Vehicle Maintenance	958	533	709	1,211	1,500	1,500
Gasoline	1,818	1,882	2,349	2,324	2,500	2,500
Diesel	920	1,188	1,883	2,115	2,000	2,500
Expenditure Total	363,966	395,953	375,186	368,840	377,636	377,250
Department Total	1,349,825	1,397,038	1,287,870	1,371,889	1,426,820	1,470,906

Cost to Serve Analysis	FY 2016	FY 2017	FY 2018	FY 2019	FY 2020	FY 2021
Percentage of Budget	3.21%	3.10%	2.59%	2.86%	2.85%	2.72%
Departmental Total Cost	1,349,825	1,397,038	1,287,870	1,371,889	1,426,820	1,470,906
Departmental Direct Revenue	39,024	40,375	32,629	29,214	35,000	25,000
Other Revenue	176,789	206,713	131,686	192,925	177,214	207,098
Cost in Tax Dollars	1,134,012	1,149,949	1,123,555	1,149,750	1,214,606	1,238,808
Estimated Millage	2.28	2.22	2.15	2.14	2.26	2.26
Total Full Time Employees	18	19	19	19	19	19
Cost Per Employee	54,770	52,689	48,036	52,792	55,220	57,561

Description	FY 2016 Actual	FY 2017 Actual	FY 2018 Actual	FY 2019 Budget	FY 2020 Budget	FY 2020 Admin Recommended
Maintenance of Effort	1,349,825	1,369,316	1,287,870	1,371,889	1,426,820	1,470,906
				2,573	138,950	99,017
No one time capital is to be included in totals.						

Oconee County, South Carolina Magistrate (509) 2020-2021 Budget

	FY 2016	FY 2017	FY 2018	FY 2019	FY 2020	FY 2021 Admin
Description	Actual	Actual	Actual	Actual	Budget	Recommended
Salary and Wages	420,618	429.892	481,810	491,976	448,832	500,332
Pay Increase including Fringe	420,010	423,032	401,010	431,370	440,002	20,877
Overtime	1,638	232	918	566	1,500	1,500
Social Security	30,734	32,246	35,624	35,980	38,543	38,390
Retirement						
	52,556	57,604	73,315	79,553	74,048	90,310
Workers Compensation	3,004	3,821	6,116	4,353	6,296	6,292
Health Insurance	91,749	96,219	75,832	87,547	82,252	82,251
Dental	4,202	4,343	-	4,727	4,950	4,950
Vision	684	707	-	770	900	900
ARC - Retiree Health Plan	-	-	-	-	70.000	
2 Part Time Judges	-	-	-	-	70,000	
Salary and Wage Totals	605,185	625,064	673,615	705,472	727,321	745,802
New Positions includes salary and fringe						
Now Position Total	-	-	-	-	-	-
New Position Total	-	-	-	-	-	-
Travel	_	_	_	_	400	500
Equipment Maintenance	-	-	-	10	-	-
Court Expenditures	7,820	6,404	8,161	10,196	17,500	18,000
Equipment Rental	-	-	-	-	-	-
Telecommunications	493	725	600	1,090	720	-
Data Processing	25,000	25,000	25,295	25,000	25,000	25,000
Copier Click Charges	4,322	4,681	4,952	5,580	5,500	6,500
Rent	21,600	21,600	23,760	21,780	21,600	21,800
Dues: Organizations	510	510	610	255	800	750
Staff Development	2,793	875	4,817	1,406	3,000	6,000
Building/Grounds Maintenance	15,043	10,946	12,326	9,953	15,000	10,000
Gas and Fuel Oil - Walhalla	525	489	690	720	1,200	1,200
Electricity	9,560	9,191	8,444	11,277	12,500	12,500
	.,	-, -	-,	,	,	,,,,,
Water/Sewer/Garbage - Seneca	240	226	213	356	250	300
Small Equipment	3,396	1,906	139	376	3,500	3,000
Operational	4,287	5,214	5,578	5,179	5,500	5,000
Food	248	88	128	92	500	250
IT Replacement	F 000	4.000	0.004	0.005	F 000	
Equipment/Software Vehicles/Equipment, Capital	5,832	4,003	3,234	2,805	5,000	-
Expenditures	_	_	_	_	_	_
Vehicle Maintenance	136	284	138	389	1,500	1,500
Gasoline	1,367	1,473	1,408	795	2,800	2,500
Expenditure Total	103,172	93,615	100,493	97,259	122,270	114,800
Department Total	708,357	718,679	774,108	802,731	849,591	860,602
Cost to Serve Analysis	FY 2016		FY 2018			
Percentage of Budget	1.68%	1.59%	1.56%	1.67%	1.70%	1.59%
Departmental Total Cost	708,357	718,679	774,108	802,731	849,591	860,602
Departmental Direct Revenue	325,870	353,804	327,749	331,276	280,100	302,240
Other Revenue	92,775	106,340	79,154	112,886	105,521	121,169
C.ioi Novolido	02,770	100,040	70,10-7	,000	100,021	121,100
Cost in Tax Dollars	289,712	258,535	367,206	358,569	463,970	437,193
Estimated Millage	0.58	0.50	0.70	0.67	0.86	0.80
Total Full Time Employees	9	9	9	9	9	9
Cost Per Employee	67,243	69,452	74,846	78,386	80,813	82,867

Oconee County, South Carolina Non-Departmental (709) 2020-2021 Budget

	2020-2021 Budget										
Description	FY 2016 Actual	FY 2017 Actual	FY 2018 Actual	FY 2019 Actual	FY 2020 Budget	FY 2021 Admin Recommended					
<u> </u>					Buuget	Recommended					
Health Insurance	-	-	2,346,361	429,500	<u> </u>	<u>-</u>					
Retiree Health Stipen	-	-	-	-	41,000	180,000					
Community Safety	-	-	-	-	175,000	220,500					
Haalth Olimia at Dina Ctuant					FF 000	FF 000					
Health Clinic at Pine Street				-	55,000	55,000					
ARC for OPEB	-	2,168	2,474	-	-	-					
Professional (Payroll											
Breach 11/2014)	27,395	215,282	10,392	6,156	<u> </u>	-					
Mail Machine	12,523	15,096	2,847	4,594	5,000	5,000					
Telecommunications	145,708	156,540	152,550	125,496	180,000	180,000					
P & L Insurance	725,106	738,739	756,419	834,958	1,200,000	1,200,000					
Unemployment	715	6,891	31,390	7,881	10,000	10,000					
Electricity	4,687	_	_	_	_	_					
	1,007	_		4.060	215 000	225 000					
Advertising	-	-	-	4,060	215,000	225,000					
Quarterly Shred	-	-	-	-	7,500	7,500					
Non Capital Equipment		-	47,085	2,497	-						
Operational	623	932	_	443	_	-					
Postage	79.675	70.648	71,375	91.032	91,000	91,000					
. colage	- 7	-,		. ,	· · · · · · · · · · · · · · · · · · ·	,					
	996,432	1,206,296	3,420,893	1,506,617	1,979,500	2,174,000					
		Debt S	Service								
Principal Payment - 2013											
Capital Lease Purchase											
09/01/2015 payoff 9/1/2017	497,708	1,014,340	_	_	_	-					
Interest Payment - 2013	,	.,,									
Capital Lease Purchase,											
10/01/2015 payoff											
10/01/2016	19,084	16,828	_	_	_	_					
Principal Payment - 2011	10,004	10,020									
Capital Lease Purchase	332,440	_	_	_	_	_					
Interest Payment - 2011	002,110										
Capital Lease Purchase	4,920	_	_	_	_	_					
2015 Lease-Principal	1,020										
Payoff 10/01/2020											
\$4,200,000 Last Payment											
FY 20/21 10/01/2020											
\$866,278.65	_	814,897	826,481	839,540	852,840	866,279					
2015 Lease-Interest Payoff											
10/01/2020 \$4,200,000	-	65,070	53,485	40,426	27,162	13,687					
Principal Payment - 2018											
BB&T Capital Lease Last											
Payment FY 23/24											
06/01/2024 \$365,000	-										
Interest Payment - 2018		-	-	55,306	57,968	59,765					
		-	-	55,306	57,968	59,765					
BB&T Capital Lease		-	-	55,306	57,968	59,765					
-	_	-	-	55,306 12,222	57,968 9,560	59,765 7,763					
BB&T Capital Lease	-	-	-	·	·						
BB&T Capital Lease Purchase Issuance Cost - 2018 Capital Lease Purchase		-	20,000	·	·						
BB&T Capital Lease Purchase Issuance Cost - 2018 Capital Lease Purchase 2019 Lease - Principal	-	-	20,000	·	·						
BB&T Capital Lease Purchase Issuance Cost - 2018 Capital Lease Purchase 2019 Lease - Principal BB&T Payoff 11/22/2024	-		20,000	·	·						
BB&T Capital Lease Purchase Issuance Cost - 2018 Capital Lease Purchase 2019 Lease - Principal	-	-	20,000	·	·						
BB&T Capital Lease Purchase Issuance Cost - 2018 Capital Lease Purchase 2019 Lease - Principal BB&T Payoff 11/22/2024 2.2M	-	-	20,000	·	·	7,763 - 422,833					
BB&T Capital Lease Purchase Issuance Cost - 2018 Capital Lease Purchase 2019 Lease - Principal BB&T Payoff 11/22/2024 2.2M 2019 Lease - Interest BB&T	-	-	20,000	·	·	7,763					
BB&T Capital Lease Purchase Issuance Cost - 2018 Capital Lease Purchase 2019 Lease - Principal BB&T Payoff 11/22/2024 2.2M 2019 Lease - Interest BB&T TCTC Interest (Pendleton	-	-	- 20,000 - -	·	·	7,763 - 422,833					
BB&T Capital Lease Purchase Issuance Cost - 2018 Capital Lease Purchase 2019 Lease - Principal BB&T Payoff 11/22/2024 2.2M 2019 Lease - Interest BB&T TCTC Interest (Pendleton Campus)	-	-	-	12,222	9,560	7,763 - 422,833 43,780					
BB&T Capital Lease Purchase Issuance Cost - 2018 Capital Lease Purchase 2019 Lease - Principal BB&T Payoff 11/22/2024 2.2M 2019 Lease - Interest BB&T TCTC Interest (Pendleton	- - - 854,152	- - - - 1,911,135	20,000	·	·	7,763 - 422,833 43,780					
BB&T Capital Lease Purchase Issuance Cost - 2018 Capital Lease Purchase 2019 Lease - Principal BB&T Payoff 11/22/2024 2.2M 2019 Lease - Interest BB&T TCTC Interest (Pendleton Campus)			- - - 899,966	12,222	9,560 - - - - - 947,530	7,763 - 422,833 43,780 - 1,414,107					
BB&T Capital Lease Purchase Issuance Cost - 2018 Capital Lease Purchase 2019 Lease - Principal BB&T Payoff 11/22/2024 2.2M 2019 Lease - Interest BB&T TCTC Interest (Pendleton Campus) Expenditure Total		- - - 1,911,135 3,117,431	-	12,222	9,560	7,763 - 422,833 43,780					
BB&T Capital Lease Purchase Issuance Cost - 2018 Capital Lease Purchase 2019 Lease - Principal BB&T Payoff 11/22/2024 2.2M 2019 Lease - Interest BB&T TCTC Interest (Pendleton Campus) Expenditure Total Department Total	1,850,584	3,117,431	899,966 4,320,859	12,222 - - 947,494 2,454,111	9,560 - - - - 947,530 2,927,030	7,763 - 422,833 43,780 - 1,414,107 3,588,107					
BB&T Capital Lease Purchase Issuance Cost - 2018 Capital Lease Purchase 2019 Lease - Principal BB&T Payoff 11/22/2024 2.2M 2019 Lease - Interest BB&T TCTC Interest (Pendleton Campus) Expenditure Total			- - - 899,966	12,222	9,560 - - - - - 947,530	7,763 - 422,833 43,780 - 1,414,107					
BB&T Capital Lease Purchase Issuance Cost - 2018 Capital Lease Purchase 2019 Lease - Principal BB&T Payoff 11/22/2024 2.2M 2019 Lease - Interest BB&T TCTC Interest (Pendleton Campus) Expenditure Total Department Total	1,850,584	3,117,431	899,966 4,320,859	12,222 - - 947,494 2,454,111	9,560 - - - - 947,530 2,927,030	7,763 - 422,833 43,780 - 1,414,107 3,588,107					
BB&T Capital Lease Purchase Issuance Cost - 2018 Capital Lease Purchase 2019 Lease - Principal BB&T Payoff 11/22/2024 2.2M 2019 Lease - Interest BB&T TCTC Interest (Pendleton Campus) Expenditure Total Department Total Cost to Serve Analysis Percentage of Budget	1,850,584 FY 2016 4.40%	3,117,431 FY 2017 6.91%	899,966 4,320,859 FY 2018 8.69%	12,222 - 947,494 2,454,111 FY 2019 5.11%	9,560 - - - 947,530 2,927,030 FY 2020 5.86%	7,763 422,833 43,780 - 1,414,107 3,588,107 FY 2021 6.64%					
BB&T Capital Lease Purchase Issuance Cost - 2018 Capital Lease Purchase 2019 Lease - Principal BB&T Payoff 11/22/2024 2.2M 2019 Lease - Interest BB&T TCTC Interest (Pendleton Campus) Expenditure Total Department Total Cost to Serve Analysis Percentage of Budget Departmental Total Cost	1,850,584 FY 2016	3,117,431 FY 2017	899,966 4,320,859 FY 2018	12,222 - 947,494 2,454,111 FY 2019	9,560 - - - - 947,530 2,927,030 FY 2020	7,763 - 422,833 43,780 - 1,414,107 3,588,107					
BB&T Capital Lease Purchase Issuance Cost - 2018 Capital Lease Purchase 2019 Lease - Principal BB&T Payoff 11/22/2024 2.2M 2019 Lease - Interest BB&T TCTC Interest (Pendleton Campus) Expenditure Total Department Total Cost to Serve Analysis Percentage of Budget Departmental Total Cost Revenue	FY 2016 4.40% 1,850,584	3,117,431 FY 2017 6.91% 3,117,431	899,966 4,320,859 FY 2018 8.69% 4,320,859	947,494 2,454,111 FY 2019 5.11% 2,454,111	9,560 - - 947,530 2,927,030 FY 2020 5.86% 2,927,030	7,763 422,833 43,780 - 1,414,107 3,588,107 FY 2021 6,64% 3,588,107					
BB&T Capital Lease Purchase Issuance Cost - 2018 Capital Lease Purchase 2019 Lease - Principal BB&T Payoff 11/22/2024 2.2M 2019 Lease - Interest BB&T TCTC Interest (Pendleton Campus) Expenditure Total Department Total Cost to Serve Analysis Percentage of Budget Departmental Total Cost	1,850,584 FY 2016 4.40%	3,117,431 FY 2017 6.91%	899,966 4,320,859 FY 2018 8.69%	12,222 - 947,494 2,454,111 FY 2019 5.11%	9,560 - - - 947,530 2,927,030 FY 2020 5.86%	7,763 422,833 43,780 - 1,414,107 3,588,107 FY 2021 6.64%					
BB&T Capital Lease Purchase Issuance Cost - 2018 Capital Lease Purchase 2019 Lease - Principal BB&T Payoff 11/22/2024 2.2M 2019 Lease - Interest BB&T TCTC Interest (Pendleton Campus) Expenditure Total Department Total Cost to Serve Analysis Percentage of Budget Departmental Total Cost Revenue	FY 2016 4.40% 1,850,584	3,117,431 FY 2017 6.91% 3,117,431	899,966 4,320,859 FY 2018 8.69% 4,320,859	947,494 2,454,111 FY 2019 5.11% 2,454,111	9,560 - - 947,530 2,927,030 FY 2020 5.86% 2,927,030	7,763 422,833 43,780 - 1,414,107 3,588,107 FY 2021 6,64% 3,588,107					
BB&T Capital Lease Purchase Issuance Cost - 2018 Capital Lease Purchase 2019 Lease - Principal BB&T Payoff 11/22/2024 2.2M 2019 Lease - Interest BB&T TCTC Interest (Pendleton Campus) Expenditure Total Department Total Cost to Serve Analysis Percentage of Budget Departmental Total Cost Revenue Other Revenue	1,850,584 FY 2016 4.40% 1,850,584 - 242,375	FY 2017 6.91% 3,117,431 - 461,272	899,966 4,320,859 FY 2018 8.69% 4,320,859 - 441,813	947,494 2,454,111 FY 2019 5.11% 2,454,111	9,560 - - 947,530 2,927,030 FY 2020 5.86% 2,927,030 - 363,543	7,763 - 422,833 43,780 - 1,414,107 3,588,107 FY 2021 6.64% 3,588,107 - 505,191					
BB&T Capital Lease Purchase Issuance Cost - 2018 Capital Lease Purchase 2019 Lease - Principal BB&T Payoff 11/22/2024 2.2M 2019 Lease - Interest BB&T TCTC Interest (Pendleton Campus) Expenditure Total Department Total Cost to Serve Analysis Percentage of Budget Departmental Total Cost Revenue Other Revenue Cost in Tax Dollars	1,850,584 FY 2016 4.40% 1,850,584 - 242,375 1,608,209	3,117,431 FY 2017 6.91% 3,117,431 - 461,272 2,656,159	899,966 4,320,859 FY 2018 8.69% 4,320,859 - 441,813 3,879,045	947,494 2,454,111 FY 2019 5.11% 2,454,111 - 345,116 2,108,995	9,560 947,530 2,927,030 FY 2020 5.86% 2,927,030 - 363,543 2,563,487	7,763 - 422,833 43,780 - 1,414,107 3,588,107 FY 2021 6.64% 3,588,107 - 505,191 3,082,916					
BB&T Capital Lease Purchase Issuance Cost - 2018 Capital Lease Purchase 2019 Lease - Principal BB&T Payoff 11/22/2024 2.2M 2019 Lease - Interest BB&T TCTC Interest (Pendleton Campus) Expenditure Total Department Total Cost to Serve Analysis Percentage of Budget Departmental Total Cost Revenue Other Revenue	1,850,584 FY 2016 4.40% 1,850,584 - 242,375	FY 2017 6.91% 3,117,431 - 461,272	899,966 4,320,859 FY 2018 8.69% 4,320,859 - 441,813	947,494 2,454,111 FY 2019 5.11% 2,454,111	9,560 - - 947,530 2,927,030 FY 2020 5.86% 2,927,030 - 363,543	7,763 - 422,833 43,780 - 1,414,107 3,588,107 FY 2021 6.64% 3,588,107 - 505,191					
BB&T Capital Lease Purchase Issuance Cost - 2018 Capital Lease Purchase 2019 Lease - Principal BB&T Payoff 11/22/2024 2.2M 2019 Lease - Interest BB&T TCTC Interest (Pendleton Campus) Expenditure Total Department Total Cost to Serve Analysis Percentage of Budget Departmental Total Cost Revenue Other Revenue Cost in Tax Dollars	1,850,584 FY 2016 4.40% 1,850,584 - 242,375 1,608,209	3,117,431 FY 2017 6.91% 3,117,431 - 461,272 2,656,159	899,966 4,320,859 FY 2018 8.69% 4,320,859 - 441,813 3,879,045	947,494 2,454,111 FY 2019 5.11% 2,454,111 - 345,116 2,108,995	9,560 947,530 2,927,030 FY 2020 5.86% 2,927,030 - 363,543 2,563,487	7,763 - 422,833 43,780 - 1,414,107 3,588,107 FY 2021 6.64% 3,588,107 - 505,191 3,082,916					
BB&T Capital Lease Purchase Issuance Cost - 2018 Capital Lease Purchase 2019 Lease - Principal BB&T Payoff 11/22/2024 2.2M 2019 Lease - Interest BB&T TCTC Interest (Pendleton Campus) Expenditure Total Department Total Cost to Serve Analysis Percentage of Budget Departmental Total Cost Revenue Other Revenue Cost in Tax Dollars	1,850,584 FY 2016 4.40% 1,850,584 - 242,375 1,608,209	3,117,431 FY 2017 6.91% 3,117,431 - 461,272 2,656,159	899,966 4,320,859 FY 2018 8.69% 4,320,859 - 441,813	947,494 2,454,111 FY 2019 5.11% 2,454,111 - 345,116 2,108,995	9,560 947,530 2,927,030 FY 2020 5.86% 2,927,030 - 363,543 2,563,487	7,763 - 422,833 43,780 - 1,414,107 3,588,107 FY 2021 6.64% 3,588,107 - 505,191 3,082,916					
BB&T Capital Lease Purchase Issuance Cost - 2018 Capital Lease Purchase 2019 Lease - Principal BB&T Payoff 11/22/2024 2.2M 2019 Lease - Interest BB&T TCTC Interest (Pendleton Campus) Expenditure Total Department Total Cost to Serve Analysis Percentage of Budget Departmental Total Cost Revenue Other Revenue Cost in Tax Dollars Estimated Millage	FY 2016 4.40% 1,850,584 - 242,375 1,608,209 3.23	3,117,431 FY 2017 6.91% 3,117,431 - 461,272 2,656,159 5.12	899,966 4,320,859 FY 2018 8.69% 4,320,859 - 441,813 3,879,045 7.41	947,494 2,454,111 FY 2019 5.11% 2,454,111 - 345,116 2,108,995 3.92	9,560 947,530 2,927,030 FY 2020 5.86% 2,927,030 - 363,543 2,563,487 4.77	7,763 - 422,833 43,780 - 1,414,107 3,588,107 FY 2021 6.64% 3,588,107 - 505,191 3,082,916					

Oconee County, South Carolina Parks, Recreation, and Tourism (202) 2020-2021 Budget

	2020-2021 Budget								
Description	FY 2016 Actual	FY 2017 Actual	FY 2018 Actual	FY 2019 Actual	FY 2020 Budget	FY 2021 Admin Recommended			
Salary and Wages	173,683	120,754	149,734	156,029	287,120	287,123			
Pay Increase including Fringe	110,000	120,101	1 10,101	100,020	201,120	9,465			
Overtime	-	269	1,635	1,757	_	-			
Social Security	12,001	8,150	10,560	11,027	21,965	21,695			
Retirement	18,719	14,164	22,906	23,047	44,676	47,548			
Workers Compensation	3,365	2,552	7,732	7,616	6,797	6,797			
Health Insurance	34,544	34,054	42,128	29,993	45,695	45,695			
Dental	2,424	2,626	- 12,120	2,626	2,750	2,750			
Vision	395	428	_	427	500	500			
ARC - Retiree Health Plan	333	720	_	721	300	300			
Salary and Wage Totals	245,131	182,997	234,695	232,522	409,503	421,573			
Salary and wage rotals	243,131	102,331	234,033	232,322	409,303	421,373			
New Positions includes Salary and Fringe									
Non-Basidian Tatal	-	-	-	-	-	-			
New Position Total	-	-	-	-	-	-			
Arts and Historical - Oconee Heritage Center	_	_	_	_	_	_			
Professional	_	_	600	_	_	-			
Professional - High Falls	_	-	-	_	_	_			
Professional - South Cove	-	-	-	-	-	-			
Professional - Chau Ram	-	-	-	-	-	-			
Copier Click Charges	-	1,755	2,205	1,642	1,500	1,850			
Advertising	5,057	4,714	6,661	3,198	-	-			
Dues: Organizations	490	1,100	995	1,000	1,175	1,175			
Staff Development	6,292	5,352	6,681	6,676	7,000	7,000			
Commission Honoraria	1,400	700	700	700	700	700			
Recreational Grants	-	-	-	-	-	-			
Recreation - District 1	10,000	22,500	10,000	10,000	30,000	30,000			
Recreation - District 2	10,000	10,000	22,500	10,000	30,000	30,000			
Recreation - District 3	10,000	10,000	10,000	10,000	30,000	30,000			
Recreation - District 4	22,500	10,000	10,000	10,000	30,000	30,000			
Recreation - District 5	10,000	10,000	10,000	22,500	30,000	30,000			
Maintenance Buildings/Grounds	30,000	135	-	-		-			
Electricity - Fairplay Rec Area	1,170	1,070	1,071	949	1,400	1,400			
Electricity - Lawrence Br. Rec Area	821	756	802	508	1,000	1,000			
Electricity - Mullins Ford Landing	1,357	1,113	983	1,330	1,500	1,500			
Water/Sewer - Fairplay Rec Area	906	509	533	539	600	600			
Water/Sewer-Lawrence Bridge Rec	393	302	913	359	600	600			
Safety Equipment	1,855	2,397	2,083	2,696	3,050	3,050			
Small Equipment	3,875	719	933	925	1,000	1,000			
Operational	3,219	1,971	2,841	3,895	4,000	4,000			
Postage	-	-	_	_	-	-			

Oconee County, South Carolina Parks, Recreation, and Tourism (202) 2020-2021 Budget

	FY 2016	FY 2017	FY 2018	FY 2019	FY 2020	FY 2021 Admin
Description	Actual	Actual	Actual	Actual	Budget	Recommended
Food	116	180	605	197	200	500
Uniforms/Clothing	262	347	355	335	400	400
Magazines/Newspapers	-	-	-	130		
General Gravel Use	3,257	3,791	3,649	295	4,000	4,000
Equipment, Capital Expenditures	-	-	-	-	-	-
Capital IT Equip/Software	-	-	-	-	-	-
Vehicles/Equipment, Capital						
Expenditures	-	25,741	-	-	-	-
Vehicle Maintenance	18,783	8,317	16,455	13,821	13,000	13,000
Gasoline	16,762	13,477	17,826	17,104	20,000	20,000
Diesel	616	584	1,083	712	1,100	1,100
Arts and Historical Commission	7,200	5,780	7,499	7,500	7,500	7,500
Mountain Lakes Convention and						
Visitors Bureau	85,000	85,000	85,000	85,000	85,000	85,000
Foothills YMCA	2,500	2,500	2,500	2,500	2,500	2,500
Oconee Heritage Center Museum	-	30,750	30,000	30,000	35,000	35,000
SC National Heritage Corridor	-	-	-	-	-	-
Miscellaneous Grant Match	3,453	-	-	5,316	5,000	5,000
Expenditure Total	257,284	261,560	255,473	249,827	347,225	347,875
Department Total	502,415	444,557	490,168	482,349	756,728	769,448

Cost to Serve Analysis	FY 2016	FY 2017	FY 2018	FY 2019	FY 2020	FY 2021
Percentage of Budget	1.19%	0.99%	0.99%	1.01%	1.51%	1.42%
Departmental Total Cost	502,415	444,557	490,168	482,349	756,728	769,448
Departmental Direct Revenue	21,532	12,381	15,608	17,107	13,400	16,700
Other Revenue	65,802	65,779	50,120	67,832	93,987	108,335
Cost in Tax Dollars	415,081	366,397	424,439	397,410	649,341	644,413
Estimated Millage	0.83	0.71	0.81	0.74	1.21	1.18
Total Full Time Employees	5	5	5	5	5	5
Cost Per Employee	49,026	36,599	46,939	46,504	81,901	84,315

Oconee County, South Carolina Planning Department (712) 2020-2021 Budget

PY 2016			2020-202				
Description							
Salary and Wages - - 70,211 140,184 173,150 7,58	Description						
Pay Increase including Fringe	·	Actual					
Overtime	Salary and Wages	-	-	-	70,211	140,184	1/3,150
Overtime	Pay Increase including Fringe						7.580
Social Security		_	_	_	37	500	
Retirement		_	_	_			
Workers Compensation	·	-	_	-		· · · · · ·	
Health Insurance		_	_	_	-,		-,
Dental		-	_	-			
Vision	Dental	-	_	-			
ARC - Retiree Health Plan Salary and Wage Totals - 100,558 205,572 266,743	Vision	-	_	-			
New Positions includes salary and fringe	ARC - Retiree Health Plan	_	_	-	-	-	
New Position Total	Salary and Wage Totals	-	-	-	100,558	205,572	266,743
New Position Total	Now Positions includes salary						
New Position Total	-						
Travel			-	-	-	-	=
Professional - - 600 50,000 35,000 Data Processing - - - 5,000 - Copies - - - 1,200 1,500 Advertising - - - - - - Dues: Organizations - - - 1,200 1,500 Staff Development - - - 1,500 5,000 Commission Honoraria - - - 6,000 6,000 Safety Equipment - - - - 1,200 Small Equipment - - - - 2,500 Operational - - - - - 2,500 Operational - - - - - 500 IT Replacement Equipment/Software - - - - 500 Uniforms/Clothing - - - - - </td <th>New Position Total</th> <td>-</td> <td>-</td> <td>-</td> <td>-</td> <td>-</td> <td>-</td>	New Position Total	-	-	-	-	-	-
Professional - - 600 50,000 35,000 Data Processing - - - 5,000 - Copies - - - 1,200 1,500 Advertising - - - - - - Dues: Organizations - - - 1,200 1,500 Staff Development - - - 1,500 5,000 Commission Honoraria - - - 6,000 6,000 Safety Equipment - - - - 1,200 Small Equipment - - - - 2,500 Operational - - - - - 2,500 Operational - - - - - 500 IT Replacement Equipment/Software - - - - 500 Uniforms/Clothing - - - - - </td <th>Traval</th> <td></td> <td></td> <td></td> <td></td> <td></td> <td></td>	Traval						
Data Processing	110111		-		600	50,000	35,000
Copies		-	-	_	000		33,000
Advertising		-	-	-	-		1 500
Dues: Organizations	•			-	-	1,200	1,500
Staff Development - - - 1,500 5,000 Commission Honoraria - - - 6,000 6,000 Safety Equipment - - - - - 1,200 Small Equipment - - - - - 2,500 Operational - - - - - - 2,500 Operational - - - - - - 2,500 Operational - - - - - - 500 IT Replacement - - - - - - 500 Uniforms/Clothing -<				-		1 200	1 500
Commission Honoraria - - - 6,000 6,000 Safety Equipment - - - - 1,200 Small Equipment - - - - 2,500 Operational - - - - 3,500 4,500 Food - - - - 500 17,500 17,000 <td< td=""><th></th><td></td><td></td><td></td><td></td><td>· · · · · ·</td><td></td></td<>						· · · · · ·	
Safety Equipment - - - - 1,200 Small Equipment - - - - 2,500 Operational - - - - 3,500 4,500 Food - - - - - 500 IT Replacement Equipment/Software - - - - - 3,000 Uniforms/Clothing - - - - - - 500 Vehicle Capital Expenditure - <th>•</th> <td></td> <td></td> <td></td> <td></td> <td></td> <td></td>	•						
Small Equipment - - - - 2,500 Operational - - - 3,500 4,500 Food - - - - 500 IT Replacement Equipment/Software - - - - 3,000 Uniforms/Clothing - - - - - 500 Vehicle Capital Expenditure - - - - - - - Vehicle Maintenance - - - - 1,000 1,500 Gasoline - - - - 500 1,000 Expenditure Total - - - 600 69,900 63,700 Department Total - - - 101,158 275,472 330,443 Cost to Serve Analysis FY 2016 FY 2017 FY 2018 FY 2019 FY 2020 FY 2021 Percentage of Budget 0.00% 0.00% 0.00%					-	6,000	
Operational - - - - 3,500 4,500 Food - - - - - 500 IT Replacement Equipment/Software - - - - - 3,000 Uniforms/Clothing - - - - - - 500 Vehicle Capital Expenditure - - - - - - - - - Vehicle Maintenance - <th></th> <td></td> <td></td> <td></td> <td>-</td> <td>-</td> <td></td>					-	-	
Food						2 500	
TReplacement Equipment/Software					-	3,300	
Equipment/Software		-	-	-	-	-	500
Vehicle Capital Expenditure -<		-	-	-	-	=.	3,000
Vehicle Maintenance - - - - 1,000 1,500 Gasoline - - - - 500 1,000 Expenditure Total - - - 600 69,900 63,700 Department Total - - 101,158 275,472 330,443 Cost to Serve Analysis FY 2016 FY 2017 FY 2018 FY 2019 FY 2020 FY 2021 Percentage of Budget 0.00% 0.00% 0.00% 0.20% 0.55% 0.61% Departmental Total Cost - - - 101,158 275,472 330,443 Departmental Direct Revenue - - - - - - - Other Revenue -	Uniforms/Clothing	-	-	-	-	-	500
Gasoline	Vehicle Capital Expenditure	-	-	-	-	-	-
Expenditure Total	Vehicle Maintenance	-	-	-	-	1,000	1,500
Cost to Serve Analysis FY 2016 FY 2017 FY 2018 FY 2019 FY 2020 FY 2021	Gasoline	-	-	-	-	500	1,000
Cost to Serve Analysis FY 2016 FY 2017 FY 2018 FY 2019 FY 2020 FY 2021 Percentage of Budget 0.00% 0.00% 0.00% 0.20% 0.55% 0.61% Departmental Total Cost - - - 101,158 275,472 330,443 Departmental Direct Revenue - - - - - - - Other Revenue - - - 12,564 41,927 - Cost in Tax Dollars - - - 88,594 233,545 330,443 Estimated Millage 0.00 0.00 0.00 0.18 0.47 0.66 Total Full Time Employees - - - - 3 4	P	-	-	-	600	69,900	63,700
Percentage of Budget 0.00% 0.00% 0.20% 0.55% 0.61% Departmental Total Cost - - - 101,158 275,472 330,443 Departmental Direct Revenue - <th< th=""><th>Department Total</th><th>-</th><th>-</th><th>-</th><th>101,158</th><th>275,472</th><th>330,443</th></th<>	Department Total	-	-	-	101,158	275,472	330,443
Departmental Total Cost - - - 101,158 275,472 330,443 Departmental Direct Revenue -	Cost to Serve Analysis	FY 2016	FY 2017	FY 2018	FY 2019	FY 2020	FY 2021
Departmental Total Cost - - - 101,158 275,472 330,443 Departmental Direct Revenue -	Percentage of Budget	0.00%	0.00%	0.00%	0.20%	0.55%	0.61%
Departmental Direct Revenue -<	Departmental Total Cost	-	-	-	101,158	275,472	330,443
Cost in Tax Dollars - - - 88,594 233,545 330,443 Estimated Millage 0.00 0.00 0.18 0.47 0.66 Total Full Time Employees - - - 3 4	Departmental Direct Revenue	-	-	-	-	-	-
Estimated Millage 0.00 0.00 0.00 0.18 0.47 0.66 Total Full Time Employees - - - - 3 4	Other Revenue	-	-	_	12,564	41,927	-
Estimated Millage 0.00 0.00 0.00 0.18 0.47 0.66 Total Full Time Employees - - - - 3 4							
Total Full Time Employees 3 4							
	Estimated Millage	0.00	0.00	0.00	0.18	0.47	0.66
Cost Per Employee 68,524 66,686	Total Full Time Employees	-	-		-	3	4
	Cost Per Employee	-	-	-	-	68,524	66,686

Oconee County, South Carolina Probate Court (502) 2020-2021 Budget

	FY 2016	FY 2017	FY 2018	FY 2019	FY 2020	FY 2021 Admin
Description	Actual	Actual	Actual	Actual	Budget	Recommended
Salary and Wages	240,761	219,411	214,683	217,153	219,074	220,168
Pay Increase including Fringe	210,701	210,111	214,000	217,100	210,074	9,362
Overtime	27	116	207	010	500	
		116	297	919		500
Social Security	16,943	15,720	15,577	15,751	16,797	16,881
Retirement	25,889	25,174	29,287	31,807	34,166	36,543
Workers Compensation	1,088	840	2,646	2,379	1,839	1,842
Health Insurance	65,752	65,343	42,128	45,692	45,695	45,695
Dental	3,050	2,969	-	2,467	2,750	2,750
Vision	497	467	_	402	500	500
ARC - Retiree Health Plan	401	407		702	300	300
Salary and Wage Totals	354,007	330,040	304,618	316,570	321,321	334,241
Salary and wage rotals	334,007	330,040	304,010	310,370	321,321	334,241
New Positions	-	-	-	-	-	-
New Position Total	-	-	-	-	-	-
Travel	-	162	-	-	-	-
Equipment Maintenance	2,400	2,400	2,400	2,400	2,400	2,400
Professional	6,144	633	3,239	6,855	-	-
Court Expenditures	8,847	8,348	9,400	21,809	15,000	20,000
Equipment Rental	-	-	-	-	-	-
Telecommunications	675	-	-	450	900	-
Data Processing Copier Click Charges	2 022	2 220	2 724	2.005	3,600	2 500
Dues: Organizations	3,022 235	3,229 335	2,724 335	2,805 410	450	3,500 700
Staff Development	1,501	1,357	2,344	4,909	3,300	3,500
Small Equipment	583	5,034	948	391	500	750
Operational	8,765	11,172	9,644	5,236	8,000	7,500
Food	43	156	555	59	100	100
IT Replacement						
Equipment/Software	-	-	1,816	-	-	-
Equipment, Capital Expenditures	-	-	-	-	-	-
Capital Building	-	6,824	2,802	-	-	-
Vehicle Maintenance Probate Judge Gasoline Probate Court	732 692	20 650	621 552	293 660	800 800	500 700
Expenditure Total	33,639	40,320	37,380	46,277	35,850	39,650
=/Apoilaitailo Totai		.0,020	0.1,000		00,000	
Department Total	387,646	370,360	341,998	362,847	357,171	373,891
Cost to Serve Analysis	FY 2016			FY 2019		
Percentage of Budget	0.92%	0.82%	0.69%	0.76%	0.71%	
Departmental Total Cost	387,646	370,360	341,998	362,847	357,171	373,891
Departmental Direct Revenue Other Revenue	141,326	154,054	209,620	188,041	167,315	232,515
Other Revenue	50,771	54,800	34,970	51,026	44,361	52,642
Cost in Tax Dollars	195,549	161,506	97,409	123,780	145,495	88,734
Estimated Millage	0.39	0.31	0.19	0.23	0.27	0.16
Louinated miliage	0.03	0.01	0.13	0.20	0.21	0.10
Total Full Time Employees	6	6	5	5	5	5
Cost Per Employee	59,001	55,007	60,924	63,314	64,264	66,848
	,	,	,	,•.1	,= - 1	22,310

Oconee County, South Carolina Procurement (713) 2020-2021 Budget

Description	FY 2016	FY 2017	FY 2018	FY 2019	FY 2020	FY 2021 Admin
Description	Actual	Actual	Actual	Actual	Budget	Recommended
Salary and Wages	110,296	111,388	110,732	100,997	98,861	98,660
Pay Increase including Fringe						3,733
Overtime	-	-	-	52	-	-
Social Security	7,800	7,925	8,060	7,397	7,563	7,547
Retirement	12,119	12,801	15,015	14,821	15,383	16,338
Workers Compensation	160	187	1,516	968	237	237
Health Insurance	22,361	22,761	15,631	16,642	18,278	18,278
Dental	1,050	1,050	1,050	727	1,100	1,100
Vision	171	171	171	118	200	200
ARC - Retiree Health Plan	_	_	_	_	_	_
Salary and Wage Totals	153,957	156,283	152,176	141,722	141,622	146,093
	, , , , , , , , , , , , , , , , , , , ,			,	,-	-,
New Positions	-	-	-	-	-	
New Position Total	-	-	-	-	-	-
Travel	-	-	-	730	600	800
Equipment Maintenance	-	-	-	-	-	-
Professional	-	-	-	-	-	25,000
Equipment Rental	-	-	-	-	-	-
Telecommunications	-	_	_	-	-	-
Data Processing	525	525	525	535	550	14,550
Copier Click Charges	1,263	905	707	810	1,500	1,500
Advertising	781	717	578	466	800	-
Dues: Organizations	351	350	353	343	400	2,000
Staff Development	2,375	3,285	3,383	2,821	4,500	4,500
Small Equipment	2,587	496		2,011	1,000	1,500
Operational	273	762	741	1,109	2,500	3,000
Food	-			802		-
IT Replacement						
Equipment/Software Expenditure Total	8,155	7,040	6,287	9,627	11,850	52,850
Department Total	162,112	163,323	158,463	151,349	153,472	198,943
Department rotal	102,112	100,323	130,403	131,349	133,472	196,943
Cost to Serve Analysis	FY 2016	FY 2017	FY 2018	FY 2019	FY 2020	FY 2020
Percentage of Budget	0.39%	0.36%	0.32%	0.32%	0.31%	0.37%
Departmental Total Cost	162,112	163,323	158,463	151,349	153,472	198,943
•		,	,			,
Departmental Direct Revenue	-	_	_	-	-	-
Other Revenue	21,232	24,166	16,203	21,284	19,062	28,010
Cost in Tax Dollars	140,880	139,157	142,260	130,065	134,410	170,933
Estimated Millage	0.28	0.27	0.27	0.24	0.25	0.31
Total Full Time Employees	2	2	2	2	2	2
Cost Per Employee	76,979	78,141	76,088	70,861	70,811	73,047

Oconee County, South Carolina Public Defender (510) 2020-2021 Budget

Description	FY 2016 Actual	FY 2017 Actual	FY 2018 Actual			FY 2021 Admin Recommended
Oconee County Public Defender	200,000	200,000	200,000	200,000	240,000	240,000
Department Total	200,000	200,000	200,000	200,000	240,000	240,000

Cost to Serve Analysis	FY 2016	FY 2017	FY 2018	FY 2019	FY 2020	FY 2021
Percentage of Budget	0.48%	0.44%	0.40%	0.42%	0.48%	0.44%
Departmental Total Cost	200,000	200,000	200,000	200,000	240,000	240,000
Departmental Direct Revenue	-	-	-	-	-	-
Other Revenue	26,194	29,593	20,450	28,126	29,809	33,791
Cost in Tax Dollars	173,806	170,407	179,550	171,874	210,191	206,209
Estimated Millage	0.35	0.33	0.34	0.32	0.39	0.38
Total Full Time Employees	-	-	-	-	-	-
Cost Per Employee	-	-	-	-	-	-

Oconee County, South Carolina Register of Deeds (735) 2020-2021 Budget

	FY 2016	FY 2017	FY 2018	FY 2019	FY 2020	FY 2021 Admin
Description	Actual	Actual	Actual	Actual	Budget	Recommended
Salary and Wages	189,435	163,432	160,730	154,791	159,007	159,007
Pay Increase including Fringe						7,467
Overtime	72	244	-	142	500	850
Social Security	12,720	11,806	11,011	10,803	12,229	12,229
Retirement	20,019	19,735	21,771	22,607	24,874	26,472
Workers Compensation	264	285	584	500	383	383
Health Insurance	45,462	52,172	33,702	36,151	36,556	36,556
Dental	2,121	2,121	-	1,856	2,200	2,200
Vision	345	345	-	302	400	400
ARC - Retiree Health Plan	-	-	-	-	-	
Salary and Wage Totals	270,438	250,140	227,798	227,152	236,149	245,564
New Positions						
	-	-	-	-	-	-
New Position Total	-	-	-	-	-	-
Equipment Maintenance	781	781	781	879	-	2,000
Professional	-	6,832	7,102	-	-	21,000
Equipment Rental	-	-	-	-	7,200	-
Data Processing	48,201	48,421	49,843	46,720	54,000	57,500
Copier Click Charges	6,467	5,617	5,415	4,915	7,000	7,000
Dues: Organizations	125	220	220	220	220	300
Staff Development	2,423	980	1,047	1,234	1,500	1,500
Small Equipment	7,136	_	_	_	_	-
Operational	9,874	11,067	10,474	11,883	11,000	13,500
Equipment Capital Expenditure	_	_	_	5,631	_	-
Expenditure Total	75,007	73,918	74,882	71,482	80,920	102,800
Department Total		324,058	302,680	298,634	317,069	348,364
Cost to Serve Analysis	FY 2016	FY 2017	FY 2018	FY 2019	FY 2020	FY 2021
Percentage of Budget	0.82%	0.72%	0.61%	0.62%	0.63%	0.64%
Departmental Total Cost	345,445	324,058	302,680	298,634	317,069	348,364
Departmental Direct Revenue	641,499	758,443	795,359	830,257	794,444	1,151,944
Other Revenue	45,244	47,949	30,949	41,996	39,381	49,048
Caron Revenue	70,277	T1,070	00,040	71,000	00,001	73,040
Cost in Tax Dollars	(341,298)	(482,334)	(523,628)	(573,619)	(516,756)	(852,628)
Estimated Millage	(0.69)	(0.93)	(1.00)	(1.07)	(0.96)	
Latimated miliage	(0.09)	(0.93)	(1.00)	(1.07)	(0.80)	(1.55)
Total Full Time Employees	4	4	4	4	4	4
Total Full Time Employees						
Cost Per Employee	67,610	62,535	56,950	56,788	59,037	61,391

Oconee County, South Carolina Roads and Bridges (601) 2020-2021 Budget

	202	20-2021 But	ıyeı			
Description	FY 2016 Actual	FY 2017 Actual	FY 2018 Actual	FY 2019 Actual	FY 2020 Budget	FY 2021 Admin
Salary and Wages	1,392,095	1,275,158	1,308,783	1,347,386	1.437.712	1,417,251
Pay Increase including Fringe	,,				, . ,	70,349
Overtime	20,924	17,112	20,438	37,741	43,000	43,000
Social Security	100,679	92,516	96,418	101,366	113,274	111,709
Retirement	155,394	148,902	185,218	203,486	230,399	241,818
Workers Compensation	49,316	51,418	121,560	114,595	89,851	88,540
Health Insurance	410,170	397,064	296,306	327,988	329,004	329,004
Dental Vision	19,190	17,917 2,918	-	16,918 2,756	19,800 3,600	19,800
ARC - Retiree Health Plan	3,125	2,910		2,730	3,000	3,600
Salary and Wage Totals	2,150,893	2,003,005	2,028,723	2,152,236	2,266,640	2,325,07
New Positions includes salary and fringe						
Non-Berthan Total	-	-	-	-	-	48,935
New Position Total	-	-	-	-	-	48,93
Equipment Maintenance	3,949	4,405	3,848	3,471	4,000	4,500
Professional	3,0-19	7,500	7,500	7,500	7,500	7,500
Equipment Rental (Crusher & Screen)	4 705					
Janitorial	4,725 7,500	26,969	1,816	18,084	20,000	10,000
			0.050	4.005		0.500
Data Processing	4,633	5,193	3,259	1,085	2,000	2,500
Copier Click Charges	3,501	2,439	1,915	1,573	3,600	2,000
Dues: Organizations	480	316	726	848	1,240	1,500
Staff Development	4,796	4,810	4,339	6,168	6,250	6,500
Special Departmental Supplies	907	1,173	1,000	1,000	1,200	1,200
Building/Grounds Maintenance	2,408	6,389	2,954	1,322	3,000	3,000
Gas and Fuel Oil	2,523	2,369	2,767	2,701	3,900	4,000
Electricity	9,846	13,294	13,465	13,514	14,000	15,000
Water/Sewer/Garbage	2,209	1,877	1,624	2,183	2,200	2,200
Safety Equipment	10,284	13,510	12,906	10,552	13,000	14,000
Small Equipment	21,844	17,176	13,446	6,847	18,000	20,000
Operational	-	512	(842)	(1,044)	-	3,000
Food	1,569	1,400	1,290	1,300	1,300	1,500
IT Replacement Equipment/Software	1,591	3,215	2,702	1,738	-	
Uniforms/Clothing	10,665	13,999	13,552	13,916	14,000	15,500
Equipment, Capital Expenditures	.0,000	19,000	150,468	288,035	. 1,000	10,000
Vehicle Capital Expenditures	_	10,000	100,400	19,058		
Road Paving	105	714	-	19,030	_	
Noau Favilig	105	7 14	-	-	-	
Oconee County 911 Memorial Site Work	646	-	-	-	-	
Vehicle Maintenance	232,324	261,988	251,470	275,208	300,000	300,000
Gasoline	28,039	23,576	27,036	31,320	30,000	35,000
Diesel	92,635	102,990	112,760	131,746	125,000	135,000
Expenditure Total	447,179	534,814	630,001	838,125	570,190	583,90
Department Total	2,598,072	2,537,819	2,658,724	2,990,361	2,836,830	2,957,906
Cost to Serve Analysis	FY 2016	FY 2017	FY 2018	FY 2019	FY 2020	FY 2021
Percentage of Budget Departmental Total Cost	6.18%	5.62%	5.35%	6.23%	5.67%	5.479
•	2,598,072	2,537,819	2,658,724	2,990,361	2,836,830	2,957,906
Departmental Direct Revenue	43,240	25,516	26,390	19,186	23,500	21,200
Other Revenue	340,275	375,509	271,858	420,527	352,340	416,461
Cost in Tax Dollars	2,214,557	2,136,793	2,360,476	2,550,648	2,460,990	2,520,245
Estimated Millage	4.45	4.12	4.51	4.74	4.58	4.60
-						
Total Full Time Employees	38	37	35	36	36	37

Oconee County, South Carolina Sheriff (101) 2020-2021 Budget

	20	20-2021 Bu	uget			
Description	FY 2016 Actual	FY 2017 Actual	FY 2018 Actual	FY 2019 Actual	FY 2020 Budget	FY 2021 Admin Recommended
<u> </u>						
Salary and Wages	3,812,482	4,107,460	4,311,228	4,874,444	5,047,035	5,253,183
Pay Increase including Fringe						232,768
Overtime	351,388	349,536	306,447	357,337	310,000	310,000
Social Security	301,327	324,133	339,949	376,115	409,813	425,583
Retirement	568,218	632,926	750,394	889,172	966,095	1,055,553
Workers Compensation	74,162	82,113	180,233	178,545	144,612	147,473
Health Insurance	988,055	1,014,611	775,168	939,340	996,151	1,087,541
Dental	45,704	46,498	-	48,234	59,950	65,450
Vision	7,444	7,560	_	7,770	10,900	11,900
	7,444	7,500	-	7,770	10,900	11,900
ARC - Retiree Health Plan	-		- 27.452	74 720	-	
Extra Duty Pay Salary and Wage Totals	52,236 6,201,016	88,289 6,653,126	37,453	71,732 7,742,689	7,944,556	9 E90 4E4
Salary and wage rotals	0,201,016	0,033,120	6,700,871	7,742,009	7,944,556	8,589,451
New Position Salary and Fringe	-	_	-	-	-	53,483
New Position Total		-	-	-	-	53,483
New Fosition Total	-	-	-	-	-	33,403
Equipment Maintenance	5,492	4,484	3,028	5,725	9,500	9,500
Professional	76,277	74,982	79,159	159,620	100,000	90,000
Data Processing	27,772	31,476	31,226	57,236	58,000	88,375
Copier Click Charges	10,676	9,291	7,718	9,283	10,000	10,000
Medical	7,544	5,253	5,041	3,005	6,500	6,500
Dues: Organizations	5,415	6,000	6,260	3,110	6,000	6,000
Staff Development	26,434	24,611	24,876	28,582	30,000	37,000
Maint. Bldg/Grds-Sheriffs Dept Fire	-	-	1,144	-	-	-
Electricity	2,603	2,062	2,282	3,116	3,000	3,000
Water/Sewer/Garbage	333	350	326	392	500	500
Small Equipment	49,424	52,395	77,049	60,439	35,000	43,000
Operational	36,106	32,270	38,532	38,378	38,000	40,000
Postage	567	602	1,071	193	600	500
Food	2,875	3,427	3,135	3,902	3,500	3,500
IT Replacement Equipment/Software	15,332	14,951	27,536	18,988	21,000	31,000
Uniforms/Clothing	63,570	74,243	70,181	86,711	90,000	145,000
Clothing for Plain Clothes Officers	26,508	26,149	24,597	26,196	27,900	27,000
Firing Range Ammo from Ammo Exchange	81,292	54,995	64,998	77,954	65,000	75,000
Sub-Station	24,242 520	1,268	3.530	4,001	4,000	2,500
Equipment, Capital Expenditures	(120,254)	16,325	3,330	16,933	4,000	2,300
IT Capital Equipment/Software	150,186	40,780	40,780	40.780	_	_
Capital Building	-	-	-	-	_	-
Vehicles, Capital Expenditures	10.814	448,205	431,538	463,225	_	_
DSS Child Support (Federal)	2,467	11,992	6,179	4,022	4,500	4,500
Helicopter Maintenance	9,383	8,568	7,638	13,356	8,500	7,500
General Gravel Use	-	625	-	937	1,000	1,000
Vehicle Maintenance	95,122	108,946	135,069	194,332	130,000	135,000
Gasoline	215,965	221,672	268,590	280,688	300,000	280,000
Diesel	40	60	545	339	750	750
Miscellaneous Grant Match	4,209	4,348	1,041	660	11,000	-
Expenditure Totals	830,914	1,280,330	1,363,070	1,602,103	964,250	1,047,125
Department Total	7,031,930	7,933,456	8,063,941	9,344,792	8,908,806	9,690,059
Cost to Serve Analysis	FY 2016	FY 2017	FY 2018	FY 2019	FY 2020	FY 2021
Percentage of Budget	16.72%	17.58%	16.22%			
Departmental Total Cost	7,031,930	7,933,456	8,063,941	9,344,792	8,908,806	9,690,059
Departmental Direct Revenue	97,903	132,349	128,050	139,033	110,800	163,300
Other Revenue	920,986	1,173,877	824,548	1,314,135	1,106,493	1,364,321
Coat in Tay Dallana	0.040.044	6 607 000	7 444 040	7 004 004	7 004 540	0.400.400
Cost in Tax Dollars	6,013,041	6,627,230	7,111,343	7,891,624	7,691,513	8,162,438
Estimated Millage	12.07	12.79	13.58	14.68	14.31	14.89
Total Full Time Employees	92	95	96	109	112	113

Oconee County, South Carolina Soil and Water Conservation District (716) 2020-2021 Budget

Description	FY 2016 Actual	FY 2017 Actual	FY 2018 Actual	FY 2019 Actual	FY 2020 Budget	FY 2021 Admin Recommended
Salary and Wages	28,681	29,443	29,039	29,412	31,303	31,303
Pay Increase including Fringe	20,001	20,110	20,000	20,112	01,000	1,867
Overtime	322	303	253	286	-	500
Social Security	2,149	2,199	1,993	2,022	2,395	2,395
Retirement	3,185	3,424	3,967	4,319	4,871	5,184
Workers Compensation	502	415	628	848	75	75
Health Insurance	5,629	5,176	8,426	7,971	9,139	9,139
Dental	202	141	-	525	550	550
Vision	33	23	-	86	100	100
ARC - Retiree Health Plan	-	-	-	-	-	-
Salary and Wage Totals	40,703	41,124	44,306	45,469	48,433	51,113
New Positions	-	-	-	-	-	_
New Position Total	-	-	-	-	-	-
Insurance	1,380	1,380	1,380	1,585	1,400	2,000
Building/Grounds Maintenance	17,385	10,745	8,470	8,200	10,500	10,000
Gas and Fuel Oil - USDA Building	1,432	1,061	1,558	1,621	1,700	1,700
Electricity - USDA Building	4,771	4,539	4,524	4,496	5,800	5,800
Water/Sewer/Garbage	632	606	711	722	800	800
Coop. Extension Service	10,938	10,938	10,938	10,938	11,538	12,150
Expenditure Total	36,538	29,269	27,581	27,562	31,738	32,450
Department Total	77,241	70,393	71,887	73,031	80,171	83,563

Cost to Serve Analysis	FY 2016	FY 2017	2018	2019	2020	FY 2021
Percentage of Budget	0.18%	0.16%	0.14%	0.15%	0.16%	0.15%
Departmental Total Cost	77,241	70,393	71,887	73,031	80,171	83,563
Departmental Direct Revenue	6,585	(9,166)	######	(9,411)	-	-
Other Revenue	10,116	10,416	7,351	10,270	9,957	11,765
Cost in Tax Dollars	60,539	69,143	######	72,172	70,214	71,798
Estimated Millage	0.12	0.13	0.23	0.13	0.13	0.13
Total Full Time Employees	1	1	1	1	1	1
Cost Per Employee	40,703	41,124	44,306	45,469	48,433	51,113

Oconee County, South Carolina Solicitor (504) 2020-2021 Budget

	FY 2016	FY 2017	FY 2018	FY 2019	FY 2020	FY 2021 Admin
Description	Actual	Actual	Actual	Actual	Budget	Recommended
Salary and Wages	496,363	518,898	496,111	504,272	664,273	659,066
Pay Increase including Fringe						22,385
Overtime	71	-	-	-	-	-
Social Security	35,715	36,842	35,140	35,789	50,587	50,419
Retirement	56,258	60,887	68,444	74,900	105,360	105,017
Workers Compensation	1,776	2,065	4,903	4,047	4,187	4,180
Health Insurance	99,131	98,183	101,109	83,593	109,668	109,668
Dental	4,606	5,030	-	5,636	6,600	6,600
Vision	750	819	-	918	1,200	1,200
ARC - Retiree Health Plan	-	-	-	-	-	-
Salary and Wage Totals	694,670	722,724	705,707	709,155	941,875	958,535
New Positions	-	-	-	-	-	-
New Position Total	-	-	-	-	-	-
Small Capital	-	-	-	-	-	-
Vehicle Maintenance	125	15	15	15	500	250
Gasoline	35	_	-	929	1,000	1,000
Expenditure Total	160	15	15	944	1,500	1,250
Department Total	694,830	722,739	705,722	710,099	943,375	959,785

Cost to Serve Analysis	FY 2016	FY 2017	FY 2018	FY 2019	FY 2020	FY 2021
Percentage of Budget	1.65%	1.60%	1.42%	1.48%	1.89%	1.78%
Departmental Total Cost	694,830	722,739	705,722	710,099	943,375	959,785
Departmental Direct Revenue	19,564	7,372	6,952	3,960	7,576	4,576
Other Revenue	91,003	106,940	72,161	99,859	117,169	135,134
Cost in Tax Dollars	584,263	608,426	626,608	606,280	818,630	820,075
Estimated Millage	1.17	1.17	1.20	1.13	1.52	1.50
Total Full Time Employees	9	12	12	12	12	12
Cost Per Employee	77,186	60,227	58,809	59,096	78,490	79,878

³ Positions were approved by council to be reimbursed by Anderson County Solicitor, therefore are recorded under an accounts receivable asset code as quarterly payments.

Oconee County, South Carolina Solid Waste (718) 2020-2021 Budget

Description	FY 2016 Actual	FY 2017 Actual	FY 2018 Actual	FY 2019 Actual	FY 2020 Budget	FY 2021 Admin Recommended
Salary and Wages	1,142,851	1,091,558	1,000,520	1,030,164	1,144,993	1,140,360
Pay Increase including Fringe						67,718
Overtime	5,715	17,465	14,135	15,731	15,000	15,000
Social Security	80,787	78,504	71,846	74,523	88,739	88,385
Retirement	126,524	128,384	137,077	152,609	180,495	191,328
Workers Compensation	36,207	38,583	80,308	72,543	54,703	53,870
Health Insurance						
	397,951	397,888	303,326	319,836	329,004	319,865
Dental	18,301	17,998	-	16,067	19,800	19,250
Vision	2,981	2,931	-	2,617	3,600	3,500
ARC - Retiree Health Plan	-	-	-	-	-	-
Salary and Wage Totals	1,811,317	1,773,311	1,607,212	1,684,090	1,836,334	1,899,276
New Positions includes salary and fringe						
	-	-	-	-	-	48,935
New Position Total	-	-	-	-	-	48,935
Travel	475	-	-	-	-	-
Equipment Maintenance	30,188	40,502	30,386	38,576	60,000	42,500
Professional	192,244	260,242	546,832	469,476	300,000	400,000
Equipment Rental Copier Click Charges	2,038	25,123	2,223	2,223	2,200	2,500
Advertising	1,310 2,575	1,097 10,000	1,236 9,873	1,542 9,762	1,500	1,500
Dues: Organizations	2,373	212	212	223	430	500
Staff Development	1,209	1,210	844	3,008	3,300	5,000
Building/Grounds Maintenance	18,941	5,306	41,161	17.144	25.000	283,000
Electricity	57,950	55,592	56.401	57,675	58,000	60,000
Water/Sewer/Garbage	8,039	7,439	7,839	7,670	8,500	8,000
Safety Equipment	8,441	6,912	8,720	6,528	9,000	10,000
Special Departmental Supplies		-	-	-	3,500	-
Small Equipment	8,263	4,793	6,093	1,510	6,000	5,000
Operational	10,015	12,465	11,592	8,053	12,000	19,000
Postage	-	-	-	-	-	-
Food	440	598	512	214	500	500
IT Replacement Equipment/Software	-	22,077				-
Uniforms/Clothing	10,786	11,142	20,561	8,010	12,000	12,000
Equipment, Capital Expenditures	13,097	315,317	134,402	374	-	130,000
Building Capital Expenditure	-	-	-	-	-	95,000
Vehicles, Capital Expenditures	-					-
Testing Wells	65,628	57,079	57,341	59,808	68,000	70,000
Tipping Fees/MSW Disposal	1,272,490	1,270,721	1,401,456	1,440,200	1,400,000	1,500,000
Impact Fees for Tires Credit Application Fee	32,924	43,478	85,767	75,619 766	90,000	80,000
General Gravel Use	26,833	5,126	5,167	4,884	10,000	7,500
Vehicle Maintenance	131,002	196,855	130,354	173,777	165,000	170,000
Gasoline	6,750	6,151	5,128	6,314	6,000	7,000
Diesel	66,232	69,634	109,994	119,606	100,000	110,000
Expenditure Total	1,968,082	2,429,071	2,674,094	2,512,962	2,340,930	3,019,000
Department Total	3,779,399	4,202,382	4,281,306	4,197,052	4,177,264	4,967,211
Cost to Serve Analysis	FY 2016	FY 2017	FY 2018	FY 2019	FY 2020	FY 2021
Percentage of Budget	8.99%	9.31%		8.75%	8.36%	9.19%
Departmental Total Cost	3,779,399	4,202,382	4,281,306	4,197,052	4,177,264	4,967,211
Departmental Direct Revenue	1,293,230	1,361,206	1,608,523	1,588,595	1,339,000	1,594,000
Other Revenue	494,995	621,807	437,769	590,221	518,825	699,363
	4.00 * *= *	0.046.55	0.005.51	0.046.55	0.045 :5:	
Cost in Tax Dollars	1,991,174	2,219,369	2,235,014	2,018,236	2,319,439	2,673,848
Estimated Millage	4.00	4.28	4.27	3.75	4.31	4.88
Total Full Time Employees	26	26	26	26	36	07
Total Full Time Employees Cost Per Employee	36 50 314	36 40.250	36	36 46 780	51 000	52 654
Cost Fer Employee	50,314	49,259	44,645	46,780	51,009	52,654

Oconee County, South Carolina South Cove Park (204) 2020-2021 Budget

	FY 2016	FY 2017	FY 2018	FY 2019	FY 2020	FY 2021 Admin
Description	Actual	Actual	Actual	Actual	Budget	Recommended
Salary and Wages	149,818	156,939	162,318	152,430	171,037	171,037
Pay Increase including Fringe						9,553
Overtime	5,482	5,255	4,553	5,994	6,000	6,000
Social Security	11,251	11,604	12,149	11,747	13,467	13,543
Retirement	17,095	18,756	22,528	23,222	27,391	29,317
Workers Compensation	3,179	3,613	7,891	6,800	5,572	5,604
Health Insurance	49,476	55,507	42,128	42,757	45,695	45,695
Dental	2,020	2,156	-	1,554	2,750	2,750
Vision	329	351	-	253	500	500
ARC - Retiree Health Plan	-			-	-	-
Salary and Wage Totals	238,650	254,181	251,567	244,757	272,412	283,999
New Positions						
Office Manager	-	-	-	-	45,738	-
New Position Total	-	-	-	-	45,738	-
Equipment Maintenance	1,217	1,021	5	917	1,000	1,000
Professional	41,777	38,363	55,788	58,013	45,447	45,447
Equipment Rental	10,028	-	443	1,732	1,000	1,000
Telecommunications	-	600	600	200	600	-
Advertising	-	-	101	75	-	-
Rent	-	-	(376)	-	-	-
Staff Development	869	1,084	975	2,623	1,000	2,000
Building/Grounds Maintenance	32,974	33,044	36,364	38,055	36,000	36,000
Gas and Fuel Oil	1,131	68	1,860	1,132	1,750	2,200
Electricity	41,664	40,863	54,039	61,375	43,000	70,000
Water/Sewer/Garbage	2,470	3,669	3,278	3,519	4,100	5,000
Small Equipment	5,434	8,446	8,817	8,949	3,150	4,200
Operational	17,023	16,135	22,097	22,866	21,266	22,000
Food	243	1,084	247	309	250	500
IT Replacement Equipment/Software	1,369	-	-	-	-	-
Uniforms/Clothing	2,501	2,959	3,075	4,012	3,500	4,000
Concessions	12,255	25,287	33,697	30,597	35,000	30,000
Buildings, Capital Expenditures	29,000	31,066	6,344	-	-	-
Vehicles/Equipment, Capital						
Expenditures Diesel	-	8,345	63	28,274	-	-
Expenditure Total	199,955	212,034	227,417	262,648	197,063	223,347
Department Total	438,605	,		,	515,213	,
						001,010
Cost to Serve Analysis	FY 2016	FY 2017	FY 2018	FY 2019	FY 2020	FY 2021
Percentage of Budget	1.04%	1.03%	0.96%	1.06%	1.03%	
Departmental Total Cost	438,605	466,215	478,985	507,405	515,213	507,346
Departmental Direct Revenue	205,907	266,924	316,149	344,267	300,000	275,000
Other Revenue	57,445	68,984	48,977	71,355	63,991	71,432
23. 1.0.0	0.,110	55,00 т	. 5,517	,000	55,001	, 1, 102
Cost in Tax Dollars	175,253	130,307	113,859	91,783	151,222	160,914
Estimated Millage	0.35	0.25	0.22	0.17	0.28	0.29
Latimated minage	0.55	0.23	0.22	0.17	0.20	0.29
T-(-1 F-11 Th	-	_	_	_		_
Total Full Time Employees	5	5	5	5	6	5

47,730

50,836

50,313

48,951

56,800

Cost Per Employee

Oconee County, South Carolina Treasurer (306) 2020-2021 Budget

	FY 2016	FY 2017	FY 2018	FY 2019	FY 2020	FY 2021 Admin
Description	Actual	Actual	Actual	Actual	Budget	Recommended
Salary and Wages	238,008	242,493	229,941	234,449	251,344	251,344
Pay Increase including Fringe	200,000	242,433	223,341	204,440	201,044	11,257
Overtime	1.469	232	176	439	1.000	1.000
Social Security	16,498	16.601	16,385	16.953	19,304	19,304
Retirement	26.317	27,898	31,269	34.225	39.265	41.788
Workers Compensation	805	1.073	1,758	756	2.815	2.815
Health Insurance	65.829	68.282	42,129	45.108	54.834	54.834
Dental	3,131	3,151	42,123	2,161	3,300	3,300
Vision	513	513	_	352	600	600
ARC - Retiree Health Plan	313	313	-	332	000	000
	252 570	260.242	224 650	224 442	272.462	206 242
Salary and Wage Totals	352,570	360,243	321,658	334,443	372,462	386,242
New Positions						
Restore funding for cut						
position	-	-	-		40,893	
New Position Total	-	-	-	-	40,893	-
Travel	333	196	128	808	800	800
Equipment Maintenance	-	-	-	-	-	-
Professional	36,935	40,288	65,755	43,156	54,000	60,000
Data Processing	27,170	19,435	24,401	25,767	41,800	29,337
Telecommunications	-	_	120	1,440	1,440	_
Copier Click Charges	969	266	429	480	1,290	1,290
Advertising	212	212	212	212	260	_
Dues: Organizations	75	175	225	150	225	225
Staff Development	3.583	4.681	3.022	3.572	5.000	5.000
Small Equipment	1.265	4,862	2,275	170	1,300	2.000
Operational	12,352	10,081	10,597	9.026	12.500	13,000
Postage			75,831	.,	,	
IT Replacement	72,732	68,122	10,001	60,342	76,500	80,000
Equipment/Software	-	1,610	231	3,402	3,870	5,600
Buildings, Capital Expenditures	1,352	36,859	-	_	_	_
Cap Departmental Paving	_	_	11,987	_	_	_
Capital Vehicle	_	_		_	_	_
Vehicle Maintenance	323	83	939	286	1,100	1,100
Gasoline	839	964	1,053	974	1,100	1,100
Expenditure Total	158,140	187,834	197,205	149,785	201,360	199,627
Department Total	510.710	548.077	518.864	484.228	614,715	585,869

Cost to Serve Analysis	FY 2016	FY 2017	FY 2018	FY 2019	FY 2020	FY 2021
Percentage of Budget	1.21%	1.21%	1.04%	1.01%	1.23%	1.08%
Departmental Total Cost	510,710	548,077	518,864	484,228	614,715	585,869
Departmental Direct Revenue	64,138	65,435	66,533	66,846	65,000	70,000
Other Revenue	66,889	81,096	53,054	68,096	76,349	82,488
Cost in Tax Dollars	379,683	401,546	399,276	349,286	473,366	433,381
Estimated Millage	0.76	0.77	0.76	0.65	0.88	0.79
Total Full Time Employees	6	6	5	5	6	6
Cost Per Employee	58,762	60,041	64,332	66,889	68,893	64,374

Oconee County, South Carolina Vehicle Maintenance (721) 2020-2021 Budget

2020-2021 Budget									
	FY 2016	FY 2017	FY 2018	FY 2019	FY 2020	FY 2021 Admin			
Description	Actual	Actual	Actual	Actual	Budget	Recommended			
Salary and Wages	471,141	490,399	509,361	507,375	541,878	541,170			
Pay Increase including Fringe						26,789			
Overtime	2,879	3,507	2,707	4,570	5,000	5,000			
Social Security	34,032	35,402	36,972	37,055	41,836	41,782			
Retirement	52,032	56,694	69,391	74,494	85,094	90,446			
Workers Compensation	9,738	11,647	26,331	23,370	18,493	18,460			
Health Insurance	141,456	150,182	117,960	129,772	127,946	127,946			
Dental	6,565	6,787	-	7,090	7,700	7,700			
Vision	1,069	1,105	-	1,155	1,400	1,400			
ARC - Retiree Health Plan	-	-	-	-	-				
Salary and Wage Totals	718,912	755,723	762,722	784,881	829,347	860,69			
New Positions									
Reclass Savings	-	-	-	-	-				
New Position Total	-	-	-	-	-				
Equipment Maintenance	3,537	4,035	3,905	1,518	4,000	3,500			
Professional	-	(350)	-	-	-				
Telecommunications	-	-	-	-	-				
Data Processing	12,881	4,368	4,407	6,944	5,800	6,000			
Copier Click Charges	1,549	1,425	1,090	1,268	1,500	1,500			
Dues: Organizations	100	100	100	100	150	300			
Staff Development	2,156	1,328	2,581	2,528	3,500	3,000			
Building/Grounds Maintenance	2,758	8,979	4,144	5,343	5,500	5,500			
Gas and Fuel Oil		2,450							
	2,813		3,265	3,399	4,000	4,500			
Electricity	12,829	13,514	12,188	11,825	13,500	13,000			
Water/Sewer/Garbage	1,430	1,360	1,398	2,443	1,700	2,000			
Safety Equipment	2,448	2,283	3,060	2,731	3,000	3,000			
Small Equipment	12,855	12,187	12,288	16,357	19,000	20,000			
Operational	11,369	10,118	10,934	10,915	11,500	11,000			
Postage	78	219	26	14	250	100			
Food	339	846	263	296	350	350			
IT Depleasment Equipment/Coffware		4.470							
IT Replacement Equipment/Software	0.070	1,172	- 0.040	0.005	4.000	F 000			
Uniforms/Clothing	3,070	3,222	3,910	3,805	4,200	5,000			
Vehicles/Equipment, Capital Expenditures	31,283	_	7,995	_					
-			7,995	-					
General Gravel Use	412	-	-	-	-				
Vehicle Maintenance - Vehicle									
Maintenance	6,947	6,566	5,436	5,791	7,000	6,500			
Gasoline - Vehicle Maintenance	8,680	8,737	9,598	10,463	10,000	11,000			
Gasoline - Pine Street	-	-	-	-					
Diesel - Vehicle Maintenance	67	188	112	216	500	500			
Expenditure Total	-	82,747	86,700	85,956	95,450	96,750			
Department Total	836,513	838,470	849,422	870,837	924,797	957,443			
Cost to Serve Analysis									
	FY 2016	FY 2017	FY 2018	FY 2019	FY 2020	FY 2021			
Percentage of Budget	FY 2016 1.99%	FY 2017 1.86%	FY 2018 1.71%	FY 2019 1.81%	FY 2020 1.85%				
Percentage of Budget Departmental Total Cost						1.779			
	1.99%	1.86%	1.71%	1.81%	1.85%	1.779 957,443			
Departmental Total Cost Departmental Direct Revenue	1.99% 836,513 2,039	1.86% 838,470	1.71% 849,422 1,127	1.81% 870,837 933	1.85% 924,797 1,650	1.779 957,443 1,000			
Departmental Total Cost	1.99% 836,513	1.86% 838,470 1,537	1.71% 849,422	1.81% 870,837	1.85% 924,797	1.779 957,443 1,000			
Departmental Total Cost Departmental Direct Revenue	1.99% 836,513 2,039	1.86% 838,470 1,537	1.71% 849,422 1,127	1.81% 870,837 933	1.85% 924,797 1,650	1.779 957,443 1,000 134,804			
Departmental Total Cost Departmental Direct Revenue Other Revenue	1.99% 836,513 2,039 109,560	1.86% 838,470 1,537 124,064	1.71% 849,422 1,127 86,855	1.81% 870,837 933 122,464	1.85% 924,797 1,650 114,862	FY 2021 1.779 957,443 1,000 134,804 821,639			
Departmental Total Cost Departmental Direct Revenue Other Revenue Cost in Tax Dollars	1.99% 836,513 2,039 109,560 724,914	1.86% 838,470 1,537 124,064 712,868	1.71% 849,422 1,127 86,855 761,440	1.81% 870,837 933 122,464 747,440	1.85% 924,797 1,650 114,862 808,285	1.77 ⁶ 957,443 1,000 134,80 ⁴ 821,638			

Oconee County, South Carolina Veterans' Affairs (404) 2020-2021 Budget

	FY 2016	FY 2017	FY 2018	FY 2019	FY 2020	FY 2021 Admin
Description	Actual	Actual	Actual	Actual	Budget	Recommended
Salary and Wages	132,496	134,250	139,780	121,657	127,684	127,684
Pay Increase including Fringe						5,629
Overtime	-	-	47	-	750	750
Social Security	9,738	9,730	10,151	8,616	9,825	9,825
Retirement	14,557	15,428	19,030	17,697	19,984	21,269
Workers Compensation	907	1,069	2,316	2,029	1,578	1,578
Health Insurance	33,757	34,141	25,277	26,277	27,417	27,417
Dental	1,576	1,575	-	525	1,650	1,650
Vision	257	257	-	86	300	300
ARC - Retiree Health Plan	-	-	-	-	-	-
Salary and Wage Totals	193,288	196,450	196,601	176,887	189,188	196,102
New Positions						
Reclass Sec I to Sec III	-	-	-	-	-	-
New Position Total	-	-	-	-	-	-
Maintenance on Equipment	_	_	_	_	_	-
Professional	_	683	882	1,182	1,350	1,500
Equipment (Leased or Rented)	_	-	_	_	_	-
Data Processing	-	-	-	734		
Copier Click Charges	1,533	1,600	2,016	1,051	2,500	2,000
Advertising	-	-	3,000	-	-	-
Dues: Organizations	25	25	25	25	60	100
Staff Development	-	-	-	-	150	750
Uniforms/Clothing	_	_	_	_	_	-
Small Equipment	-	480	371	445	500	1,500
Operational	2,051	2,009	2,939	5,069	3,200	3,500
Food	377	579	296	230	500	3,000
IT Replacement						,
Equipment/Software	-	_	_		_	1,200
Clothing/Uniforms	-	105	-	0 -0 -	-	-
Expenditure Total	3,986	5,481	9,529	8,736	8,260	13,550
Department Total	197,274	201,931	206,130	185,623	197,448	209,652

Cost to Serve Analysis	FY 2016	FY 2017	FY 2018	FY 2019	FY 2020	FY 2021
Percentage of Budget	0.47%	0.45%	0.41%	0.39%	0.39%	0.39%
Departmental Total Cost	197,274	201,931	206,130	185,623	197,448	209,652
Departmental Direct Revenue	12,000	12,000	-	23,950	7,500	20,000
Other Revenue	25,837	29,879	21,077	26,104	24,523	29,518
Cost in Tax Dollars	159,437	160,052	185,053	135,569	165,425	160,134
Estimated Millage	0.32	0.31	0.35	0.25	0.31	0.29
Total Full Time Employees	3	3	3	3	3	3
Cost Per Employee	64,429	65,483	65,534	58,962	63,063	65,367

Oconee County, South Carolina Voter Registration and Elections (715) 2020-2021 Budget

	FY 2016	FY 2017	FY 2018	FY 2019	FY 2020	FY 2021 Admin
Description	Actual	Actual	Actual	Actual	Budget	Recommended
Salary and Wages	104,230	87,510	144,086	124,878	138,978	132,751
Pay Increase including Fringe	. ,	,,,,,,,,,,,,,,,,,,,,,,,,,,,,,,,,,,,,,,,	,	,	,-	3,733
Overtime	431	205	205	-	-	300
Social Security	6,410	6,812	6,871	8,722	10,655	10,178
Retirement	12,268	12,904	13,036	17,764	21,672	22,033
Workers Compensation	230	264	582	607	334	319
Health Insurance	22,275	22,761	16,851	16,933	18,278	18,278
Dental	1,050	1,050	_	1,071	1,100	1,100
Vision	171	171	-	174	200	200
ARC - Retiree Health Plan	-	-	-	-	-	-
Poll Workers	64,580	45,480	2,125	31,977	6,000	6,000
Salary and Wage Totals	211,645	177,157	183,756	202,126	197,217	194,892
						·
New Positions	-	-	-	-	-	-
New Position Total	-	-	-	-	-	-
Travel	1,053	1,039	930	1,223	1,500	1,500
Equipment Maintenance	25,002	14.147	13.327	12,405	13,500	13,320
Professional	5,422	7,455	6,284	16,972	7,500	7,500
Telecommunications	420	420	485	780	1,440	7,000
Data Processing	13,535	13,535	13,535	13,535	15,000	19,805
Coper Click Charges	1,563	750	966	965	1,300	1,500
Advertising	_	-	-	-	-	-
Advertising SC Elect Reimb	1,544	771	1,888	704	_	_
Dues: Organizations	280	280	240	350	350	350
Staff Development	2,904	1,989	2,055	5,114	5,000	5,000
Small Equipment	892	2,019	6,033	714	800	1,000
Operational	8,895	5,843	6,165	6,643	6,000	6,000
Operational - SC Elect Reimb	3,102	8,531	3,703	4,405	0,000	0,000
Postage	59				75	
		62	- 10	68	75	-
Postage - SC Elect Reimb	42	3,291	16	-	-	-
Equipment/Software Expenditure Total	64,713	60,132	3,710 59,337	62 070	- E2 465	- EE 07E
Department Total	•	237,289	243,092	63,878 266.004	52,465 249,682	55,975 250,867
Department rotal	270,338	237,269	243,092	200,004	249,062	250,867
Contto Como Anglasia	EV 0040	EV 0047	EV 0040	EV 0040	EV 0000	EV 0004
Cost to Serve Analysis	FY 2016	FY 2017	FY 2018	FY 2019	FY 2020	FY 2021
Percentage of Budget	0.66%	0.53%	0.49%	0.55%	0.50%	0.46%
Departmental Total Cost	276,358	237,289	243,092	266,004	249,682	250,867
Departmental Direct Revenue	1,575	1,575	1,575	83,536	1,576	1,576
Other Revenue	36,195	35,111	24,857	37,407	31,011	35,321
Cost in Tax Dollars	238,588	200,603	216,661	145,061	217,095	213,970
Estimated Millage	0.48	0.39	0.41	0.27	0.40	0.39
Total Full Time Employees	2	2	2	2	2	2
Cost Per Employee	105,823	88,578	91,878	101,063	98,609	97,446

Oconee County, South Carolina Other Financing Uses 2020-2021 Budget

Ü							
Description	FY 2016 Actual	FY 2017 Actual	FY 2018 Actual	FY 2019 Actual	FY 2020 Budget	FY 2021 Admin Recommended	
Transfer To Capital Projects Fund	-	-	66,500	119,216	-	-	
Transfer To Sheriff's Victim Services 210 Fund	70,000	107,000	95,000	50,000	85,000	72,000	
Transfer To Solicitor's Victim Services 215 Fund	13,000	38,000	30,000	30,000	55,000	52,000	
Transfer To Economic Development Fund	_	-	_	-	_	_	
Transfer To Duke Energy FNF Spec Rev Fund 255	-	-	750	-	-	-	
Transfer to Capital Equipment - Vehicle Fund	-	-	-	-	275,000	-	
Transfer to FOCUS - 515 Fund	-	-	2,940,828	-	-	_	
Total Other Financing Uses	83,000	145,000	3,133,078	199,216	415,000	124,000	

	020-2021 Budget		
Description	Rate	FY 2020 Fees	FY 2021 Fees
Go	eneral County Fees		
(Applicable to all departments, unless	otherwise noted within	the Departmental Fees be	elow.)
Copies			,
8.5 X 11	Per Page	\$0.25	\$0.25
8.5 X 14	Per Page	\$0.50	\$0.50
11 X 17	Per Page	\$0.50	\$0.50
County Road Maps			
County Road Map (Less Than 50)	Per Map	\$2.00	\$2.00
	Per Map	\$1.50	\$1.50
Noise Ordinance Permit Fee	Per Event	\$50.00	\$50.00
D	epartmental Fees		
	Animal Control		
Dog Adoption Fee	Per Dog	\$25 - \$125	\$25 - \$125
Cat Adoption Fee	Per Cat	\$25 - \$125	\$25 - \$125
Horse Adoption Fee	Per Horse	\$100 - \$200	\$100 - \$200
Quarantine Fee	10 Days	\$60.00	\$60.00
Owner Pick-Up Fee - Cat or Dog		\$10.00	\$10.00
Owner Pick-Up Fee - Large Animal		\$20.00	\$20.00
Boarding Fee - Cat or Dog	Per Day	\$10.00	\$10.00
Boarding Fee - Large Animal	Per Day	\$20.00	\$20.00
Vaccine(s) - Misc	Per Vaccine	\$10.00	\$10.00
Dewormed - Misc		\$10.00	\$10.00
Heartworm Test - Misc		\$10.00	\$10.00
Microchip Fee - Misc New 2021			\$15.00
	Airport		
T-Hanger Rental Rates	Per Month	\$160.00	\$160.00
1998 T-Hangars A, B, and Box D (27)	Per Month	\$235.00	\$235.00
New T-Hangars E (8)	Per Month	\$270.00	\$270.00
Aircraft Tie-Down Rate	Per Month	\$30.00	\$30.00
Long-Term Parking Fee	Per Month, Per Vehicle	\$10.00	\$10.00
After Hour Callout Fee		\$0.00	\$0.00
After Hour Callout Fee - With purchase of fuel	Minimum of 100 gallons	\$150.00	\$150.00
After Hour Callout Fee - No purchase of fuel	Per Callout	\$250.00	\$250.00
GPU (Ground Power Unit)	Per Hour	\$50.00	\$50.00
Event Fee	i di iloui	\$25.00 Single Engine \$50.00 Multi Engine \$100.00 Jet Aircraft	\$25.00 Single Engine \$50.00 Multi Engine \$100.00 Jet Aircraft
Ramp Fee - Transient Business Planes Over 15,000 Pounds		\$50.00	\$50.00
Airport customers with an Oconee Airport based corporate aircraft who purchase 150 or more gallons of Jet A fuel at one time will receive a \$0.10 per gallon discount off the County Airport's normal retail price for the Jet A Fuel.		N/A	N/A
Airport customers who purchase 200 gallons or more of Jet A Fuel at one time will receive a \$0.10 per gallon discount off the County Airport's normal retail price for the Jet A Fuel.		\$0.10 reduction for 200 gallons or more	\$0.10 reduction for 200 gallons or more

Description	Rate	FY 2020 Fees	FY 2021 Fees
В	uilding Codes		
(See Section 10 of Provisos to the Oconee County Budget for this	year)		
All Buildings, Demolition, and Mechanical Trades \$10,000 or		\$50.00	\$50.00
Less		,	•
All Buildings, Demolition, and Mechanical Trades \$10,000 and		\$50.00 + \$4.00 for each	\$50.00 + \$4.00 for each
Up		additional \$1,000 or	additional \$1,000 or
		fraction thereof	fraction thereof
Farm Exempt Structures		\$50.00	\$50.00
Manufactured Homes			
Set-Up Permit (Includes County Decal)		\$100.00	\$100.00
Decal Only		\$20.00	\$20.00
Manufactured Home De-Title Fee		\$40.00	\$50.00
Manufactured Home Moving Permit		\$20.00	\$40.00
Other Permits			
Moving Permits (Structures Other Than Manufactured Homes)		\$50.00	\$100.00
Penalties			
(Where work for which a permit is required by this Ordinance is			
started prior to obtaining said permit, the applicable fee shall			
be doubled.)			
Re-Inspection Fee - Shall be charged if an inspection is			
scheduled and the work is not ready when the inspector		\$50.00	\$75.00
arrives.			
Stop Work Order Fee - Shall be charged if the inspector		\$50.00	\$50.00
issues a stop work order.			
Commercial Plan Review Fee		1/2 of building permit fee	1/2 of building permit fee
Pre-Bound Document - Less Than 50 Pages		\$5.00	\$5.00
Pre-Bound Document - Greater Than 50 Pages	Per Page	\$5.00 + \$0.10 per page	\$5.00 + \$0.25 per page
Documents on CD		\$1.00	\$1.00
Maps - 8.5 X 11	Each	\$3.00	\$3.00
Maps - 18 X 24	Each	\$5.00	\$6.00
Maps - 24 X 36	Each	\$7.00	\$8.00
Maps - 36 X 48	Each	\$8.00	\$10.00
Custom Mapping - Planning and Zoning Projects Only	Per Hour	\$30.00	\$35.00
	Clerk of Court		
Certified Copies		\$5.00 + \$0.25 per page	\$5.00 + \$0.25 per page
Printouts for Family Court		.50 per page	.50 per page
Certified Printouts		\$5.00	\$5.00
Exemplified copies of orders	Per Document	\$10.00	\$10.00
Family Court Divorce Packets	Per Packet	\$27.00	\$27.00
_	ees are state mandate	ed	

2020-2021 Budget							
Description	Rate	FY 2020 Fees	FY 2021 Fees				
	Planning						
Sign Fees							
Less Than 50 Square Feet		No Fee	No Fee				
On Premise signs		\$150.00	\$150.00				
Billboard - off premise sign	New FY 2021		\$250.00				
Billboard I-85	New FY 2021		\$500.00				
Basic Plat Review - per parcel		\$25.00	\$25.00				
Subdivisions with creation of new parcels for recording							
2-10 New Parcels	Per Parcel	\$25.00	\$25.00				
11+ New Parcels		\$250 + \$15 Per Parcel	\$250 + \$15 Per Parcel				
Subdivisions NOT involving creation of new parcels for							
recording							
2-10 Dwelling Units	Per Unit	\$50.00	\$50.00				
11+ Dwelling Units		\$1,000 + \$50 Per Unit	\$1,000 + \$50 Per Unit				
Communication Towers - New Build		\$6,000.00	\$6,000.00				
Communication Towers - Collocate		\$3,000.00	\$3,000.00				
Communication Tower Fee -	Annual Fee	\$1,000.00	\$1,000.00				
Wi-Fi Tower -		\$250.00	\$500.00				
Group Homes		\$50.00	\$300.00				
Sexually Oriented Business	Annual Fee	\$1,000.00	\$2,500.00				
Sexually Oriented Business Employee	Per Employee	\$25.00	\$50.00				
Tattoo Facilities		\$1,000.00	\$1,000.00				
Non-CFD Rezoning Application Fee	Per Parcel	\$25.00	\$50.00				
Appeals, Variances, and Special Exception Application Fee		\$200.00	\$250.00				
Zoning Permit Fee		\$25.00	\$25.00				
Vegetation Removal Fee Application		\$100.00	\$100.00				
Development within the Vegetation	Per Project		\$100.00				
	County Council						
Audio CD	Per Event	\$5.00	\$5.00				
Deli	nquent Tax Collector						
Administrative Fee		\$10.00	\$10.00				

2020-2021 Budget							
Description	Rate	FY 2020 Fees	FY 2021 Fees				
	GIS						
Custom Production - Billed in 1/2 Hour Increments	Per Hour	\$35.00	\$35.00				
Roads Directory - Microsoft Access Database CD	Per CD	\$20.00	\$20.00				
Custom Scan and Prints	Per Hour	\$35.00	\$35.00				
GIS A - 8.5 X 11		\$3.00	\$3.00				
GIS B - 11 X 17		\$5.00	\$5.00				
GIS C - 18 X 24		\$6.00	\$6.00				
GIS D - 24 X 36		\$8.00	\$8.00				
GIS E - 36 X 48		\$10.00	\$10.00				
GIS A - 8.5 X 11 (Aerial Imagery) New for 2016		\$6.00	\$6.00				
GIS B - 11 X 14 (Aerial Imagery) New for 2016		\$10.00	\$10.00				
GIS B - 11 X 17 (Aerial Imagery) New for 2016		\$10.00	\$10.00				
GIS C - 18 X 24 (Aerial Imagery) New for 2016		\$12.00	\$12.00				
GIS D - 24 X 36 (Aerial Imagery) New for 2016		\$14.00	\$14.00				
GIS E - 36 X 48 (Aerial Imagery) New for 2016		\$16.00	\$16.00				
Tax Map Grid with Roads		\$3.00	\$3.00				
Voting Precincts and Council Districts		\$3.00	\$3.00				
Voting 1 recincts and Council Districts		ψο.σο	ψ0.00				
	Library						
Overdue Fines							
Books, Magazines, or Music CD's - Up to a Maximum of \$2.00		* 0.40	40.40				
Per Book, Magazine, or Music CD	Per Day	\$0.10	\$0.10				
Videos and DVD's - Up to a Maximum of \$5.00 Per Item	Per Day	\$0.50	\$0.50				
Items Borrowed Through Inter-Library Loan	Per Day, Per Item	\$0.50	\$0.50				
Miscellaneous	r or Bay, r or nom	ψο.σσ	ψ0.00				
Lost Materials - Books, CD's, Videos, etc.		original price of item	original price of item				
0 11 0 11 0 0 0 1 (0 11 11 5 11 11)		\$5.00 + price of	\$5.00 + price of				
South Carolina Room Research (By Mail or E-Mail)		\$5.00 + price of photocopies	\$5.00 + price of photocopies				
		photocopies	photocopies				
Lost Library Cards		photocopies \$2.00	photocopies \$2.00				
Lost Library Cards Black and White Prints		photocopies \$2.00 \$0.15	photocopies \$2.00 \$0.15				
Lost Library Cards Black and White Prints Color Prints	Annually *	photocopies \$2.00 \$0.15 \$0.50	photocopies \$2.00 \$0.15 \$0.50				
Lost Library Cards Black and White Prints Color Prints Out of County Card	Annually *	photocopies \$2.00 \$0.15	photocopies \$2.00 \$0.15				
Lost Library Cards Black and White Prints Color Prints Out of County Card * Not charged to patrons from Anderson and Pickens Counties v		photocopies \$2.00 \$0.15 \$0.50	photocopies \$2.00 \$0.15 \$0.50				
Lost Library Cards Black and White Prints Color Prints Out of County Card		photocopies \$2.00 \$0.15 \$0.50	photocopies \$2.00 \$0.15 \$0.50				
Lost Library Cards Black and White Prints Color Prints Out of County Card * Not charged to patrons from Anderson and Pickens Counties v		photocopies \$2.00 \$0.15 \$0.50	photocopies \$2.00 \$0.15 \$0.50				
Lost Library Cards Black and White Prints Color Prints Out of County Card * Not charged to patrons from Anderson and Pickens Counties v	vho are in good standing	photocopies \$2.00 \$0.15 \$0.50	photocopies \$2.00 \$0.15 \$0.50				
Lost Library Cards Black and White Prints Color Prints Out of County Card * Not charged to patrons from Anderson and Pickens Counties v Standing. Custom Production - Billed in 1/2 Hour Increments	Assessor Per Hour	photocopies \$2.00 \$0.15 \$0.50 \$20.00	photocopies \$2.00 \$0.15 \$0.50 \$20.00				
Lost Library Cards Black and White Prints Color Prints Out of County Card * Not charged to patrons from Anderson and Pickens Counties v Standing. Custom Production - Billed in 1/2 Hour Increments Roads Directory - Microsoft Access Database CD	who are in good standing Assessor	\$2.00 \$0.15 \$0.50 \$20.00 \$35.00 \$20.00	\$2.00 \$0.15 \$0.50 \$20.00 \$35.00 \$20.00				
Lost Library Cards Black and White Prints Color Prints Out of County Card * Not charged to patrons from Anderson and Pickens Counties v Standing. Custom Production - Billed in 1/2 Hour Increments Roads Directory - Microsoft Access Database CD Custom Scan and Prints	Assessor Per Hour Per CD	\$2.00 \$0.15 \$0.50 \$20.00 \$35.00 \$35.00 \$35.00	\$2.00 \$0.15 \$0.50 \$20.00 \$35.00 \$35.00				
Lost Library Cards Black and White Prints Color Prints Out of County Card * Not charged to patrons from Anderson and Pickens Counties v Standing. Custom Production - Billed in 1/2 Hour Increments Roads Directory - Microsoft Access Database CD Custom Scan and Prints GIS A - 8.5 X 11	Assessor Per Hour Per CD	\$2.00 \$0.15 \$0.50 \$20.00 \$35.00 \$35.00 \$35.00 \$35.00	\$2.00 \$0.15 \$0.50 \$20.00 \$35.00 \$35.00 \$35.00 \$35.00				
Lost Library Cards Black and White Prints Color Prints Out of County Card * Not charged to patrons from Anderson and Pickens Counties v Standing. Custom Production - Billed in 1/2 Hour Increments Roads Directory - Microsoft Access Database CD Custom Scan and Prints GIS A - 8.5 X 11 GIS B - 11 X 17	Assessor Per Hour Per CD	\$2.00 \$0.15 \$0.50 \$20.00 \$35.00 \$35.00 \$35.00 \$35.00 \$35.00 \$35.00	\$2.00 \$0.15 \$0.50 \$20.00 \$35.00 \$35.00 \$35.00 \$35.00 \$35.00 \$35.00				
Lost Library Cards Black and White Prints Color Prints Out of County Card * Not charged to patrons from Anderson and Pickens Counties v Standing. Custom Production - Billed in 1/2 Hour Increments Roads Directory - Microsoft Access Database CD Custom Scan and Prints GIS A - 8.5 X 11 GIS B - 11 X 17 GIS C - 18 X 24	Assessor Per Hour Per CD	\$2.00 \$0.15 \$0.50 \$20.00 \$20.00 \$35.00 \$35.00 \$35.00 \$35.00 \$35.00 \$35.00 \$6.00	\$2.00 \$0.15 \$0.50 \$20.00 \$35.00 \$20.00 \$35.00 \$3.00 \$5.00 \$6.00				
Lost Library Cards Black and White Prints Color Prints Out of County Card * Not charged to patrons from Anderson and Pickens Counties v Standing. Custom Production - Billed in 1/2 Hour Increments Roads Directory - Microsoft Access Database CD Custom Scan and Prints GIS A - 8.5 X 11 GIS B - 11 X 17 GIS C - 18 X 24 GIS D - 24 X 36	Assessor Per Hour Per CD	\$2.00 \$0.15 \$0.50 \$20.00 \$20.00 \$35.00 \$20.00 \$35.00 \$35.00 \$35.00 \$35.00 \$35.00 \$35.00 \$35.00	\$2.00 \$0.15 \$0.50 \$20.00 \$35.00 \$20.00 \$35.00 \$3.00 \$5.00 \$6.00 \$8.00				
Lost Library Cards Black and White Prints Color Prints Out of County Card * Not charged to patrons from Anderson and Pickens Counties v Standing. Custom Production - Billed in 1/2 Hour Increments Roads Directory - Microsoft Access Database CD Custom Scan and Prints GIS A - 8.5 X 11 GIS B - 11 X 17 GIS C - 18 X 24 GIS D - 24 X 36 GIS E - 36 X 48	Assessor Per Hour Per CD	\$2.00 \$0.15 \$0.50 \$20.00 \$20.00 \$35.00 \$35.00 \$3.00 \$5.00 \$6.00 \$8.00 \$10.00	\$2.00 \$0.15 \$0.50 \$20.00 \$35.00 \$35.00 \$35.00 \$3.00 \$5.00 \$6.00 \$8.00 \$10.00				
Lost Library Cards Black and White Prints Color Prints Out of County Card * Not charged to patrons from Anderson and Pickens Counties v Standing. Custom Production - Billed in 1/2 Hour Increments Roads Directory - Microsoft Access Database CD Custom Scan and Prints GIS A - 8.5 X 11 GIS B - 11 X 17 GIS C - 18 X 24 GIS D - 24 X 36 GIS E - 36 X 48 GIS A - 8.5 X 11 (Aerial Imagery) New for 2016	Assessor Per Hour Per CD	\$2.00 \$0.15 \$0.50 \$20.00 \$20.00 \$35.00 \$35.00 \$35.00 \$35.00 \$3.00 \$5.00 \$6.00 \$8.00 \$10.00	\$2.00 \$0.15 \$0.50 \$20.00 \$35.00 \$35.00 \$35.00 \$3.00 \$5.00 \$6.00 \$10.00 \$6.00				
Lost Library Cards Black and White Prints Color Prints Out of County Card * Not charged to patrons from Anderson and Pickens Counties v Standing. Custom Production - Billed in 1/2 Hour Increments Roads Directory - Microsoft Access Database CD Custom Scan and Prints GIS A - 8.5 X 11 GIS B - 11 X 17 GIS C - 18 X 24 GIS D - 24 X 36 GIS E - 36 X 48 GIS A - 8.5 X 11 (Aerial Imagery) New for 2016 GIS B - 11 X 14 (Aerial Imagery) New for 2016	Assessor Per Hour Per CD	\$2.00 \$0.15 \$0.50 \$20.00 \$20.00 \$35.00 \$35.00 \$35.00 \$3.00 \$5.00 \$6.00 \$10.00 \$10.00	\$2.00 \$0.15 \$0.50 \$20.00 \$35.00 \$20.00 \$35.00 \$35.00 \$5.00 \$6.00 \$8.00 \$10.00				
Lost Library Cards Black and White Prints Color Prints Out of County Card * Not charged to patrons from Anderson and Pickens Counties v Standing. Custom Production - Billed in 1/2 Hour Increments Roads Directory - Microsoft Access Database CD Custom Scan and Prints GIS A - 8.5 X 11 GIS B - 11 X 17 GIS C - 18 X 24 GIS D - 24 X 36 GIS E - 36 X 48 GIS A - 8.5 X 11 (Aerial Imagery) New for 2016 GIS B - 11 X 14 (Aerial Imagery) New for 2016 GIS B - 11 X 17 (Aerial Imagery) New for 2016	Assessor Per Hour Per CD	\$2.00 \$0.15 \$0.50 \$20.00 \$20.00 \$35.00 \$35.00 \$35.00 \$3.00 \$5.00 \$6.00 \$8.00 \$10.00 \$10.00	\$2.00 \$0.15 \$0.50 \$20.00 \$35.00 \$20.00 \$35.00 \$35.00 \$3.00 \$5.00 \$6.00 \$10.00 \$10.00				
Lost Library Cards Black and White Prints Color Prints Out of County Card * Not charged to patrons from Anderson and Pickens Counties v Standing. Custom Production - Billed in 1/2 Hour Increments Roads Directory - Microsoft Access Database CD Custom Scan and Prints GIS A - 8.5 X 11 GIS B - 11 X 17 GIS C - 18 X 24 GIS D - 24 X 36 GIS E - 36 X 48 GIS A - 8.5 X 11 (Aerial Imagery) New for 2016 GIS B - 11 X 17 (Aerial Imagery) New for 2016 GIS B - 11 X 17 (Aerial Imagery) New for 2016 GIS B - 11 X 17 (Aerial Imagery) New for 2016 GIS C - 18 X 24 (Aerial Imagery) New for 2016	Assessor Per Hour Per CD	\$2.00 \$0.15 \$0.50 \$20.00 \$20.00 \$35.00 \$35.00 \$35.00 \$3.00 \$5.00 \$6.00 \$10.00 \$10.00 \$10.00 \$11.00	\$2.00 \$0.15 \$0.50 \$20.00 \$35.00 \$20.00 \$35.00 \$35.00 \$3.00 \$5.00 \$6.00 \$10.00 \$10.00 \$10.00				
Lost Library Cards Black and White Prints Color Prints Out of County Card * Not charged to patrons from Anderson and Pickens Counties v Standing. Custom Production - Billed in 1/2 Hour Increments Roads Directory - Microsoft Access Database CD Custom Scan and Prints GIS A - 8.5 X 11 GIS B - 11 X 17 GIS C - 18 X 24 GIS D - 24 X 36 GIS E - 36 X 48 GIS A - 8.5 X 11 (Aerial Imagery) New for 2016 GIS B - 11 X 17 (Aerial Imagery) New for 2016 GIS B - 11 X 17 (Aerial Imagery) New for 2016 GIS C - 18 X 24 (Aerial Imagery) New for 2016 GIS C - 18 X 24 (Aerial Imagery) New for 2016 GIS C - 18 X 24 (Aerial Imagery) New for 2016 GIS D - 24 X 36 (Aerial Imagery) New for 2016	Assessor Per Hour Per CD	\$2.00 \$0.15 \$0.50 \$20.00 \$20.00 \$35.00 \$35.00 \$35.00 \$35.00 \$3.00 \$5.00 \$6.00 \$10.00 \$10.00 \$10.00 \$12.00 \$14.00	\$2.00 \$0.15 \$0.50 \$20.00 \$35.00 \$20.00 \$35.00 \$35.00 \$3.00 \$5.00 \$6.00 \$10.00 \$10.00 \$10.00 \$12.00 \$14.00				
Lost Library Cards Black and White Prints Color Prints Out of County Card * Not charged to patrons from Anderson and Pickens Counties v Standing. Custom Production - Billed in 1/2 Hour Increments Roads Directory - Microsoft Access Database CD Custom Scan and Prints GIS A - 8.5 X 11 GIS B - 11 X 17 GIS C - 18 X 24 GIS D - 24 X 36 GIS E - 36 X 48 GIS A - 8.5 X 11 (Aerial Imagery) New for 2016 GIS B - 11 X 17 (Aerial Imagery) New for 2016 GIS B - 11 X 17 (Aerial Imagery) New for 2016 GIS C - 18 X 24 (Aerial Imagery) New for 2016 GIS C - 18 X 24 (Aerial Imagery) New for 2016 GIS C - 18 X 24 (Aerial Imagery) New for 2016 GIS C - 36 X 48 (Aerial Imagery) New for 2016 GIS D - 24 X 36 (Aerial Imagery) New for 2016	Assessor Per Hour Per CD	\$2.00 \$0.15 \$0.50 \$20.00 \$20.00 \$35.00 \$35.00 \$35.00 \$35.00 \$3.00 \$5.00 \$6.00 \$10.00 \$10.00 \$10.00 \$12.00 \$14.00 \$16.00	\$2.00 \$0.15 \$0.50 \$20.00 \$35.00 \$20.00 \$35.00 \$3.00 \$5.00 \$6.00 \$10.00 \$10.00 \$10.00 \$12.00 \$14.00 \$16.00				
Lost Library Cards Black and White Prints Color Prints Out of County Card * Not charged to patrons from Anderson and Pickens Counties v Standing. Custom Production - Billed in 1/2 Hour Increments Roads Directory - Microsoft Access Database CD Custom Scan and Prints GIS A - 8.5 X 11 GIS B - 11 X 17 GIS C - 18 X 24 GIS D - 24 X 36 GIS E - 36 X 48 GIS A - 8.5 X 11 (Aerial Imagery) New for 2016 GIS B - 11 X 17 (Aerial Imagery) New for 2016 GIS B - 11 X 17 (Aerial Imagery) New for 2016 GIS C - 18 X 24 (Aerial Imagery) New for 2016 GIS C - 18 X 24 (Aerial Imagery) New for 2016 GIS C - 36 X 48 (Aerial Imagery) New for 2016 GIS D - 24 X 36 (Aerial Imagery) New for 2016 GIS D - 36 X 48 (Aerial Imagery) New for 2016 GIS E - 36 X 48 (Aerial Imagery) New for 2016 Tax Map Grid with Roads	Assessor Per Hour Per CD	\$2.00 \$0.15 \$0.50 \$20.00 \$20.00 \$35.00 \$35.00 \$35.00 \$3.00 \$5.00 \$6.00 \$10.00 \$10.00 \$10.00 \$12.00 \$14.00 \$16.00 \$3.00	\$2.00 \$0.15 \$0.50 \$20.00 \$35.00 \$35.00 \$35.00 \$3.00 \$5.00 \$6.00 \$10.00 \$10.00 \$10.00 \$12.00 \$14.00 \$16.00 \$3.00				
Lost Library Cards Black and White Prints Color Prints Out of County Card * Not charged to patrons from Anderson and Pickens Counties v Standing. Custom Production - Billed in 1/2 Hour Increments Roads Directory - Microsoft Access Database CD Custom Scan and Prints GIS A - 8.5 X 11 GIS B - 11 X 17 GIS C - 18 X 24 GIS D - 24 X 36 GIS E - 36 X 48 GIS A - 8.5 X 11 (Aerial Imagery) New for 2016 GIS B - 11 X 17 (Aerial Imagery) New for 2016 GIS B - 11 X 17 (Aerial Imagery) New for 2016 GIS C - 18 X 24 (Aerial Imagery) New for 2016 GIS C - 18 X 24 (Aerial Imagery) New for 2016 GIS C - 18 X 24 (Aerial Imagery) New for 2016 GIS C - 36 X 48 (Aerial Imagery) New for 2016 GIS D - 24 X 36 (Aerial Imagery) New for 2016	Assessor Per Hour Per CD	\$2.00 \$0.15 \$0.50 \$20.00 \$20.00 \$35.00 \$35.00 \$35.00 \$35.00 \$3.00 \$5.00 \$6.00 \$10.00 \$10.00 \$10.00 \$12.00 \$14.00 \$16.00	\$2.00 \$0.15 \$0.50 \$20.00 \$35.00 \$20.00 \$35.00 \$3.00 \$5.00 \$6.00 \$10.00 \$10.00 \$10.00 \$12.00 \$14.00				

L	020-2021 Budget		
Description	Rate	FY 2020 Fees	FY 2021 Fees
Parks,	Recreation and Tourism		
Admission Fees (All Parks)			
Daily Parking	Per Vehicle	\$2.00	\$3.00
Daily Parking	Per Boat and Trailer	\$5.00	\$5.00
Annual Pass-Calendar Year (Commercial Use)	Per Boat and/or Trailer	\$100.00	\$100.00
Annual Pass - Calendar Year (Oconee County Residents)		\$25.00	\$25.00
Annual Pass - Calendar Year - Discounted for Senior Citizen (62+ Years Old), Legally Disabled, and Veterans		FREE	FREE
Annual Pass - Calendar Year - Out of County, South Carolina Residents		\$50.00	\$50.00
Annual Pass - Calendar Year - Out of County, South Carolina			
Residents Discounted for Senior Citizen (62+ Years Old), Legally Disabled, and Veterans		\$40.00	\$40.00
Camping (All Parks)			
Oconee County Resident	Per Night	\$20.00	\$20.00
Non-Resident	Per Night	\$25.00	\$25.00
Waterfront Site - Oconee County Resident	Per Night	\$25.00	\$25.00
Waterfront Site - Non-Resident	Per Night	\$30.00	\$30.00
Winter Camping Rate (November 1 - February 28)	Per Night	\$15.00	\$15.00
All campers must have current license plates.			
No site may be occupied for more than thirty (30) days.			
Building Reservations (All Parks)			
Moving to full day rentals only, except Chau Ram			
Recreation Building - 1 to 100 People	Full Day Only	\$100.00	\$100.00
Recreation Building - 101 to 200 People	Full Day Only	\$200.00	\$200.00
Recreation Building - 201 to 300 People	Full Day Only	Must Call to set up	Must Call to set up
Recreation Building - 301 or More People	Full Day Only	Must Call to set up	Must Call to set up
Picnic Shelters			
Chau Ram Park			
Shelter #1 - Maximum Number of 36 People	1/2 Day	\$30.00	\$30.00
Shelter #2 - Maximum Number of 36 People	1/2 Day	\$20.00	\$30.00
Shelter #3 - Maximum Number of 12 People	1/2 Day	\$20.00	\$20.00
Gazebo #1 - Maximum Number of 12 People	1/2 Day	\$20.00	\$20.00
Gazebo #2 - Maximum Number of 12 People	1/2 Day	\$20.00	\$20.00
Recreation Building - 1 to 50 People	1/2 Day	\$50.00	\$50.00
Recreation Building - 51 to 100 People	1/2 Day	\$100.00	\$100.00
Recreation Building - 101 to 150 People	1/2 Day	\$150.00	\$150.00
Recreation Building - 151 to 200 People	1/2 Day	\$175.00	\$175.00
South Cove Park	Í		
Pavilion	Full Day Only	\$75.00	\$75.00
High Falls Park	, ,		
Patio Deck-Max Number of 100 People	Full Day Only	\$75.00	\$75.00
Point Shelter Max Number of 70 People	Full Day Only	\$75.00	\$75.00
Weddings and Rehearsals			
Weddings	1/2 Day	\$250.00	\$250.00
Weddings	Full Day	\$500.00	\$500.00

Description	Rate	FY 2020 Fees	FY 2021 Fees
Р	arks, Recreation and Tourism		
Rehearsal Dinners and Receptions (For Off-Site Wedo	dings)		
Less Than 100 People	1/2 Day	\$100.00	\$100.00
Less Than 100 People	Full Day	\$200.00	\$200.00
101 to 150 People	1/2 Day	\$150.00	\$150.00
101 to 150 People	Full Day	\$300.00	\$300.00
151 to 200 People	1/2 Day	\$175.00	\$175.00
151 to 200 People	Full Day	\$350.00	\$350.00
Miscellaneous			
Tennis	Per Hour to Reserve	\$5.00	\$5.00
Miniature Golf	Per Game	\$3.00	\$3.00
Softball Field	Per Hour to Reserve	\$5.00	\$5.00
Volleyball	Per Hour to Reserve	\$5.00	\$5.00
Non-Camper Dump Fee To Use Dump Station	Per Use	\$5.00	\$5.00

20	20-2021 Budget		
Description	Rate	FY 2020 Fees	FY 2021 Fees
	Probate		
Estate and Conservatorship Fees			
In estate and conservatorship proceedings, the fee shall be base	ed upon the gross value		
(1) Property Valuation Less Than \$5,000	a aport ino grood value	\$25.00	\$25.00
(2) Property Valuation cess Than \$3,000 (2) Property Valuation of \$5,000.00 But Less Than \$20,000		\$45.00	\$60.00
			·
(3) Property Valuation of \$20,000.00 But Less Than \$60,000		\$67.50	\$100.00
(4) Property Valuation of \$60,000.00 But Less Than \$100,000		\$95.00	\$150.00
(5) Property Valuation of \$100,000.00 But Less Than \$600,000		\$95.00 + 0.15 of one percent of the property valuation between \$100,000 and \$600,000	\$95.00 + 0.15 of one percent of the property valuation between \$100,000 and \$600,000
(6) Property Valuation of \$600,000.00 or Higher Amount		Set forth in item (5) above + 0.25 of one percent of the property valuation above \$600,000	Set forth in item (5) above + 0.25 of one percent of the property valuation above \$600,000
Filing Affidavit for Collection of Personal Property Under Section 62-3-1201, the Fee Pursuant to Items (1) Through (6) Above Based Upon Property Valuation Shown		See items (1) through (6) above	See items (1) through (6) above
Filing Affidavit for Collection of Personal Property Where the Property Valuation Is Less Than \$100.00		\$12.50	\$12.50
Filing Initial Petition In Any Action or Proceeding Other Than Items (1) Through (6) Above, Same Fee as Charged for Filing Civil Actions In Circuit Court		\$150.00	\$150.00
Issuing Cartified Copy		\$5.00 + \$0.25 per page	\$5.00 + \$0.25 per page
Issuing Certified Copy		copy fee	copy fee
Issuing Exemplified/Authenticated Copy		\$20.00	\$20.00
Filing Demands for Notice		\$5.00	\$5.00
Filing Conservatorship Accountings		\$10.00	\$10.00
Filing Conservatorship Orders		\$5.00	\$5.00
Recording Authenticated or Certified Record		\$20.00	\$20.00
Reopening Closed Estates		\$22.50	\$22.50
Appointment of Special, Temporary or Successor Personal Representative		\$22.50	\$22.50
Filing and Indexing Will Under Section 62-2-901		\$10.00	\$10.00
Certifying Appeal Record		\$10.00	\$10.00
Marriage Fees			
Marriage License - Domestic Violence Fund Fee/Each Marriage Application (State)		\$20.00	\$20.00
Marriage Ceremony Fee - Oconee County Resident		\$25.00	\$25.00
Marriage Ceremony Fee - Out of County Resident		\$25.00	\$25.00
Marriage License Fee - (Total Cost) - Oconee County Resident		\$30.00	\$30.00
Marriage License Fee - (Total Cost) - Out of County Resident		\$45.00	\$75.00
Certified Copy of Marriage License		\$5.00	\$5.00
Filing Marriage License Affidavit		\$1.00	\$1.00
Reforming or Correcting Marriage Record		\$6.75	\$6.75
Issuing Duplicate Marriage License		\$6.75	\$6.75
Newspaper Advertisement Fees		ψ0.7 0	ψο.7 Ο
Notice to Creditor - Daily Journal		\$225.00	\$225.00
-			
Affidavit of NTC Ad		\$5.00	\$5.00

2020	-zuz i Buuget		
Description	Rate	FY 2020 Fees	FY 2021 Fees
	ister of Deeds		
Deeds and Mortgages		\$10.00 more than 4 pages \$1.00 per additional	\$10.00 more than 4 pages \$1.00 per additional
Deed Stamps		\$3.70 per \$1,000 rounded up to next \$500	\$3.70 per \$1,000 rounded up to next \$500
Instrument Which Assigns, Transfers, or Releases Real Estate Mortgage		\$6.00 for first page \$1.00 for each additional	\$6.00 for first page \$1.00 for each additional
Affidavit of Missing Assignment		\$10.00	\$10.00
Lease, Contract of Sale, or Trust Indenture		\$10.00 more than 4 pages \$1.00 per additional	\$10.00 more than 4 pages \$1.00 per additional
Satisfaction of Real Estate Mortgage		\$5.00	\$5.00
Plat Larger Than 8.5 X 14		\$10.00	\$10.00
Plat of "Legal Size" Dimensions or Smaller		\$5.00	\$5.00
Plats Larger Than 17 X 24		\$20.00	\$20.00
Any Other Paper Affecting Title or Possession of Real Estate or Personal Property and Required by Law To Be Recorded, Except Judicial Records		\$10.00 more than 4 pages \$1.00 per additional	\$10.00 more than 4 pages \$1.00 per additional
Power of Attorney, Trustee Qualification, or Other Appointment		\$15.00 more that 4 pages \$1.00 per additional	\$15.00 more that 4 pages \$1.00 per additional
Mechanics Liens		\$10.00 more than 4 pages \$1.00 per additional	\$10.00 more than 4 pages \$1.00 per additional
Cancellation of Mechanics Lien		\$5.00	\$5.00
Uniform Commercial Code (UCC) Financing Statement Filing - UCC1 or UCC3		\$8.00; more than 2 pages \$10.00; more than two debtors \$10.00; each additional debtor more than two \$2.00; continuations \$8.00; amendments \$8.00;assignments \$8.00; partial release \$8.00	\$8.00; more than 2 pages \$10.00; more than two debtors \$10.00; each additional debtor more than two \$2.00; continuations \$8.00; amendments \$8.00;assignments \$8.00; partial release \$8.00
Public Finance Transaction and Manufactured Home Transactions		\$20.00	\$20.00
Copies Mailed \$1.00 to Certify		\$5.00 for 4 pages then \$.25 per additional page	\$5.00 for 4 pages then \$.25 per additional page
Copies - 8.5 X 11	Per Page	\$0.25	\$0.25
Copies - 8.5 X 14	Per Page	\$0.25	\$0.25
Copies - 11 X 17	Per Page	\$0.50	\$0.50

Description Rate		FY 2020 Fees	FY 2021 Fees	
R				
Sign Fee - Municipalities		materials cost	materials cost	
Sign Fee - Other		2.5 times the materials	2.5 times the materials	
Sign Fee - Other		cost	cost	
Encroachment Fee - Residential/Commercial		\$60.00	\$60.00	
Energoehment Foe Dovement Cut Foe (Contractor Only)		\$250.00 + \$10.00 per sq.	\$250.00 + \$10.00 per sq.	
Encroachment Fee - Pavement Cut Fee (Contractor Only)		ft.	ft.	
Encroachment Fee - Permit Extension		\$10.00	\$10.00	
Encroachment Fee - Re-Inspection		\$60.00	\$60.00	
Engage has and Engage Longitudinal World in DOW		\$60.00 + \$0.10 per linear	\$60.00 + \$0.10 per linear	
Encroachment Fee - Longitudinal Work in ROW		ft.	ft.	
Encroachment Fee - Annual Blanket Permit		\$1,000.00	\$1,000.00	
Deed Inspection Fee		\$1.50 per foot	\$1.50 per foot	
Road Inspection Fee		minimum \$600	minimum \$600	
Storm Water Food		2.5 times the materials	2.5 times the materials	
Storm Water Fees		cost	cost	

Rock Quarry					
Rock Sales	Price	per ton			
# 1 Crusher Run 1 1/2"	\$11.60	\$11.60			
# 2 Crusher Run (Sap Rock)	\$9.35	\$9.35			
# 3 Surge 2" x 3"	\$12.85	\$13.35			
# 4 Screenings	\$6.10	\$6.60			
# 5 57: 1"	\$12.60	\$13.10			
# 6 789: 3/8" x 1/2"	\$12.10	\$12.60			
# 7 Class A Rip Rap 4" x 8"	\$14.35	\$14.85			
# 8 Class B Rip Rap 9" x 15"	\$14.60	\$15.10			
# 9 Asphalt Sand	\$9.85	\$10.35			
# 11 6M 3/8" x 1"	\$10.35	\$10.35			
#13 Class E Rip Rap (Boulders Larger than 27")	\$19.85	\$20.35			
#14 Flat Boulders	\$22.85	\$23.35			
#15 Class C Rip Rap 15" x 21"	\$14.85	\$15.35			
#16 Class D Rip Rap 21 1/2" x 27"	\$15.10	\$15.60			
#17 Dirt Sales per Ton	\$1.00	\$1.00			
Credit					
Credit Application Fee	\$60.00	\$60.00			

* Quarry Manager may substitute one product, close in scale, for another due to availabilities.

	Sheriff Sheriff						
Civil Fees							
Mechanics Liens	Each	\$10.00	\$10.00				
Subpoenas	Each	\$10.00	\$10.00				
Foreclosures	Each	\$25.00	\$25.00				
Judgments	Each	\$25.00	\$25.00				
Writs	Each	\$25.00	\$25.00				
Trespass Notice	Each	\$15.00	\$15.00				
Other	Each	\$15.00	\$15.00				
Miscellaneous							
Incident Reports	Each	\$2.00	\$2.00				
Record Check	Each	\$5.00	\$5.00				
Executions	Each	\$25.00	\$25.00				

	ozo zoz i Baagot		
Description	Rate	FY 2020 Fees	FY 2021 Fees
	Solid Waste		
MSW Transfer Station Tipping Fee- House-Hold	Per Ton	\$50.00	\$50.00
MSW Transfer Station Tipping Fee - Commercial	Per Ton		\$60.00
C and D Landfill Tipping Fee (Rate was last set in 2008.)	Per Ton	\$30.00	\$30.00
Mulch	Per Scoop	\$10.60	\$10.60
Railroad Ties	Per Ton	\$55.00	\$55.00
Asbestos	Per Ton	\$85.00	\$85.00
Solid Waste License's			
Commercial/Industrial	Per Entity	\$100.00	\$100.00
Residential	Per Entity	\$40.00	\$40.00
Combined	Per Entity	\$120.00	\$125.00
Miscellaneous			
Truck Decal	Each	\$5.00	\$5.00
Credit			
Credit Application Fee		\$60.00	\$60.00
Billing Late Fee after 15 day grace period		3%	3%
	Solicitor		
	Solicitor	\$50 for checks <\$500;	\$50 for checks <\$500;
Worthless Check Fee		\$50 for checks <\$500, \$100 dollars for checks \$500.01 to \$1000; and \$150 for checks >\$1000.01	\$100 dollars for checks \$500.01 to \$1000; and \$150 for checks >\$1000.01
Decel For	Treasurer	\$1.00	¢4.00
Decal Fee	Each	\$1.00	\$1.00
Bad Check Fee Replacement Check Fee	Each Each	\$30.00 \$30.00	\$30.00 \$30.00

Oconee County, South Carolina Emergency Services Protection District Special Revenue Fund 2020-2021 Budget

		.020-2021 Buc				
Description	FY 2016 Actual	FY 2017 Actual	FY 2018 Actual	FY 2019 Actual	FY 2020 Budget	FY 2021 Admin Recommended
Number of Mills	2.9	2.9	2.9	2.9	2.9	2.9
Revenues Emergency Services Protection District Millage	1,460,097	1,485,135	1,509,945	1,512,019	1,500,000	1,512,000
Total Revenues	1,460,097	1,485,135	1,509,945	1,512,019	1,500,000	1,512,000
Expenditures	1,100,001	1,100,100	1,000,010	,,,,,,,,,,,,,,,,,,,,,,,,,,,,,,,,,,,,,,,	1,000,000	1,012,000
Equipment Maintenance	29,590	52,183	116,948	63,704	46,000	56,000
Telecommunication	9.100	9,132	9,026	8,843	10,000	10,000
Maintenance Bldg Grounds	-	-	6	-	500	500
Gas and Fuel Oil	3,099	3,159	5,602	3,661	4,000	4,000
Electricity	4,474	6,405	8,893	10,642	8,000	8,000
Water/Sewer/Garbage	1,506	1,637	1,767	1,505	3,500	3,500
Small Equipment	353,979	313,743	-		8,000	10,000
Non Capital IT Equip	-	-	-		-	-
Operation - Pickett Post	-	-	-	3,278		
Uniforms/Clothing	-	-	-	-	-	-
Equipment, Capital Exp	-	-	-	-	-	-
Buildings, Capital Exp	512,072	14,771	171,171	9,205	-	-
Land, Capital Exp	25,765	-	-	-	-	-
Vehicles, Capital Exp	15,540	-	28,192	-	-	-
Fire Trucks, Capital Exp	226,500	195,772	-	-	-	-
Grant to Independent Agencies/Basic Station Exp	859,750	871,000	1,131,625	1,149,119	1,215,000	1,155,000
Volunteer Compensation	136,309	159,151	242,216	218,250	205,000	200,000
Vehicle Maintenance	-	-	-	-	-	-
Total Department 107	2,177,684	1,626,954	1,715,446	1,468,207	1,500,000	1,447,000
Other Financing Sources Insurance Recoveries	-	-	-	-	-	
Change in Fund Balance	(717,587)	(141,819)	(205,501)	43,812	-	65,000
Beginning Fund Balance	1,342,000	624,413	482,594	277,093	320,905	320,905
Ending Fund Balance	624,413	482,594	277,093	320,905	320,905	385,905

Moved \$302,000 from Small Equipment to Basic Station Exp due to all funds are paid out of this line.

Oconee County, South Carolina Sheriff Victims' Services Special Revenue Fund (210) 2020-2021 Budget

Description	FY 2016 Actual	FY 2017 Actual	FY 2018 Actual	FY 2019 Actual	FY 2020 Budget	FY 2021 Admin Recommended
Revenues						
Assessments	29,671	49,718	32,707	30,807	31,000	30,000
Surcharges	27,278	89,440	22,943	23,163	26,000	24,000
General Fund Transfer	70,000	107,000	95,000	50,000	85,000	72,000
Total Revenues	126,949	246,158	150,650	103,970	142,000	126,000
Expenditures						
Salaries and Fringe	145,162	151,094	159,090	154,817	152,541	123,336
Pay Increase including Fringe						3,887
Total Expenditures	145,162	151,094	159,090	154,817	152,541	127,223
Change in Fund Balance	(18,213)	95,064	(8,440)	(50,847)	(10,541)	(1,223)
Beginning Fund Balance	(4,315)	(22,528)	72,536	64,096	13,249	2,708
Ending Fund Balance	(22,528)	72,536	64,096	13,249	2,708	1,485

Oconee County, South Carolina Solicitor Victims' Services Special Revenue Fund (215) 2020-2021 Budget

Description	FY 2016 Actual	FY 2017 Actual	FY 2018 Actual	FY 2019 Actual	FY 2020 Budget	FY 2021 Admin Recommended
Revenues						
Assessments	8,802	3,144	4,718	2,214	3,000	3,000
Surcharges	36,818	32,332	18,806	22,182	20,000	20,000
General Fund Transfer	13,000	38,000	30,000	30,000	55,000	52,000
Total Revenues	58,620	73,476	53,524	54,396	78,000	75,000
Expenditures						
Salaries and Fringe	64,536	67,499	71,349	68,106	70,698	74,319
Pay Increase including Fringe						1,903
	64,536	67,499	71,349	68,106	70,698	76,222
Change in Fund Balance	(5,916)	5,977	(17,825)	(13,710)	7,302	(1,222)
Beginning Fund Balance	25,695	19,779	25,756	7,931	(5,779)	1,523
Ending Fund Balance	19,779	25,756	7,931	(5,779)	1,523	301

Oconee County, South Carolina 911 Communications Special Revenue Fund (225) 2020-2021 Budget

Description	FY 2016 Actual	FY 2017 Actual	FY 2018 Actual	FY 2019 Actual	FY 2020 Budget	FY 2021 Admin Recommended
Revenues						
AT&T E-911 Surcharge Taxes	186,885	171,223	143,119	148,834	160,000	160,000
Competitive Local Exchange Carrier Taxes	145,286	131,964	44,427	67,552	60,000	60,000
State Wireless Funding	81,005	87,019	73,094	142,585	70,000	70,000
Budget and Control Board Funding	507,950	243,492	186,026	328,230	200,000	200,000
Total Revenues	921,126	633,698	446,666	687,201	490,000	490,000
Travel	-	-	-	351	-	1,000
Equipment Maintenance	111,628	418,674	264,946	230,299	600,000	300,000
Telecommunications	109,546	108,542	107,669	100,016	150,000	150,000
Data Processing	-	-	-	20,757	-	50,000
Staff Development	9,659	4,718	14,278	7,294	7,000	7,000
Small Capital	21,454	10,703	911	10,312	10,000	20,000
Operational	3,042	5,214	925	1,922	6,000	6,000
Non-Cap IT Eq/Software	4,775	-	3,481	-	-	20,000
Equipment, Capital Expenditure	13,837	398,242	48,530	-	200,000	200,000
IT Equip, Capital Expenditure	-	54,783	49,160	67,019	-	200,000
Grant to Indep Agency	19,916	3,559	8,184	-	30,000	30,000
Total Expenditures	293,857	1,004,435	498,084	437,970	1,003,000	984,000
Change in Fund Balance	627,269	(370,737)	(51,418)	249,231	(513,000)	(494,000)
Beginning Fund Balance	1,087,122	1,714,391	1,343,654	1,292,236	1,541,467	1,028,467
Ending Fund Balance	1,714,391	1,343,654	1,292,236	1,541,467	1,028,467	534,467

Oconee County, South Carolina Tri-County Technical College Special Revenue Fund (250) 2020-2021 Budget

			z i Baaget			
Description Number of Mills	FY 2016 Actual 2.1	FY 2017 Actual 2.1	FY 2018 Actual 3.0	FY 2019 Actual 3.0	FY 2020 Budget 3.0	FY 2021 Admin Recommended 3.0
Tri-County Technical College	1,168,539	1,188,222	1,689,571	1,729,564	1,670,000	1,700,000
Total Revenues	1,168,539	1,188,222	1,689,571	1,729,564	1,670,000	1,700,000
Expenditures						
Pendleton Upgrade	-	-	445,813	486,900	485,200	484,000
County Contribution	1,086,000	1,066,000	1,066,687	1,103,500	1,100,000	1,120,000
Total Expenditures	1,086,000	1,066,000	1,512,500	1,590,400	1,585,200	1,604,000
Transfer to General Fund	(700,000)	-	-	-	-	_
Change in Fund Balance	(617,461)	122,222	177,071	139,164	84,800	96,000
Beginning Fund Balance	1,044,835	427,374	549,596	726,667	865,831	950,631
Ending Fund Balance	427,374	549,596	726,667	865,831	950,631	1,046,631

Oconee County, South Carolina Road Maintenance Millage - 2.1 (Fund 260) 2020-2021 Budget

			J			
Description Number of Mills	FY 2016 Actual 2.1	FY 2017 Actual 2.1	FY 2018 Actual 2.1	FY 2019 Actual 2.1	FY 2020 Budget 2.1	FY 2021 Admin Recommended 2.1
Road Maintenance Millage	1,169,544	1,182,452	1,200,185	1,209,727	1,171,920	1,171,920
National Forestry Title I	192,692	222,557	177,812	161,947	220,000	220,000
Interest	-	-	-	-	-	-
Total Revenues	1,362,236	1,405,009	1,377,997	1,371,674	1,391,920	1,391,920
Expenditures						
Professional - Road Inventory	278,439	768,167	32,641	33,012	40,000	40,000
Maintenance / Repair Road Paving	88,348	-	-	10,633	-	-
Gravel Use	183,083	169,422	212,832	265,967	200,000	250,000
Operational	144,154	145,189	148,852	191,093	210,000	210,000
Road Paving	412,076	63,937	-	-	800,000	1,800,000
Site Prep	-	17,536	-	-	-	-
Interfund Transfer Out - 013	-	-	-	6,715		
Capital Land	-	-	-	4,317		
National Forestry	-	-	-	-	220,000	220,000
Total Expenditures	1,106,100	1,164,251	394,325	511,737	1,470,000	2,520,000
Change in Fund Balance	256,136	240,758	983,672	859,937	(78,080)	(1,128,080)
Beginning Fund Balance	779,338	1,035,474	1,276,232	2,259,904	3,119,841	3,041,761
Ending Fund Balance	1,035,474	1,276,232	2,259,904	3,119,841	3,041,761	1,913,681

Oconee County, South Carolina Economic Development Capital Projects Fund 2020-2021 Budget

	20	20-2021 Budg	CL			
Description	FY 2016 Actual	FY 2017 Actual	FY 2018 Actual	FY 2019 Actual	FY 2020 Budget	FY 2021 Admin Recommended
Number of Mills	2.2	2.2	1.1	1.1	2.4	2.4
Economic Development Millage	1,220,620	1,240,254	664,252	633,820	1,327,873	1,327,873
FILOT	1,220,020	-	6,989	416,273	500,000	500,000
Timber Sales	158,645	-	-		-	-
Utility Tax Credits	50,000	100,000	40,792	200,000	-	_
Site Certification Reimbursement	69,184	-	-	,	-	-
Destination Oconee	-	50,821	-		-	-
Interest Earnings	821	20,694	18,667	16,323	-	-
Misc Income	6,549	6,080	-		-	-
State Grants						
RIA	-	-	-	500,000	-	-
SCDOC Grant	-	- 40.500	105,000		-	-
Misc State Grant	-	49,500	-		-	-
Endovel Cronto						
Federal Grants ARC - Walhalla High School Sewer	-		-			
ARC - Wainalia High School Sewer ARC Grant	-	279,759	-		-	_
ARC Grant GCCP Pump Station	310,608	213,133	-		<u>-</u>	-
EPA Grant GCCP Pump Station	220,241	174,392	_			_
El A Grant Gool 1 amp Gration	220,241	114,002				
Total Economic Development Financing Sources	2 020 000	4 024 500	025 700	4.700.440	4 007 070	4 007 070
Sources	2,036,668	1,921,500	835,700	1,766,416	1,827,873	1,827,873
General						
Professional	871	4,201	32.217	9,056	_	_
Electrical	-	7,789	8,264	8,269	-	-
Capital Pump Station Local Funds	837,065	534,964	-	-	-	-
OJRSA Annual SWAG Payment	-	1,900,000	-		-	-
Land Transfer to Company	-	-	551,092		-	-
Land Transfer to Company	-	-	2,380,835		-	-
Building Transfer to Company	-	-	477,355		-	-
Site Transfer to Company	-	-	553		-	-
Capital Building	-	-	-	-	-	
Diesel	-	-	22,225	351	4 007 070	4 007 070
Misc (Gravel, Depreciation, etc.)	-	-	-	114,380	1,827,873	1,827,873
Deliver the Original and the deliver (00000)			75.000			
Palmetto Conservation Foundation (00028) Destination Oconee Grant (00044)	- 24 500	75.004	75,000	40,000	-	-
CASTO (00047)	24,500 600,000	75,821		16,980	-	-
GCCP Sewer South (00059)	18,910	29,051	-	-	-	<u>-</u>
GCCP Southern Entrance (00060)	11,000	29,001	-	-		
OITP - Proj North (00068)	22,100	-	523.690	10,796	-	_
2016 A GO Bond (00857)	-	343,553	361,679	-	_	_
2016 B GO Bond (00858)	-	1,344,216	1,422,434	69,985	-	-
OITP Road B (60015)	-	-		700	-	-
OITP RIA Grant (90114)	-	-	-	178,550	-	-
GCCP - Phase I Site Improvement (00080)	49,398	2,339	-	-	-	-
Walhalla High School Sewer (00087)	-	-	-	-	-	-
Seneca Rail (00088)	11,000	-	-	5,989	-	-
BREC Contribution	-	-	66,066	22,870	-	-
Oconee Alliance Contribution	-	-	355	477	-	-
SCDOC Grant	-	-	105,000		-	-
EPA Grant - GCCP Pump Station (00159)	310,608	174,392			-	-
Smith Land Acq Project (00170)	10,000	1,888	1,144		-	-
ARC Grant - GCCP Pump Station (00259)	232,728	267,272	100.000		-	-
Sewer System Agreement DP (20246)	100,000	100,000	100,000		-	-
Timber Sales (60014)	20,865	-	-	2 727	-	-
Cap Buildings Chau Ram (92052) OJRSA-Fair Play (00311)		-	-	2,727 296	-	-
OJRSA-Fair Play (00311) OJRSA-Fair Play (00312)				14,743		-
GCCP Sign (91450)	-	-	-	17,773		_
Total Expenditures	2,249,045	4,785,486	6,127,909	456,169	1,827,873	1,827,873
			, , , , , , , , ,			

Oconee County, South Carolina Economic Development Capital Projects Fund 2020-2021 Budget

		ZU-ZUZ i Duuç	,01			
Description	FY 2016 Actual	FY 2017 Actual	FY 2018 Actual	FY 2019 Actual	FY 2020 Budget	FY 2021 Admin Recommended
Excess (Deficiency) of Revenues over						
Expenditures	(212,377)	(2,863,986)	(5,292,209)	1,310,247		
Other Financing Sources						
Transfer From General Fund	-	-	-	-	-	-
Transfer From Special Revenue (013)	-	-	-	22,224	-	-
2016B GO Bond Proceeds	-	3,300,000	-	-	-	-
Sale of Capital Assets	105,000	-	-	-	-	-
Other Financing Uses						
Transfer to General Fund	_	(540,000)	_	_	_	_
Transfer to Debt Service Fund	_	(719,354)	_	_	_	_
Fund Balance Subsequent Year's Roll Forward	_	(110,001)	_	_	_	_
Grant to Salem Water Line	_	_	_	_	_	(210,000)
Grant to City of Walhalla - Walhalla- Westminster Interconnection Water Project - \$71,000 approved, paid \$35,000 in FY 2020	_	-	_	_	_	(36,000
Destination	-	_	_	_	_	-
Sewer/OJRSA	-	-	-	-	-	(500,000)
Change in Fund Balance	\$ (107,377)	\$ (823,340)	\$ (5,292,209)	\$ 1,332,471	\$ -	\$ (746,000)
Beginning Fund Balance	9,139,971	9,032,594	8,209,254	2,917,045	4,249,515	4,249,515
Ending Fund Balance	\$ 9,032,594	\$ 8,209,254	\$ 2,917,045	\$ 4,249,515	\$ 4,249,515	\$ 3,503,515

Oconee County, South Carolina Bridges and Culverts Capital Projects Fund 2020-2021 Budget

Description	FY 2016 Actual	FY 2017 Actual	FY 2018 Actual	FY 2019 Actual	FY 2020 Budget	FY 2021 Admin Recommended
Number of Mills	1	1	1	1	1	1
Bridges and Culverts Millage	550,374	564,261	576,243	571,734	550,000	550,000
National Forestry Funds	-	-	-	-	-	-
Transfers From General Fund	-	-	-	-	-	-
Transfers From Capital Projects						
Fund	-	-	-	-	-	-
Transfers From Rock Quarry						
Fund	-	-	-	-	-	-
Total Bridges and Culverts						
Financing Sources	550,374	564,261	576,243	571,734	550,000	550,000
Bridges and Culverts						
Expenditures and Financing Uses:						
Maintenance / Repair	21,626	172,836	56,397	65,039	550,000	550,000
Cobb Bridge Repairs	-	-	-	-	-	-
Mauldin Mill	487,438	-	-	-	-	-
Lake Cherokee Bridge	-	-	-	-	-	600,000
Hesse HWY	-	-	-	-	-	-
Lands Bridge	149,814	-	-	-	-	-
Lonely Road	121,452	-	-	-	-	-
George Todd Road	10,268	-	-	-	-	-
Amanda Way	14,058	-	-	-	-	-
Alberts Road	35,419	-	480	-	-	-
Total Bridges and Culverts						
Expenditures and Financing						
Uses	840,075	172,836	56,877	65,039	550,000	1,150,000
Net Fund Balance	(289,701)	391,425	519,366	506,695	-	(600,000)
Beginning Fund Balance	3,211,598	2,921,897	3,313,322	3,832,688	4,339,383	4,339,383
Ending Fund Balance	2,921,897	3,313,322	3,832,688	4,339,383	4,339,383	3,739,383

Oconee County, South Carolina Capital Equipment and Vehicle Capital Projects Fund 2020-2021 Budget

Description Number of Mills	FY 2016 Actual	FY 2017 Actual	FY 2018 Actual	FY 2019 Actual	FY 2020 Budget 2.0	FY 2021 Admin Recommended 2.0
Capital Equip/Vehicle Millage					1,096,728	1,096,728
Insurance Proceeds for Capital					50,000	50,000
Sale of Capital Assets					50,000	50,000
Transfer from General Capital						
Projects Fund					129,223	-
Transfer from General Fund					275,000	-
Total Capital Equipment &						
Vehicle Financing Sources					1,600,951	1,196,728
Conital Equip Mahiala						
Capital Equip/Vehicle Expenditures and Financing						
Uses:						
Capital Equipment - Vehicle					1,600,951	1,196,728
Total Canital Environment 9						
Total Capital Equipment &						
Vehicle Financing Sources					1,600,951	1,196,728
Net Fund Balance					-	-
Beginning Fund Balance					-	-
E . I' . E . I D . I						
Ending Fund Balance					-	-

Oconee County, South Carolina Rock Quarry Enterprise Fund 2020-2021 Budget

Description Actual Actual Actual Actual Budget Recomposition Composition Revenues Customer Sales 5,00,500 5,231,194 5,868,823 6,103,707 6,685,075 6,580 6,580 6,5961 4266 6,246 817,157 5,500 6,5967 6,240,864 6,690,975 6,5967 6,240,864 6,690,975 6,5967 6,240,864 6,690,975 6,240,8			2020-2021	Buaget			
Description Actual Actual Actual Actual Sudget Recomporating Revenues Customer Sales 5,002,500 5,231,144 5,868,823 6,103,707 6,685,075 6,500 6,001 70,000 7,500 7,		EV 2040	EV 0047	EV 0040	EV 0040	EV 2000	EV 0004 Admin
Doparting Revenues	Description						FY 2021 Admir Recommended
Bond Proceeds 6.961	perating Revenues						
Miscellaneous		5,020,500	5,231,194	5,868,823	6,103,707	6,685,075	6,755,000
Total Revenues 5,027,461 5,231,820 5,875,071 6,240,864 6,690,575 6		6 961	426	6 248	137 157	5 500	5,000
Salary and Wages							6,760,00
Salary and Wages	Onersting European						
New Position		706.443	758.920	810.994	853.579	843.663	703,340
Overtime 100,936 89,034 99,157 90,749 40,000 Social Security 57,371 59,151 84,477 69,222 67,600 Retirement 88,316 95,384 121,392 139,318 137,498 Workers Compensation 20,649 22,586 246,895 193,951 173,641 Dental 8,848 9,252 1,672 222,846 2248,895 193,951 173,641 Jision 1,441 1,507 272 1,740,000 1,740		-	-	-	-	-	50,000
Social Security S7,371 59,615 64,437 69,223 67,600 Retirement 83,16 93,44 121,332 139,318 137,448 Workers Compensation 20,649 23,560 45,505 47,305 37,204 Health Insurance 197,672 222,846 264,895 193,951 173,641 173,641 173,641 174,041 173,641 173,641 174,041 173,641 174,0							34,673
Retirement 88,316 95,384 121,382 139,318 137,498 Workers Compensation 20,649 23,505 47,305 37,204 Health Insurance 197,672 222,846 264,895 193,951 173,641 Dental 8,848 9,252 1,672							75,000
Workers Compensation							69,543 128,893
Dental 8,848 9,252 1,672 -							32,770
Vision 1,441 1,507 272					193,951	173,641	164,502
Salary and Wage Totals					-	-	9,900
Equipment Maintenance					(111 468)	50 000	1,800
Professional							1,270,42
Professional	Facility and Market and a second	405 774	200 000	000 004	400 700	200 000	505.00
Equipment Rental							525,000 125,000
Blasting				,	-,	-,	25,000
Data Processing 996 2,649 2,094 2,394 2,755 Copier Click Charges 2,090 1,669 1,388 1,599 1,650 Nounce Property and Liability 8,193 25,860 27,387 36,624 60,000 Advertising 336 336 318 317 -							800,000
Copier Click Charges	Telecommunications	2,787	2,734	2,830	2,908	3,825	
Insurance - Property and Liability							3,800
Advertising 336 336 318 317							1,590
Bonds						60,000	60,000
Dues: Organizations	-				317	200	
Staff Development 2,082			-		-	-	
Building/Grounds Maintenance 6,742 7,974 7,700 3,813 8,350		2,082	1,387	5,971	474	10,375	10,200
Gas and Fuel Oil 389		2,964	3,496	3,500	2,684	3,600	400
Electricity			,				10,000
Water/Sewer/Garbage							500
Safety Equipment 5,311 6,087 5,379 5,132 5,450	-						140,000 3,000
Small Equipment							6,000
Operational 20,386 24,472 23,308 23,803 25,000							6,000
Equipment/Software	Operational	20,386	24,472	23,308	23,803	25,000	25,000
Uniforms/Clothing 6,310 4,708 7,030 5,809 6,400 Equipment, Capital Expense							2,000
Equipment, Capital Expense							3,000
Equipment Replacement - - - - - 700,000 A IT Equipment, Capital Expense - - - - - - 400,000 A Credit Application Fee 1,422 1,426 841 791 1,000 A Vehicle Maintenance 325,604 218,430 272,716 322,738 300,000 Gasoline 6,999 8,474 9,699 9,475 12,000 Diesel 153,018 173,823 224,056 226,377 300,000 A Update Crusher Plant - - - - - Loss on Sale of Capital Asset - - - 38,174 - Depreciation Expense 364,538 347,312 354,636 390,296 690,010 6 Depletion Expense 6,901 6,882 6,882 6,882 10,000 Total Operating Expenses 3,139,226 3,120,518 3,515,616 3,332,945 5,110,621 5 Net Operating Income (Loss) 1,888,235 2,111,102 2,359,455 2,907,919 1,579,954 1,671,671,672 1,672,672 1,772,417 2,136,910 127,502 1,772,417 2,136,910 127,502 1,772,417 2,136,910 127,502 1,772,417 2,136,910 127,502 1,772,417 2,136,910 127,502 1,772,417 2,136,910 1,772,417 2,136,910 1,775,020 1,772,417 2,136,910 1,775,020 1,775			4,708			6,400	9,000
TEquipment, Capital Expense			-			700 000	470,000
Capital Land - - - - - 400,000 4 Credit Application Fee 1,422 1,426 841 791 1,000 Vehicle Maintenance 325,604 218,430 272,716 322,738 300,000 Gasoline 6,999 8,474 9,699 9,475 12,000 Diesel 153,018 173,823 224,056 226,377 300,000 4 Update Crusher Plant - - - - - - - - Loss on Sale of Capital Asset -						-	470,000
Vehicle Maintenance 325,604 218,430 272,716 322,738 300,000 Gasoline 6,999 8,474 9,699 9,475 12,000 Diesel 153,018 173,823 224,056 226,377 300,000 4 Update Crusher Plant -		-	-	-	-	400,000	410,000
Gasoline 6,999 8,474 9,699 9,475 12,000 Diesel 153,018 173,823 224,056 226,377 300,000 4 Update Crusher Plant - </td <td></td> <td>1,422</td> <td>1,426</td> <td>841</td> <td>791</td> <td>1,000</td> <td>1,000</td>		1,422	1,426	841	791	1,000	1,000
Diesel 153,018 173,823 224,056 226,377 300,000 4 Update Crusher Plant -							50,000
Update Crusher Plant							12,000
Loss on Sale of Capital Asset		155,016			220,377	300,000	413,000
Depreciation Expense 364,538 347,312 354,636 390,296 690,010 6		-	-	-	38,174	-	
Total Operating Expenses 3,139,226 3,120,518 3,515,616 3,332,945 5,110,621 5 Net Operating Income (Loss) 1,888,235 2,111,102 2,359,455 2,907,919 1,579,954 1,677,954 1,677,9554 1,6		364,538	347,312	354,636		690,010	690,010
Net Operating Income (Loss) 1,888,235 2,111,102 2,359,455 2,907,919 1,579,954 1,1 Fransfer To General Fund (502,000) (500,000) (500,000) (500,000) (750,000) (1,000)							10,000
Transfer To General Fund	Total Operating Expenses	3,139,226	3,120,518	3,515,616	3,332,945	5,110,621	5,081,92
Plant Upgrade	Net Operating Income (Loss)	1,888,235	2,111,102	2,359,455	2,907,919	1,579,954	1,678,079
Loss on Disposal of Capital Assets (12,174) (32,982) (450,07		(502,000)	(500,000)	(500,000)	(500,000)	(750,000)	(1,000,000
Lease Principal Payment - - - - (450,072)		(40.474)	- (00.000)	-	-	-	
Lease Interest Payment - - (10,869) (271,009) (252,380) (252,380) Lease Issuance Cost - - (63,829) - - Capital Contributions 18,478 - 7,660 - - Change in Net Assets 1,392,539 1,578,120 1,792,417 2,136,910 127,502		(12,1/4)	(32,982)	-	-	(AEO 072)	(468,660
Lease Issuance Cost - - (63,829) - - Capital Contributions 18,478 - 7,660 - - Change in Net Assets 1,392,539 1,578,120 1,792,417 2,136,910 127,502			-	(10.869)	(271 009)		(233,79)
Capital Contributions 18,478 - 7,660 - - Change in Net Assets 1,392,539 1,578,120 1,792,417 2,136,910 127,502	·	-	-		(=. 1,000)	(202,000)	(200,70)
	Capital Contributions		-	7,660	-	-	
	Change in Net Assets	1,392,539	1,578,120		2,136,910	127,502	(24,373
Net Position, Beginning of Year 4,411,197 5,803,736 6,814,980 8,607,397 10,744,307 10,744,307	Net Position, Beginning of Year	4,411,197	5,803,736		8,607,397	10,744,307	10,871,809
Net Position, End of Year 5,803,736 7,381,856 8,607,397 10,744,307 10,871,809 10,871	Net Position, End of Year	5,803,736	7,381,856	8,607,397	10,744,307	10,871,809	10,847,436

Oconee County, South Carolina Debt Service Fund 090 2020-2021 Budget

Description	General Obligation Bond, Series 2019 (Keowee Fire Tax District)	General Obligation Bonds, Series 2016B (Oconee County Workforce Development Center)	General Obligation Bonds, Series 2013A Taxable (Echo Hills)	General Obligation Bonds, Series 2011 (Detention Center)	Refunding Bond, Series 2020 (2011 Detention Center) *	Refunding Bond, Series 2017 (Keowee Fire Tax District 2007)	Special Source Refunding Revenue Bond, Series 2014 (Pointe West)	Total
Principal	46,704	360,000	170,000	_	_	103,332	278,000	958,036
Interest	11,674	38,352.00	50,930.00	_	134,608.00	3,922.00	42,066.00	281,552
Fiscal Charges	-	-	600	-	1,500	-	2,000	4,100
Total Debt Service Payments	58,378	398,352	221,530	-	136,108	107,254	322,066	1,243,688
Original Principal	511,500	3,300,000	2,600,000	17,000,000	7,345,000	513,595	2,993,000	
Outstanding Principal as of 6/30/20	511,500	2,610,000	1,700,000	8,030,000	_	310,032	1,749,000	
Term	10 Years	10 Years	15 years	20 years	10 years	5 years	11 Years	
Final Maturity Date	2029	2026	2028	2031	2031	2022	2025	
Coupon Interest Rate(s)	3.65%	1.70%	3 - 3.6%	2 - 5%	2.03%	1.88%	2.85%	
Counts Against Debt Limit	No	Yes	Yes	Yes	Yes	No	No	

^{*} The Refunding Bond, Series 2020 information is based on the assumption that it will be issued in May 2020. If issued, the estimated debt service includes two interest payments in fiscal year ending June 30, 2021 with the first principal payment due April 1, 2022.

2020-2021 Budget					
Description	Rate	FY 2020 Fees	FY 2021 Fees		
Ge	eneral County Fees				
(Applicable to all departments, unless	otherwise noted within	the Departmental Fees be	elow.)		
Copies					
8.5 X 11	Per Page	\$0.25	\$0.25		
8.5 X 14	Per Page	\$0.50	\$0.50		
11 X 17	Per Page	\$0.50	\$0.50		
County Road Maps					
County Road Map (Less Than 50)	Per Map	\$2.00	\$2.00		
	Per Map	\$1.50	\$1.50		
Noise Ordinance Permit Fee	Per Event	\$50.00	\$50.00		
ט	epartmental Fees Animal Control				
Dog Adoption Fee	Per Dog	\$25 - \$125	\$25 - \$125		
Cat Adoption Fee	Per Cat	\$25 - \$125	\$25 - \$125		
Horse Adoption Fee	Per Horse	\$100 - \$200	\$100 - \$200		
Quarantine Fee	10 Days	\$60.00	\$60.00		
Owner Pick-Up Fee - Cat or Dog		\$10.00	\$10.00		
Owner Pick-Up Fee - Large Animal		\$20.00	\$20.00		
Boarding Fee - Cat or Dog	Per Day	\$10.00	\$10.00		
Boarding Fee - Large Animal	Per Day	\$20.00	\$20.00		
/accine(s) - Misc	Per Vaccine	\$10.00	\$10.00		
Dewormed - Misc		\$10.00	\$10.00		
Heartworm Test - Misc		\$10.00	\$10.00		
Microchip Fee - Misc New 2021			\$15.00		
	Airport				
T-Hanger Rental Rates	Per Month	\$160.00	\$160.00		
1998 T-Hangars A, B, and Box D (27)	Per Month	\$235.00	\$235.00		
New T-Hangars E (8)	Per Month	\$270.00	\$270.00		
Aircraft Tie-Down Rate	Per Month	\$30.00	\$30.00		
_ong-Term Parking Fee	Per Month, Per Vehicle	\$10.00	\$10.00		
After Hour Callout Fee		\$0.00	\$0.00		
After Hour Callout Fee - With purchase of fuel	Minimum of 100 gallons	\$150.00	\$150.00		
After Hour Callout Fee - No purchase of fuel	Per Callout	\$250.00	\$250.00		
GPU (Ground Power Unit)	Per Hour	\$50.00	\$50.00		
Event Fee		\$25.00 Single Engine \$50.00 Multi Engine \$100.00 Jet Aircraft	\$25.00 Single Engine \$50.00 Multi Engine \$100.00 Jet Aircraft		
Ramp Fee - Transient Business Planes Over 15,000 Pounds		\$50.00	\$50.00		
Airport customers with an Oconee Airport based corporate aircraft who purchase 150 or more gallons of Jet A fuel at one ime will receive a \$0.10 per gallon discount off the County Airport's normal retail price for the Jet A Fuel.		N/A	N/A		
Airport customers who purchase 200 gallons or more of Jet A Fuel at one time will receive a \$0.10 per gallon discount off the County Airport's normal retail price for the Jet A Fuel.		\$0.10 reduction for 200 gallons or more	\$0.10 reduction for 200 gallons or more		

	0-2021 Buuget		
Description	Rate	FY 2020 Fees	FY 2021 Fees
	uilding Codes		
(See Section 10 of Provisos to the Oconee County Budget for this			
All Buildings, Demolition, and Mechanical Trades \$10,000 or Less		\$50.00	\$50.00
All Buildings, Demolition, and Mechanical Trades \$10,000 and Up		\$50.00 + \$4.00 for each additional \$1,000 or fraction thereof	\$50.00 + \$4.00 for each additional \$1,000 or fraction thereof
Farm Exempt Structures		\$50.00	\$50.00
Manufactured Homes			
Set-Up Permit (Includes County Decal)		\$100.00	\$100.00
Decal Only		\$20.00	\$20.00
Manufactured Home De-Title Fee		\$40.00	\$50.00
Manufactured Home Moving Permit		\$20.00	\$40.00
Other Permits			
Moving Permits (Structures Other Than Manufactured Homes)		\$50.00	\$100.00
Penalties			
(Where work for which a permit is required by this Ordinance is			
started prior to obtaining said permit, the applicable fee shall be doubled.)			
Re-Inspection Fee - Shall be charged if an inspection is			
scheduled and the work is not ready when the inspector		\$50.00	\$75.00
arrives.			
Stop Work Order Fee - Shall be charged if the inspector issues a stop work order.		\$50.00	\$50.00
Commercial Plan Review Fee		1/2 of building permit fee	1/2 of building permit fee
Pre-Bound Document - Less Than 50 Pages		\$5.00	\$5.00
Pre-Bound Document - Greater Than 50 Pages	Per Page	\$5.00 + \$0.10 per page	\$5.00 + \$0.25 per page
Documents on CD		\$1.00	\$1.00
Maps - 8.5 X 11	Each	\$3.00	\$3.00
Maps - 18 X 24	Each	\$5.00	\$6.00
Maps - 24 X 36	Each	\$7.00	\$8.00
Maps - 36 X 48	Each	\$8.00	\$10.00
Custom Mapping - Planning and Zoning Projects Only	Per Hour	\$30.00	\$35.00
	lerk of Court	42.00	45.00
Certified Copies		\$5.00 + \$0.25 per page	\$5.00 + \$0.25 per page
Printouts for Family Court		.50 per page	.50 per page
Certified Printouts		\$5.00	\$5.00
Exemplified copies of orders	Per Document	\$10.00	\$10.00
Family Court Divorce Packets	Per Packet ees are state mandate	\$27.00	\$27.00

Δ(20-2021 Buaget		
Description	Rate	FY 2020 Fees	FY 2021 Fees
	Planning		
Sign Fees			
Less Than 50 Square Feet		No Fee	No Fee
On Premise signs		\$150.00	\$150.00
Billboard - off premise sign	New FY 2021		\$250.00
Billboard I-85	New FY 2021		\$500.00
Basic Plat Review - per parcel		\$25.00	\$25.00
Subdivisions with creation of new parcels for recording			
2-10 New Parcels	Per Parcel	\$25.00	\$25.00
11+ New Parcels		\$250 + \$15 Per Parcel	\$250 + \$15 Per Parcel
Subdivisions NOT involving creation of new parcels for recording			
2-10 Dwelling Units	Per Unit	\$50.00	\$50.00
11+ Dwelling Units	1 of Office	\$1,000 + \$50 Per Unit	\$1,000 + \$50 Per Unit
Communication Towers - New Build		\$6,000.00	\$6,000.00
Communication Towers - Collocate		\$3,000.00	\$3,000.00
Communication Tower Fee -	Annual Fee	\$1,000.00	\$1,000.00
Wi-Fi Tower -		\$250.00	\$500.00
Group Homes		\$50.00	\$300.00
Sexually Oriented Business	Annual Fee	\$1,000.00	\$2,500.00
Sexually Oriented Business Employee	Per Employee	\$25.00	\$50.00
Tattoo Facilities		\$1,000.00	\$1,000.00
Non-CFD Rezoning Application Fee	Per Parcel	\$25.00	\$50.00
Appeals, Variances, and Special Exception Application Fee		\$200.00	\$250.00
Zoning Permit Fee		\$25.00	\$25.00
Vegetation Removal Fee Application		\$100.00	\$100.00
Development within the Vegetation	Per Project	'	\$100.00
·	•		·
	County Council		
Audio CD	Per Event	\$5.00	\$5.00
Delir	nquent Tax Collector		
Administrative Fee		\$10.00	\$10.00

2020-2021 Budget					
Description	Rate	FY 2020 Fees	FY 2021 Fees		
	GIS				
Custom Production - Billed in 1/2 Hour Increments	Per Hour	\$35.00	\$35.00		
Roads Directory - Microsoft Access Database CD	Per CD	\$20.00	\$20.00		
Custom Scan and Prints	Per Hour	\$35.00	\$35.00		
GIS A - 8.5 X 11		\$3.00	\$3.00		
GIS B - 11 X 17		\$5.00	\$5.00		
GIS C - 18 X 24		\$6.00	\$6.00		
GIS D - 24 X 36		\$8.00	\$8.00		
GIS E - 36 X 48		\$10.00	\$10.00		
GIS A - 8.5 X 11 (Aerial Imagery) New for 2016		\$6.00	\$6.00		
GIS B - 11 X 14 (Aerial Imagery) New for 2016		\$10.00	\$10.00		
GIS B - 11 X 17 (Aerial Imagery) New for 2016		\$10.00	\$10.00		
GIS C - 18 X 24 (Aerial Imagery) New for 2016		\$12.00	\$12.00		
GIS D - 24 X 36 (Aerial Imagery) New for 2016		\$14.00	\$14.00		
GIS E - 36 X 48 (Aerial Imagery) New for 2016		\$16.00	\$16.00		
Tax Map Grid with Roads		\$3.00	\$3.00		
Voting Precincts and Council Districts		\$3.00	\$3.00		
	I there we				
Overdue Fines	Library				
Overdue Fines					
Books, Magazines, or Music CD's - Up to a Maximum of \$2.00	Per Day	\$0.10	\$0.10		
Per Book, Magazine, or Music CD	-	·			
Videos and DVD's - Up to a Maximum of \$5.00 Per Item	Per Day	\$0.50	\$0.50		
Items Borrowed Through Inter-Library Loan	Per Day, Per Item	\$0.50	\$0.50		
Miscellaneous					
Lost Materials - Books, CD's, Videos, etc.		original price of item	original price of item		
		original price of item \$5.00 + price of	original price of item \$5.00 + price of		
South Carolina Room Research (By Mail or E-Mail)					
South Carolina Room Research (By Mail or E-Mail) Lost Library Cards		\$5.00 + price of photocopies \$2.00	\$5.00 + price of photocopies \$2.00		
South Carolina Room Research (By Mail or E-Mail)		\$5.00 + price of photocopies	\$5.00 + price of photocopies		
South Carolina Room Research (By Mail or E-Mail) Lost Library Cards		\$5.00 + price of photocopies \$2.00	\$5.00 + price of photocopies \$2.00		
South Carolina Room Research (By Mail or E-Mail) Lost Library Cards Black and White Prints	Annually *	\$5.00 + price of photocopies \$2.00 \$0.15	\$5.00 + price of photocopies \$2.00 \$0.15		
South Carolina Room Research (By Mail or E-Mail) Lost Library Cards Black and White Prints Color Prints		\$5.00 + price of photocopies \$2.00 \$0.15 \$0.50	\$5.00 + price of photocopies \$2.00 \$0.15 \$0.50		
South Carolina Room Research (By Mail or E-Mail) Lost Library Cards Black and White Prints Color Prints Out of County Card		\$5.00 + price of photocopies \$2.00 \$0.15 \$0.50	\$5.00 + price of photocopies \$2.00 \$0.15 \$0.50		
South Carolina Room Research (By Mail or E-Mail) Lost Library Cards Black and White Prints Color Prints Out of County Card * Not charged to patrons from Anderson and Pickens Counties we		\$5.00 + price of photocopies \$2.00 \$0.15 \$0.50	\$5.00 + price of photocopies \$2.00 \$0.15 \$0.50		
South Carolina Room Research (By Mail or E-Mail) Lost Library Cards Black and White Prints Color Prints Out of County Card * Not charged to patrons from Anderson and Pickens Counties w Standing.		\$5.00 + price of photocopies \$2.00 \$0.15 \$0.50	\$5.00 + price of photocopies \$2.00 \$0.15 \$0.50 \$20.00		
South Carolina Room Research (By Mail or E-Mail) Lost Library Cards Black and White Prints Color Prints Out of County Card * Not charged to patrons from Anderson and Pickens Counties we	vho are in good standing	\$5.00 + price of photocopies \$2.00 \$0.15 \$0.50	\$5.00 + price of photocopies \$2.00 \$0.15 \$0.50		
South Carolina Room Research (By Mail or E-Mail) Lost Library Cards Black and White Prints Color Prints Out of County Card * Not charged to patrons from Anderson and Pickens Counties w Standing.	who are in good standing Assessor	\$5.00 + price of photocopies \$2.00 \$0.15 \$0.50 \$20.00	\$5.00 + price of photocopies \$2.00 \$0.15 \$0.50 \$20.00		
South Carolina Room Research (By Mail or E-Mail) Lost Library Cards Black and White Prints Color Prints Out of County Card * Not charged to patrons from Anderson and Pickens Counties w Standing. Custom Production - Billed in 1/2 Hour Increments	Assessor Per Hour	\$5.00 + price of photocopies \$2.00 \$0.15 \$0.50 \$20.00	\$5.00 + price of photocopies \$2.00 \$0.15 \$0.50 \$20.00		
South Carolina Room Research (By Mail or E-Mail) Lost Library Cards Black and White Prints Color Prints Out of County Card * Not charged to patrons from Anderson and Pickens Counties of Standing. Custom Production - Billed in 1/2 Hour Increments Roads Directory - Microsoft Access Database CD Custom Scan and Prints	Assessor Per Hour Per CD	\$5.00 + price of photocopies \$2.00 \$0.15 \$0.50 \$20.00 \$35.00 \$35.00	\$5.00 + price of photocopies \$2.00 \$0.15 \$0.50 \$20.00 \$35.00 \$35.00		
South Carolina Room Research (By Mail or E-Mail) Lost Library Cards Black and White Prints Color Prints Out of County Card * Not charged to patrons from Anderson and Pickens Counties w Standing. Custom Production - Billed in 1/2 Hour Increments Roads Directory - Microsoft Access Database CD Custom Scan and Prints GIS A - 8.5 X 11	Assessor Per Hour Per CD	\$5.00 + price of photocopies \$2.00 \$0.15 \$0.50 \$20.00 \$35.00 \$35.00 \$33.00	\$5.00 + price of photocopies \$2.00 \$0.15 \$0.50 \$20.00 \$35.00 \$35.00 \$35.00 \$3.00		
South Carolina Room Research (By Mail or E-Mail) Lost Library Cards Black and White Prints Color Prints Out of County Card * Not charged to patrons from Anderson and Pickens Counties w Standing. Custom Production - Billed in 1/2 Hour Increments Roads Directory - Microsoft Access Database CD Custom Scan and Prints GIS A - 8.5 X 11 GIS B - 11 X 17	Assessor Per Hour Per CD	\$5.00 + price of photocopies \$2.00 \$0.15 \$0.50 \$20.00 \$35.00 \$35.00 \$35.00 \$5.00	\$5.00 + price of photocopies \$2.00 \$0.15 \$0.50 \$20.00 \$35.00 \$35.00 \$35.00 \$3.00 \$5.00		
South Carolina Room Research (By Mail or E-Mail) Lost Library Cards Black and White Prints Color Prints Out of County Card * Not charged to patrons from Anderson and Pickens Counties w Standing. Custom Production - Billed in 1/2 Hour Increments Roads Directory - Microsoft Access Database CD Custom Scan and Prints GIS A - 8.5 X 11 GIS B - 11 X 17 GIS C - 18 X 24	Assessor Per Hour Per CD	\$5.00 + price of photocopies \$2.00 \$0.15 \$0.50 \$20.00 \$35.00 \$35.00 \$35.00 \$5.00 \$6.00	\$5.00 + price of photocopies \$2.00 \$0.15 \$0.50 \$20.00 \$35.00 \$35.00 \$3.00 \$5.00 \$6.00		
South Carolina Room Research (By Mail or E-Mail) Lost Library Cards Black and White Prints Color Prints Out of County Card * Not charged to patrons from Anderson and Pickens Counties w Standing. Custom Production - Billed in 1/2 Hour Increments Roads Directory - Microsoft Access Database CD Custom Scan and Prints GIS A - 8.5 X 11 GIS B - 11 X 17 GIS C - 18 X 24 GIS D - 24 X 36	Assessor Per Hour Per CD	\$5.00 + price of photocopies \$2.00 \$0.15 \$0.50 \$20.00 \$35.00 \$35.00 \$35.00 \$5.00 \$6.00 \$8.00	\$5.00 + price of photocopies \$2.00 \$0.15 \$0.50 \$20.00 \$35.00 \$20.00 \$35.00 \$3.00 \$5.00 \$6.00 \$8.00		
South Carolina Room Research (By Mail or E-Mail) Lost Library Cards Black and White Prints Color Prints Out of County Card * Not charged to patrons from Anderson and Pickens Counties w Standing. Custom Production - Billed in 1/2 Hour Increments Roads Directory - Microsoft Access Database CD Custom Scan and Prints GIS A - 8.5 X 11 GIS B - 11 X 17 GIS C - 18 X 24 GIS D - 24 X 36 GIS E - 36 X 48	Assessor Per Hour Per CD	\$5.00 + price of photocopies \$2.00 \$0.15 \$0.50 \$20.00 \$35.00 \$35.00 \$35.00 \$3.00 \$5.00 \$6.00 \$8.00 \$10.00	\$5.00 + price of photocopies \$2.00 \$0.15 \$0.50 \$20.00 \$35.00 \$35.00 \$3.00 \$5.00 \$6.00 \$8.00 \$10.00		
South Carolina Room Research (By Mail or E-Mail) Lost Library Cards Black and White Prints Color Prints Out of County Card * Not charged to patrons from Anderson and Pickens Counties of Standing. Custom Production - Billed in 1/2 Hour Increments Roads Directory - Microsoft Access Database CD Custom Scan and Prints GIS A - 8.5 X 11 GIS B - 11 X 17 GIS C - 18 X 24 GIS D - 24 X 36 GIS E - 36 X 48 GIS A - 8.5 X 11 (Aerial Imagery) New for 2016	Assessor Per Hour Per CD	\$5.00 + price of photocopies \$2.00 \$0.15 \$0.50 \$20.00 \$35.00 \$35.00 \$35.00 \$3.00 \$5.00 \$6.00 \$8.00 \$10.00 \$6.00	\$5.00 + price of photocopies \$2.00 \$0.15 \$0.50 \$20.00 \$35.00 \$35.00 \$3.00 \$5.00 \$6.00 \$8.00 \$10.00 \$6.00		
South Carolina Room Research (By Mail or E-Mail) Lost Library Cards Black and White Prints Color Prints Out of County Card * Not charged to patrons from Anderson and Pickens Counties of Standing. Custom Production - Billed in 1/2 Hour Increments Roads Directory - Microsoft Access Database CD Custom Scan and Prints GIS A - 8.5 X 11 GIS B - 11 X 17 GIS C - 18 X 24 GIS D - 24 X 36 GIS E - 36 X 48 GIS A - 8.5 X 11 (Aerial Imagery) New for 2016 GIS B - 11 X 14 (Aerial Imagery) New for 2016	Assessor Per Hour Per CD	\$5.00 + price of photocopies \$2.00 \$0.15 \$0.50 \$20.00 \$35.00 \$35.00 \$35.00 \$36.00 \$40.00 \$6.00 \$10.00	\$5.00 + price of photocopies \$2.00 \$0.15 \$0.50 \$20.00 \$35.00 \$35.00 \$3.00 \$5.00 \$6.00 \$8.00 \$10.00 \$10.00		
South Carolina Room Research (By Mail or E-Mail) Lost Library Cards Black and White Prints Color Prints Out of County Card * Not charged to patrons from Anderson and Pickens Counties of Standing. Custom Production - Billed in 1/2 Hour Increments Roads Directory - Microsoft Access Database CD Custom Scan and Prints GIS A - 8.5 X 11 GIS B - 11 X 17 GIS C - 18 X 24 GIS D - 24 X 36 GIS E - 36 X 48 GIS A - 8.5 X 11 (Aerial Imagery) New for 2016 GIS B - 11 X 17 (Aerial Imagery) New for 2016 GIS B - 11 X 17 (Aerial Imagery) New for 2016	Assessor Per Hour Per CD	\$5.00 + price of photocopies \$2.00 \$0.15 \$0.50 \$20.00 \$35.00 \$35.00 \$35.00 \$3.00 \$5.00 \$6.00 \$10.00 \$10.00	\$5.00 + price of photocopies \$2.00 \$0.15 \$0.50 \$20.00 \$35.00 \$35.00 \$5.00 \$6.00 \$8.00 \$10.00 \$10.00		
South Carolina Room Research (By Mail or E-Mail) Lost Library Cards Black and White Prints Color Prints Out of County Card * Not charged to patrons from Anderson and Pickens Counties of Standing. Custom Production - Billed in 1/2 Hour Increments Roads Directory - Microsoft Access Database CD Custom Scan and Prints GIS A - 8.5 X 11 GIS B - 11 X 17 GIS C - 18 X 24 GIS D - 24 X 36 GIS E - 36 X 48 GIS A - 8.5 X 11 (Aerial Imagery) New for 2016 GIS B - 11 X 17 (Aerial Imagery) New for 2016 GIS B - 11 X 17 (Aerial Imagery) New for 2016 GIS B - 11 X 17 (Aerial Imagery) New for 2016 GIS C - 18 X 24 (Aerial Imagery) New for 2016	Assessor Per Hour Per CD	\$5.00 + price of photocopies \$2.00 \$0.15 \$0.50 \$20.00 \$35.00 \$35.00 \$35.00 \$3.00 \$5.00 \$6.00 \$8.00 \$10.00 \$10.00 \$11.00 \$12.00	\$5.00 + price of photocopies \$2.00 \$0.15 \$0.50 \$20.00 \$35.00 \$20.00 \$35.00 \$3.00 \$5.00 \$6.00 \$8.00 \$10.00 \$10.00 \$12.00		
South Carolina Room Research (By Mail or E-Mail) Lost Library Cards Black and White Prints Color Prints Out of County Card * Not charged to patrons from Anderson and Pickens Counties of Standing. Custom Production - Billed in 1/2 Hour Increments Roads Directory - Microsoft Access Database CD Custom Scan and Prints GIS A - 8.5 X 11 GIS B - 11 X 17 GIS C - 18 X 24 GIS D - 24 X 36 GIS E - 36 X 48 GIS A - 8.5 X 11 (Aerial Imagery) New for 2016 GIS B - 11 X 17 (Aerial Imagery) New for 2016 GIS B - 11 X 17 (Aerial Imagery) New for 2016 GIS C - 18 X 24 (Aerial Imagery) New for 2016 GIS C - 18 X 24 (Aerial Imagery) New for 2016 GIS C - 24 X 36 (Aerial Imagery) New for 2016	Assessor Per Hour Per CD	\$5.00 + price of photocopies \$2.00 \$0.15 \$0.50 \$20.00 \$35.00 \$35.00 \$3.00 \$5.00 \$6.00 \$10.00 \$10.00 \$12.00 \$14.00	\$5.00 + price of photocopies \$2.00 \$0.15 \$0.50 \$20.00 \$35.00 \$20.00 \$35.00 \$3.00 \$5.00 \$6.00 \$10.00 \$10.00 \$12.00 \$14.00		
South Carolina Room Research (By Mail or E-Mail) Lost Library Cards Black and White Prints Color Prints Out of County Card * Not charged to patrons from Anderson and Pickens Counties of Standing. Custom Production - Billed in 1/2 Hour Increments Roads Directory - Microsoft Access Database CD Custom Scan and Prints GIS A - 8.5 X 11 GIS B - 11 X 17 GIS C - 18 X 24 GIS D - 24 X 36 GIS E - 36 X 48 GIS A - 8.5 X 11 (Aerial Imagery) New for 2016 GIS B - 11 X 17 (Aerial Imagery) New for 2016 GIS B - 11 X 17 (Aerial Imagery) New for 2016 GIS C - 18 X 24 (Aerial Imagery) New for 2016 GIS C - 18 X 24 (Aerial Imagery) New for 2016 GIS D - 24 X 36 (Aerial Imagery) New for 2016 GIS D - 24 X 36 (Aerial Imagery) New for 2016 GIS D - 24 X 36 (Aerial Imagery) New for 2016	Assessor Per Hour Per CD	\$5.00 + price of photocopies \$2.00 \$0.15 \$0.50 \$20.00 \$35.00 \$35.00 \$3.00 \$5.00 \$6.00 \$10.00 \$10.00 \$12.00 \$14.00 \$16.00	\$5.00 + price of photocopies \$2.00 \$0.15 \$0.50 \$20.00 \$35.00 \$20.00 \$35.00 \$3.00 \$5.00 \$6.00 \$10.00 \$10.00 \$12.00 \$14.00 \$16.00		
South Carolina Room Research (By Mail or E-Mail) Lost Library Cards Black and White Prints Color Prints Out of County Card * Not charged to patrons from Anderson and Pickens Counties of Standing. Custom Production - Billed in 1/2 Hour Increments Roads Directory - Microsoft Access Database CD Custom Scan and Prints GIS A - 8.5 X 11 GIS B - 11 X 17 GIS C - 18 X 24 GIS D - 24 X 36 GIS E - 36 X 48 GIS A - 8.5 X 11 (Aerial Imagery) New for 2016 GIS B - 11 X 17 (Aerial Imagery) New for 2016 GIS B - 11 X 17 (Aerial Imagery) New for 2016 GIS C - 18 X 24 (Aerial Imagery) New for 2016 GIS C - 18 X 24 (Aerial Imagery) New for 2016 GIS C - 36 X 48 (Aerial Imagery) New for 2016 GIS D - 24 X 36 (Aerial Imagery) New for 2016 GIS D - 24 X 36 (Aerial Imagery) New for 2016 GIS D - 24 X 36 (Aerial Imagery) New for 2016 GIS E - 36 X 48 (Aerial Imagery) New for 2016 Tax Map Grid with Roads	Assessor Per Hour Per CD	\$5.00 + price of photocopies \$2.00 \$0.15 \$0.50 \$20.00 \$35.00 \$35.00 \$3.00 \$5.00 \$6.00 \$10.00 \$10.00 \$12.00 \$14.00 \$16.00 \$3.00	\$5.00 + price of photocopies \$2.00 \$0.15 \$0.50 \$20.00 \$35.00 \$20.00 \$35.00 \$3.00 \$5.00 \$6.00 \$10.00 \$10.00 \$12.00 \$14.00 \$16.00 \$3.00		
South Carolina Room Research (By Mail or E-Mail) Lost Library Cards Black and White Prints Color Prints Out of County Card * Not charged to patrons from Anderson and Pickens Counties of Standing. Custom Production - Billed in 1/2 Hour Increments Roads Directory - Microsoft Access Database CD Custom Scan and Prints GIS A - 8.5 X 11 GIS B - 11 X 17 GIS C - 18 X 24 GIS D - 24 X 36 GIS E - 36 X 48 GIS A - 8.5 X 11 (Aerial Imagery) New for 2016 GIS B - 11 X 17 (Aerial Imagery) New for 2016 GIS B - 11 X 17 (Aerial Imagery) New for 2016 GIS C - 18 X 24 (Aerial Imagery) New for 2016 GIS C - 18 X 24 (Aerial Imagery) New for 2016 GIS D - 24 X 36 (Aerial Imagery) New for 2016 GIS D - 24 X 36 (Aerial Imagery) New for 2016 GIS D - 24 X 36 (Aerial Imagery) New for 2016	Assessor Per Hour Per CD	\$5.00 + price of photocopies \$2.00 \$0.15 \$0.50 \$20.00 \$35.00 \$35.00 \$3.00 \$5.00 \$6.00 \$10.00 \$10.00 \$12.00 \$14.00 \$16.00	\$5.00 + price of photocopies \$2.00 \$0.15 \$0.50 \$20.00 \$35.00 \$20.00 \$35.00 \$3.00 \$5.00 \$6.00 \$10.00 \$10.00 \$12.00 \$14.00 \$16.00		

2	020-2021 Buuget		
Description	Rate	FY 2020 Fees	FY 2021 Fees
Parks, I	Recreation and Tourism		
Admission Fees (All Parks)			
Daily Parking	Per Vehicle	\$2.00	\$3.00
Daily Parking	Per Boat and Trailer	\$5.00	\$5.00
Annual Pass-Calendar Year (Commercial Use)	Per Boat and/or Trailer	\$100.00	\$100.00
Annual Pass - Calendar Year (Oconee County Residents)		\$25.00	\$25.00
Annual Pass - Calendar Year - Discounted for Senior Citizen (62+ Years Old), Legally Disabled, and Veterans		FREE	FREE
Annual Pass - Calendar Year - Out of County, South Carolina Residents		\$50.00	\$50.00
Annual Pass - Calendar Year - Out of County, South Carolina			
Residents Discounted for Senior Citizen (62+ Years Old),		\$40.00	\$40.00
Legally Disabled, and Veterans			
Camping (All Parks)	Don Ni mb4	#20.00	#20.00
Oconee County Resident	Per Night	\$20.00	\$20.00
Non-Resident	Per Night	\$25.00	\$25.00
Waterfront Site - Oconee County Resident	Per Night	\$25.00	\$25.00
Waterfront Site - Non-Resident	Per Night	\$30.00	\$30.00
Winter Camping Rate (November 1 - February 28)	Per Night	\$15.00	\$15.00
All campers must have current license plates.			
No site may be occupied for more than thirty (30) days.			
Building Reservations (All Parks)			
Moving to full day rentals only, except Chau Ram	Full Day Oak	# 400.00	# 400.00
Recreation Building - 1 to 100 People	Full Day Only	\$100.00	\$100.00
Recreation Building - 101 to 200 People	Full Day Only	\$200.00	\$200.00
Recreation Building - 201 to 300 People	Full Day Only	Must Call to set up	Must Call to set up
Recreation Building - 301 or More People	Full Day Only	Must Call to set up	Must Call to set up
Picnic Shelters			
Chau Ram Park	110.5	400.00	400.00
Shelter #1 - Maximum Number of 36 People	1/2 Day	\$30.00	\$30.00
Shelter #2 - Maximum Number of 36 People	1/2 Day	\$20.00	\$30.00
Shelter #3 - Maximum Number of 12 People	1/2 Day	\$20.00	\$20.00
Gazebo #1 - Maximum Number of 12 People	1/2 Day	\$20.00	\$20.00
Gazebo #2 - Maximum Number of 12 People	1/2 Day	\$20.00	\$20.00
Recreation Building - 1 to 50 People	1/2 Day	\$50.00	\$50.00
Recreation Building - 51 to 100 People	1/2 Day	\$100.00	\$100.00
Recreation Building - 101 to 150 People	1/2 Day	\$150.00	\$150.00
Recreation Building - 151 to 200 People	1/2 Day	\$175.00	\$175.00
South Cove Park			
Pavilion	Full Day Only	\$75.00	\$75.00
High Falls Park			
Patio Deck-Max Number of 100 People	Full Day Only	\$75.00	\$75.00
Point Shelter Max Number of 70 People	Full Day Only	\$75.00	\$75.00
Weddings and Rehearsals			
Weddings	1/2 Day	\$250.00	\$250.00
Weddings	Full Day	\$500.00	\$500.00

Description	Rate	FY 2020 Fees	FY 2021 Fees		
Parks, Recreation and Tourism					
Rehearsal Dinners and Receptions (For Off-Site Wedding	ıs)				
Less Than 100 People	1/2 Day	\$100.00	\$100.00		
Less Than 100 People	Full Day	\$200.00	\$200.00		
101 to 150 People	1/2 Day	\$150.00	\$150.00		
101 to 150 People	Full Day	\$300.00	\$300.00		
151 to 200 People	1/2 Day	\$175.00	\$175.00		
151 to 200 People	Full Day	\$350.00	\$350.00		
Miscellaneous			·		
Tennis	Per Hour to Reserve	\$5.00	\$5.00		
Miniature Golf	Per Game	\$3.00	\$3.00		
Softball Field	Per Hour to Reserve	\$5.00	\$5.00		
Volleyball	Per Hour to Reserve	\$5.00	\$5.00		
Non-Camper Dump Fee To Use Dump Station	Per Use	\$5.00	\$5.00		

20	20-2021 Budget		
Description	Rate	FY 2020 Fees	FY 2021 Fees
	Probate		
Estate and Conservatorship Fees			
In estate and conservatorship proceedings, the fee shall be base	ed upon the gross value		
(1) Property Valuation Less Than \$5,000	a aport ino grood value	\$25.00	\$25.00
(2) Property Valuation cess Than \$3,000 (2) Property Valuation of \$5,000.00 But Less Than \$20,000		\$45.00	\$60.00
			·
(3) Property Valuation of \$20,000.00 But Less Than \$60,000		\$67.50	\$100.00
(4) Property Valuation of \$60,000.00 But Less Than \$100,000		\$95.00	\$150.00
(5) Property Valuation of \$100,000.00 But Less Than \$600,000		\$95.00 + 0.15 of one percent of the property valuation between \$100,000 and \$600,000	\$95.00 + 0.15 of one percent of the property valuation between \$100,000 and \$600,000
(6) Property Valuation of \$600,000.00 or Higher Amount		Set forth in item (5) above + 0.25 of one percent of the property valuation above \$600,000	Set forth in item (5) above + 0.25 of one percent of the property valuation above \$600,000
Filing Affidavit for Collection of Personal Property Under Section 62-3-1201, the Fee Pursuant to Items (1) Through (6) Above Based Upon Property Valuation Shown		See items (1) through (6) above	See items (1) through (6) above
Filing Affidavit for Collection of Personal Property Where the Property Valuation Is Less Than \$100.00		\$12.50	\$12.50
Filing Initial Petition In Any Action or Proceeding Other Than Items (1) Through (6) Above, Same Fee as Charged for Filing Civil Actions In Circuit Court		\$150.00	\$150.00
Issuing Cartified Copy		\$5.00 + \$0.25 per page	\$5.00 + \$0.25 per page
Issuing Certified Copy		copy fee	copy fee
Issuing Exemplified/Authenticated Copy		\$20.00	\$20.00
Filing Demands for Notice		\$5.00	\$5.00
Filing Conservatorship Accountings		\$10.00	\$10.00
Filing Conservatorship Orders		\$5.00	\$5.00
Recording Authenticated or Certified Record		\$20.00	\$20.00
Reopening Closed Estates		\$22.50	\$22.50
Appointment of Special, Temporary or Successor Personal Representative		\$22.50	\$22.50
Filing and Indexing Will Under Section 62-2-901		\$10.00	\$10.00
Certifying Appeal Record		\$10.00	\$10.00
Marriage Fees			
Marriage License - Domestic Violence Fund Fee/Each Marriage Application (State)		\$20.00	\$20.00
Marriage Ceremony Fee - Oconee County Resident		\$25.00	\$25.00
Marriage Ceremony Fee - Out of County Resident		\$25.00	\$25.00
Marriage License Fee - (Total Cost) - Oconee County Resident		\$30.00	\$30.00
Marriage License Fee - (Total Cost) - Out of County Resident		\$45.00	\$75.00
Certified Copy of Marriage License		\$5.00	\$5.00
Filing Marriage License Affidavit		\$1.00	\$1.00
Reforming or Correcting Marriage Record		\$6.75	\$6.75
Issuing Duplicate Marriage License		\$6.75	\$6.75
Newspaper Advertisement Fees		ψ0.7 0	ψο.7 Ο
Notice to Creditor - Daily Journal		\$225.00	\$225.00
-			
Affidavit of NTC Ad		\$5.00	\$5.00

2020	-zuz i Buuget		
Description	Rate	FY 2020 Fees	FY 2021 Fees
	ister of Deeds		
Deeds and Mortgages		\$10.00 more than 4 pages \$1.00 per additional	\$10.00 more than 4 pages \$1.00 per additional
Deed Stamps		\$3.70 per \$1,000 rounded up to next \$500	\$3.70 per \$1,000 rounded up to next \$500
Instrument Which Assigns, Transfers, or Releases Real Estate Mortgage		\$6.00 for first page \$1.00 for each additional	\$6.00 for first page \$1.00 for each additional
Affidavit of Missing Assignment		\$10.00	\$10.00
Lease, Contract of Sale, or Trust Indenture		\$10.00 more than 4 pages \$1.00 per additional	\$10.00 more than 4 pages \$1.00 per additional
Satisfaction of Real Estate Mortgage		\$5.00	\$5.00
Plat Larger Than 8.5 X 14		\$10.00	\$10.00
Plat of "Legal Size" Dimensions or Smaller		\$5.00	\$5.00
Plats Larger Than 17 X 24		\$20.00	\$20.00
Any Other Paper Affecting Title or Possession of Real Estate or Personal Property and Required by Law To Be Recorded, Except Judicial Records		\$10.00 more than 4 pages \$1.00 per additional	\$10.00 more than 4 pages \$1.00 per additional
Power of Attorney, Trustee Qualification, or Other Appointment		\$15.00 more that 4 pages \$1.00 per additional	\$15.00 more that 4 pages \$1.00 per additional
Mechanics Liens		\$10.00 more than 4 pages \$1.00 per additional	\$10.00 more than 4 pages \$1.00 per additional
Cancellation of Mechanics Lien		\$5.00	\$5.00
Uniform Commercial Code (UCC) Financing Statement Filing - UCC1 or UCC3		\$8.00; more than 2 pages \$10.00; more than two debtors \$10.00; each additional debtor more than two \$2.00; continuations \$8.00; amendments \$8.00;assignments \$8.00; partial release \$8.00	\$8.00; more than 2 pages \$10.00; more than two debtors \$10.00; each additional debtor more than two \$2.00; continuations \$8.00; amendments \$8.00;assignments \$8.00; partial release \$8.00
Public Finance Transaction and Manufactured Home Transactions		\$20.00	\$20.00
Copies Mailed \$1.00 to Certify		\$5.00 for 4 pages then \$.25 per additional page	\$5.00 for 4 pages then \$.25 per additional page
Copies - 8.5 X 11	Per Page	\$0.25	\$0.25
Copies - 8.5 X 14	Per Page	\$0.25	\$0.25
Copies - 11 X 17	Per Page	\$0.50	\$0.50

Rate	FY 2020 Fees	FY 2021 Fees
oads and Bridges		
	materials cost	materials cost
	2.5 times the materials	2.5 times the materials
	cost	cost
	\$60.00	\$60.00
	\$250.00 + \$10.00 per sq.	\$250.00 + \$10.00 per sq.
	ft.	ft.
	\$10.00	\$10.00
	\$60.00	\$60.00
	\$60.00 + \$0.10 per linear	\$60.00 + \$0.10 per linear
	ft.	ft.
	\$1,000.00	\$1,000.00
	\$1.50 per foot	\$1.50 per foot
	minimum \$600	minimum \$600
	2.5 times the materials	2.5 times the materials
	cost	cost
		pads and Bridges materials cost 2.5 times the materials cost \$60.00 \$250.00 + \$10.00 per sq. ft. \$10.00 \$60.00 \$60.00 + \$0.10 per linear ft. \$1,000.00 \$1.50 per foot minimum \$600 2.5 times the materials

Rock Quarry					
Rock Sales	Price per ton				
# 1 Crusher Run 1 1/2"	\$11.60	\$11.60			
# 2 Crusher Run (Sap Rock)	\$9.35	\$9.35			
# 3 Surge 2" x 3"	\$12.85	\$13.35			
# 4 Screenings	\$6.10	\$6.60			
# 5 57: 1"	\$12.60	\$13.10			
# 6 789: 3/8" x 1/2"	\$12.10	\$12.60			
# 7 Class A Rip Rap 4" x 8"	\$14.35	\$14.85			
# 8 Class B Rip Rap 9" x 15"	\$14.60	\$15.10			
# 9 Asphalt Sand	\$9.85	\$10.35			
# 11 6M 3/8" x 1"	\$10.35	\$10.35			
#13 Class E Rip Rap (Boulders Larger than 27")	\$19.85	\$20.35			
#14 Flat Boulders	\$22.85	\$23.35			
#15 Class C Rip Rap 15" x 21"	\$14.85	\$15.35			
#16 Class D Rip Rap 21 1/2" x 27"	\$15.10	\$15.60			
#17 Dirt Sales per Ton	\$1.00	\$1.00			
Credit					
Credit Application Fee	\$60.00	\$60.00			

^{*} Quarry Manager may substitute one product, close in scale, for another due to availabilities.

Sheriff Sheriff			
Civil Fees			
Mechanics Liens	Each	\$10.00	\$10.00
Subpoenas	Each	\$10.00	\$10.00
Foreclosures	Each	\$25.00	\$25.00
Judgments	Each	\$25.00	\$25.00
Writs	Each	\$25.00	\$25.00
Trespass Notice	Each	\$15.00	\$15.00
Other	Each	\$15.00	\$15.00
Miscellaneous			
Incident Reports	Each	\$2.00	\$2.00
Record Check	Each	\$5.00	\$5.00
Executions	Each	\$25.00	\$25.00

Louis				
Description	Rate	FY 2020 Fees	FY 2021 Fees	
	Solid Waste			
MSW Transfer Station Tipping Fee- House-Hold	Per Ton	\$50.00	\$50.00	
MSW Transfer Station Tipping Fee - Commercial	Per Ton		\$60.00	
C and D Landfill Tipping Fee (Rate was last set in 2008.)	Per Ton	\$30.00	\$30.00	
Mulch	Per Scoop	\$10.60	\$10.60	
Railroad Ties	Per Ton	\$55.00	\$55.00	
Asbestos	Per Ton	\$85.00	\$85.00	
Solid Waste License's				
Commercial/Industrial	Per Entity	\$100.00	\$100.00	
Residential	Per Entity	\$40.00	\$40.00	
Combined	Per Entity	\$120.00	\$125.00	
Miscellaneous				
Truck Decal	Each	\$5.00	\$5.00	
Credit				
Credit Application Fee		\$60.00	\$60.00	
Billing Late Fee after 15 day grace period		3%	3%	
	Solicitor			
	Solicitor	ΦΕΩ (#50.5 L L #500	
Worthless Check Fee		\$50 for checks <\$500; \$100 dollars for checks \$500.01 to \$1000; and \$150 for checks >\$1000.01	\$50 for checks <\$500; \$100 dollars for checks \$500.01 to \$1000; and \$150 for checks >\$1000.01	
Devel 5.	Treasurer	04.00	04.00	
Decal Fee	Each	\$1.00	\$1.00	
Bad Check Fee Replacement Check Fee	Each Each	\$30.00 \$30.00	\$30.00 \$30.00	

PLANNED ADMINISTRATORS, INC. ADMINISTRATIVE SERVICES ONLY (ASO) AGREEMENT

This Agreement, dated this 23rd day of April 2020, effective for the Administrative Service Period of 12 months beginning May 1, 2020, and ending April 30, 2021, is entered into by and among the Plan Sponsor/Administrator, Oconee County, and the Plan Supervisor, Planned Administrators, Inc. ("PAI").

WITNESSETH:

Whereas, The Plan Sponsor/Administrator identified above has adopted an Employee Health and Welfare Benefit Plan known as the Oconee County Employee Health and Welfare Benefit Plan ("Plan"), which is set forth in the Plan Document, for certain employees and their dependents (hereinafter referred to as "covered persons"); and

Whereas, PAI has been designated by the Plan Sponsor/Administrator as the Third Party Administrator (TPA) to provide administration and claims services for the establishment and operation of the Plan; and

Whereas, the Plan Sponsor/Administrator has requested that PAI perform the services that are specified in the Agreement and PAI has agreed to do same upon the terms and conditions hereinafter set forth.

Now therefore, in consideration of the mutual promises and covenants contained herein, it is hereby agreed as follows:

SECTION 1. ADMINISTRATIVE SERVICES

- 1.1 To the extent specified in Exhibits A, B, C & D attached hereto, PAI shall provide the services for, and shall assist the Plan Sponsor/Administrator in, the administration of the Plan.
- 1.2 PAI shall follow the terms and provisions of the Plan Document in accordance with the Plan Sponsor/Administrator's intent and directions in carrying out the terms and purposes of this Agreement.
- 1.3 To the extent set forth in Exhibits A, B, C & D, PAI shall assist the Plan Sponsor/Administrator in the preparation of any report, or similar papers, required by a state or federal authority, for the Plan.

SECTION 2. PLAN SPONSOR/ADMINISTRATOR OBLIGATIONS

- 2.1 It is understood that the effective performance of all obligations hereunder by PAI will require that the Plan Sponsor/Administrator furnish to PAI certain timely reports and information in a form and manner specified by PAI, and such shall be as follows:
 - A. Previous Plan Document and Health Insurance Contract;
 - B. Plan Summary Booklet;
 - C. Copy of previous Carrier's billing for month preceding the effective date of coverage of the new Plan;
 - Complete, legible, and accurate enrollment forms on all covered employees and timely submission of Employee Data Change Forms and Health Questionnaires when appropriate;
 - E. Any and all necessary information regarding any Excess Loss (Stop Loss) Insurance ("Excess Loss (Stop Loss) Insurance" means the insurance procured by the Plan Sponsor/Administrator that insures against claims made in excess of certain amounts); and
 - F. Other information or documentation as may be required from time to time, within 30 days of request.

If applicable, items A through C shall be delivered to PAI within 15 days of the effective date of this Agreement. Item D shall be delivered to PAI no later than the 20th of each month for enrollments, changes, and questionnaires completed during the prior calendar month.

2.2 PAI shall not be responsible for delay in the performance of the claim and administrative and billing services

caused by failure of the Plan Sponsor/Administrator to furnish any required information on a timely basis.

- 2.3 The Plan Sponsor/Administrator shall comply with all requirements of the Employee Retirement Income Security Act of 1974 and any other laws and regulations covering self-funded employee benefits programs.
- 2.4 The Plan Sponsor/Administrator shall be responsible for determining which covered persons are eligible for benefits under the Plan and shall certify this eligibility to PAI. Eligibility determinations shall be made by the Plan Sponsor/Administrator in compliance with the terms of the Plan Document. The Plan Sponsor/Administrator is responsible for ensuring that any member (employees or employees' dependents who Plan Sponsor/Administrator determines are eligible to participate in the Plan and who have elected to participate in the Plan) coverage rescissions reported to PAI are due to fraud, intentional misrepresentation of material fact or non-payment of premium contribution amounts. Any member notices required by law due to rescissions of coverage are also the Plan Sponsor/Administrator's responsibility. The Plan Sponsor/Administrator is responsible for reconciling its employment records to the lists of covered employees on PAI's monthly invoices, and reporting any discrepancies to PAI.
- 2.5 The Plan Sponsor/Administrator shall open and maintain a separate checking account at the bank of its choice, from which claims payments will be issued. The Plan Sponsor/Administrator shall provide PAI with bank account documentation, i.e. signature card, MICR encoded bank specifications sheet. Claims checks will be issued from this account on a twice-weekly basis. The Plan Sponsor/Administrator shall be responsible for timely deposit of sufficient funds for claims checks to be mailed two business days following the date of the check issuance (check date). Escheat/Unclaimed Funds reporting and compliance shall be the responsibility of the Plan Sponsor/Administrator.
- 2.6 The Plan Sponsor/Administrator is responsible for timely payment of all premiums for any insurance purchased by or for the benefit of the Plan. The Plan Sponsor/Administrator has the final authority to decide the insurance company(s) that will provide any such insurance.
- 2.7 If the Plan Sponsor/Administrator purchases COBRA services from PAI, Plan Sponsor/Administrator shall:
 - A. Complete a COBRA initial notification form (which shall be provided by PAI or its designee within ninety (90) days of any new employees and within thirty (30) days of a member's Qualifying Event (as defined in the Plan Document);
 - Determine the amount of contributions required for COBRA continuation coverage and notify PAI or its designee of such amount;
 - C. Inform PAI or its designee of continuation rights, by use of the COBRA notification form or other electronic means upon the occurrence of a Qualifying Event;
 - Notify PAI or its designee upon receipt of notification of any second Qualifying Event.

If the Plan Sponsor/Administrator does not purchase COBRA services from PAI, then this section is not applicable.

- 2.8 Internal Revenue Code Section 125 Plan ("125 Plan") Services: If applicable and if the Plan Sponsor/Administrator purchases 125 Plan Services from PAI, then the Plan Sponsor/Administrator shall:
 - A. Sponsor and encourage employee support of the 125 Plan.
 - B. Provide PAI or its designee (in a format reasonably acceptable to PAI or its designee) any necessary employee payroll, census, benefit information and any other information reasonably requested from time to time by PAI or its designee.
 - C. Be responsible for creation of any 125 Plan documents.
 - D. At all times be responsible for contributions to the 125 Plan and funds held by the 125 Plan.

- E. Report participant terminations and changes of family status to PAI or its designee.
- F. Reconcile payroll amounts redirected to the 125 Plan.
- G. Complete and file form(s) 5500 with the IRS each plan year.
- H. Initiate any action required in the event 125 Plan becomes discriminatory.
- I. Distribute funds according to the requirements of the 125 Plan and PAI's or its designee's direction.

If the Plan Sponsor/Administrator does not purchase 125 Plan Services from PAI, then this section is not applicable.

- 2.9 Summary of Benefits and Coverage (SBC): The Plan Sponsor/Administrator agrees:
 - A. To promptly provide to PAI the information necessary to complete the SBC;
 - B. There is an understanding and agreement that the Plan Sponsor/Administrator's failure to provide information in a timely manner may substantially delay and/or jeopardize the timely delivery of the SBC;
 - C. To distribute the SBC required under the Patient Protection and Affordable Care Act (PPACA) to members;
 - D. To ensure that electronic access shall be restricted to a "read-only" or similar basis;
 - E. To replace any hard-copy SBC that is modified by PAI;
 - F. That the hard-copy SBC on file with PAI shall control in the event of any discrepancy; and
 - G. That the Plan Sponsor/Administrator remains solely responsible for the content of the SBC and all other legal requirements related to the SBC. To the extent that PAI incurs any liability as a result of the preparation or distribution of the SBCs to Plan Sponsor/Administrator's members, Plan Sponsor/Administrator shall fully indemnify PAI.

SECTION 3. PAYMENTS

- 3.1 Monthly Billing Monthly billings reflecting Fixed Costs (all Plan Costs except Claim Costs) will be provided to the Plan Sponsor/Administrator to arrive approximately seven (7) calendar days prior to the first day of the month in which it is due. This bill will reflect all written changes received by PAI prior to the 10th day of the previous month. Payment is due on the 1st day of each month, and will be delinquent if not received prior to the 10th. All claims adjudication will be curtailed on delinquent accounts until such time as the account is brought current. If payment is not received within 30 days following the due date, PAI Administrative and Claims Services may be cancelled. If life insurance premiums are included on the billing, that coverage will also be cancelled. The Plan Sponsor/Administrator is required to pay as billed and accept reasonable or appropriate retroactive additions or terminations, if applicable, on the subsequent month's billing.
- 3.2 If during the operation of the Plan, any tax (other than state or federal income taxes), or any other assessment or premium charge shall be assessed against the Plan, or if PAI is required to pay such tax, PAI shall report the payment to the Plan Sponsor/Administrator and the Plan Sponsor/Administrator shall reimburse PAI for the same, to exclude any expenses or taxes that are not appropriately allocable to the operation of the Plan.
- 3.3 In addition to monthly administrative, claims, and handling fees, the Plan Sponsor/Administrator shall pay PAI additional charges for any special request items or services not specifically covered in Exhibits A, B, C & D. Such items may be:
 - Printing and supplies expenses incurred after exhausting the supplies provided under the initial set-up fee for Plan inserts, Plan Document changes, ID cards, etc.;
 - B. Special statistical reports other than customary or annual reports, (See Exhibit B, paragraph F). Unusual or

extraordinary expenses for services or support that PAI and the Plan Sponsor/Administrator mutually agreed upon.

- 3.4 All charges incurred as a result of paragraph 3.3 will be submitted for payment on the next Plan monthly billing statement and subject to payment in full with that billing remittance.
- 3.5 All charges incurred for services to be rendered for an administrative run-out of claims at termination of a contract will be billed and remitted as set forth in Section 9, Termination of Agreement, paragraph 9.5.
- PAI has the right to change the monthly Fixed Costs charges, in the following circumstances. PAI will, to the extent possible, give the Plan Sponsor/Administrator no less than thirty (30) days advance written notice of the change. The portion of the Fixed Costs representing policy premiums (if any) may be changed at any time the policy premiums are changed by the insurer(s). The administrative service fees of PAI may be changed once every twelve months. PAI may also change the administrative service fees (1) on the date a substantive change is made to the Plan which increases the responsibilities of PAI or (2) on the date the number of employees covered by the Plan has changed by 25% or more since the date the then current administrative services fees were effective. If Fixed Costs charges change during the term of this Agreement, an amended Schedule D will be prepared, agreed upon and initialed by both parties to the Agreement.

SECTION 4. MISCELLANEOUS PROVISIONS

- 4.1 PAI in performing its obligations under this Agreement is acting only as an agent of the Plan Sponsor/Administrator. For the purposes of the Employee Retirement Income Security Act of 1974, as amended from time to time, and any applicable state legislation of similar nature, the Sponsor shall be the Administrator of the Plan, unless the Sponsor by action of its Board of Directors designates an individual or committee to act as Administrator. In no instance shall PAI be deemed to be, or be, the Sponsor or the Administrator of the Plan for purposes of the Employee Retirement Income Security Act of 1974, as amended from time to time. Both parties acknowledge and agree that all documents and records generated by PAI in performance of its obligations under this Agreement are owned by the Plan Sponsor/Administrator, and that PAI serves as the custodian of such documents and records on behalf of the Plan Sponsor/Administrator.
- 4.2 PAI shall not be liable, nor advance its funds, for the payment of claims under the Plan or insurance or other premiums or monies owed to other providers of goods or services that are the responsibility of the Plan Sponsor/Administrator. PAI shall not be considered the Insurer or Underwriter of the liability of the Plan Sponsor/Administrator to provide benefits for the Plan's covered persons and the Plan Sponsor/Administrator shall have final responsibility and liability for payment of claims in accordance with the provisions of the Plan.
- 4.3 This Agreement shall not restrict PAI from pursuing any and all legal or equitable remedies from any party for any claims, lawsuits, settlements, judgments, costs, penalties, liabilities and expenses ("Damages") resulting from, or related to, any third party claim under this Agreement or the Sponsor/Administrator's Plan or the Plan Document if PAI is acting or administering the Sponsor/Administrator's benefits or Plan Document at the express direction and/or instruction of Sponsor/Administrator unless such Damages are the direct consequence of criminal conduct, fraud or willful misconduct on the part of PAI.
- PAI agrees to indemnify and hold harmless the Plan Sponsor/Administrator from any and all claims, lawsuits, settlements, judgments, costs, penalties, liabilities and expenses, including a reasonable attorney's fee (for attorneys chosen by The Plan Sponsor/Administrator), arising out of or related to the Plan, Plan Document or this Agreement, but only if resulting from PAI's criminal conduct, fraud, or willful misconduct.
- 4.5 The Plan Sponsor/Administrator also recognizes and agrees that Plan Sponsor/Administrator's failure to adhere to the check release process as outlined in Section 4.10, or Plan Sponsor/Administrator's failure to pay the Administrative Fee due to PAI under this Agreement, may result in PAI incurring significant costs and has the potential to result in a delay in the release of the claims checks, Provider Vouchers and Explanation of Benefits Statements beyond the time frames for such release as set forth in the U.S. Department of Labor claims regulations. In the event that the Plan Sponsor/Administrator delays the release of any claims checks, or fails to

- pay the Administrative Fee, PAI will be entitled to indemnification for any and all claims, lawsuits, settlements, judgments, costs, penalties, liabilities and expenses, including attorneys' fees (for attorneys chosen by PAI), resulting from, or arising out of, based on, or in connection with such delay or non-payment.
- 4.6 PAI may secure the services of actuaries, computer service firms and any other firms it deems necessary in performing its duties under this Agreement.
- 4.7 Both parties acknowledge and agree that pursuant to this Agreement, PAI is an independent contractor under South Carolina State law. Personnel performing services under this Agreement will remain employees of their respective parties and no such employee of either party shall be considered in any way to be an agent, officer, representative, or employee of the other party, or have binding authority as an agent, officer, representative, or employee of the other party.
- 4.8 A. If PAI becomes aware of an excess payment or overpayment made under the Plan in excess of \$50.00, PAI shall use its standard overpayment collection processes and procedures to attempt to recover any overpayment; PAI will not attempt to recover overpayments in the amount of \$50.00 or less. PAI's services for its standard overpayment collection processes are included in the Administrative Charge. In the event PAI uses the services of a Medical Provider Audit Firm ("MPAF"), the fee for such MPAF services shall be based on a percentage of the amount recovered and is listed on Exhibit D. PAI, in its sole discretion, shall settle and resolve overpayments on any basis it determines is reasonable (provided that PAI may only pursue litigation in accordance with this Section 4.8), including payment of less than the entire overpayment amount. Notwithstanding the foregoing, PAI is not required to initiate court proceedings to comply with this Section 4.8; however, if PAI determines that litigation is necessary to collect the overpayment, PAI will notify Plan Sponsor/Administrator, and Plan Sponsor/Administrator will be solely responsible for the decision to pursue litigation and funding all litigation costs and expenses, including attorney's fees; PAI shall deliver any related files to the Plan Sponsor/Administrator for the Plan Sponsor/Administrator to pursue such amount. PAI shall notify the Plan Sponsor/Administrator whenever attempted recovery of overpayments is unsuccessful, and the Plan Sponsor/Administrator shall hold PAI harmless for any overpayment not recovered.
 - B. If PAI becomes aware of a subrogation claim in excess of \$50.00, PAI shall use its standard processes and procedures to attempt to recover the subrogation claim; PAI will not attempt to recover overpayments in the amount of \$50.00 or less. PAI shall charge an additional fee based on a percentage of the subrogation amount recovered (hereinafter the "Subrogation Fee"). The Subrogation Fee is listed on Exhibit D and is not included in the Administrative Charge or any other fee described herein. PAI, in its sole discretion, shall settle and resolve all such claims on any basis it determines as reasonable, including collection of less than the entire amount of such claim and contributions to the Member's attorney's fees. Notwithstanding the foregoing, PAI is not required to initiate court proceedings to comply with this Section 4.8. In the event PAI determines litigation is necessary to recover a subrogation claim, PAI will notify Plan Sponsor/Administrator, and Plan Sponsor/Administrator will be solely responsible for the decision to pursue litigation and funding all litigation costs and expenses, including attorney's fees; PAI shall deliver any related files to the Plan Sponsor/Administrator, for the Plan Sponsor/Administrator to pursue such amount. PAI shall notify the Plan Sponsor/Administrator whenever attempted recovery of subrogation claims is unsuccessful, and the Plan Sponsor/Administrator shall hold PAI harmless for any subrogation claim not recovered. If the Plan Sponsor/Administrator separately contracts with an outside vendor for subrogation services, references to subrogation recovery in this paragraph are not applicable.
- 4.9 The Plan Sponsor/Administrator has separately contracted with a pharmacy benefits manager ("PBM"). PAI shall be entitled to rely on any information provided to it by the Plan Sponsor/Administrator's PBM. PAI shall base certain eligibility, coverage and other determinations in the performance of its responsibilities under this Agreement in reliance on the information so provided, and shall not be required to confirm or verify the accuracy, authenticity or completeness of any information so provided. PAI shall not be liable for any damages that may result from its reliance on and/or utilization of inaccurate or incomplete information received from the Plan Sponsor/Administrator's PBM. If the Plan Sponsor/Administrator's PBM does not electronically exchange member level claims data with PAI, then PAI is not responsible for (1) integrating pharmaceutical claims payment information into members' maximum out-of-pocket accumulators or (2) inclusion of pharmaceutical claims

- payment information in stop loss claims submissions for reimbursement.
- 4.10 The Plan Sponsor/Administrator agrees to operate under the prescribed procedures for auto-release of their claims checks. Checks will be mailed two business days after the date of the checks. Failure of the Plan Sponsor/Administrator to comply with prescribed auto-release procedures may result in immediate placement of claims processing on administrative hold.
- 4.11 PAI shall not be bound by any notice, or directive or request unless and until it is received in writing at its office in Columbia, South Carolina, addressed to Planned Administrators, Inc., Post Office Box 6927, Columbia, South Carolina 29260.
- 4.12 This Agreement, including any attached Exhibit, Schedule, Attachment or Supplement, contains the entire agreement between the parties with respect to the subject matter hereof and it supersedes all prior oral or written agreements, commitments or understandings with respect to such matters. Unless otherwise provided in this Agreement, no modification or waiver of any of the provisions, or any future representation, promise, or addition, shall be binding upon the parties unless made in writing and signed by both parties.

SECTION 5. LAWS GOVERNING AGREEMENT

This Agreement shall be construed and enforced according to the laws of the State of South Carolina, except to the extent such laws are preempted by the Employee Retirement Income Security Act of 1974 and any other federal law in which such federal law shall apply.

SECTION 6. AGREEMENT COUNTERPARTS

This Agreement may be executed in any number of counterparts, each of which shall be deemed an original, and said counterpart shall constitute but one of the same instrument.

SECTION 7. MODIFICATION OF AGREEMENT

This Agreement and any attachments thereto constitute the entire Agreement between the parties. Changes in the Agreement or in any attachments must be mutually agreed to, in writing, signed and delivered to the respective parties.

SECTION 8. TIME LIMIT FOR FILING CLAIMS

- 8.1 It is understood that the Plan Sponsor/Administrator has implemented a self-funded health benefit plan and that all provisions of the Plan must be described in a Plan Document.
- 8.2 The Plan Sponsor/Administrator understands that if it purchases Excess Loss (Stop Loss) coverage to reimburse it for some losses sustained under the Plan, the coverage contract will contain a time limit within which covered and complete claims must be filed by persons covered under the Plan in order for the loss to be reimbursable to the Plan Sponsor/Administrator.
- 8.3 It is understood that the Plan Sponsor/Administrator is responsible for the Plan Document and for all provisions in the Plan Document including, but not limited to, a description of any time limits within which complete claims must be filed. It is understood, further, that if the Plan Document provides for a longer time period to pay claims than the Excess Loss (Stop Loss) coverage provides, there could be claims payable under the Plan which will not be reimbursed by the Excess Loss (Stop Loss) contract, which otherwise might have been reimbursable. In all cases where claims are submitted to PAI for payment, PAI is responsible for processing and presenting claims for payment to the Plan Sponsor/Administrator in a time and manner as specified in Exhibit B, and within a reasonable timeframe to secure reimbursement under the Excess Loss (Stop Loss) contract. If PAI receives a claim after the deadline for reimbursement under the Excess Loss (Stop Loss) contract, PAI will promptly notify the Plan Sponsor/Administrator. PAI will not disrupt the standard flow of the adjudication process, but will follow its standard processing procedures.

Claims must be filed with PAI within the time requirements as set forth in the Plan Document, unless it was not

- reasonably possible to do so. PAI will determine if enough information has been submitted to enable proper consideration of the claim.
- 8.4 For purposes of claims processing, a complete claim is one that includes all information necessary for PAI to properly adjudicate the claim. If PAI receives incomplete claims or if the claim is considered incomplete due to any other information being needed, PAI will request the needed information and the Plan Sponsor/Administrator shall be notified in writing, via a monthly "LPR-Claim Letter Listing" report, which informs the Plan Sponsor/Administrator about any claims received by PAI that are pending additional information. This report provides information regarding all letters PAI has sent out to subscribers on behalf of the Plan Sponsor/Administrator, requesting additional information necessary to complete the adjudication of the claim in question. PAI will use reasonable means to secure the information needed for the incomplete claim to become complete. It is ultimately, however, the responsibility of the Plan Sponsor/Administrator to secure any information needed by PAI.
- 8.5 If PAI receives any claim which is incomplete, as described in paragraph 8.4 and the information needed to make the claim complete is not received within the claim filing and payment time limit in the Excess Loss (Stop Loss) contract, that claim if subsequently paid under the Plan may not be reimbursed to the Plan Sponsor/Administrator by the carrier providing the Excess Loss (Stop Loss) coverage.

SECTION 9. TERMINATION OF AGREEMENT

- 9.1 This Agreement may be terminated by either party by written notice of intention to terminate given to the other party, to be effective as of a certain date set forth in the written notice which shall not be less than thirty (30) days from the date of such notice. Failure by the Plan Sponsor/Administrator to render written notice of at least thirty (30) days will result in the equivalent of one month's administrative service fees being due to the Plan Supervisor, payable immediately. Failure of the Plan Sponsor/Administrator to remit said amount will void and invalidate any further obligation of PAI to furnish materials or data as outlined in Section 9, paragraph 9.5, item C.
- 9.2 This Agreement shall automatically terminate in the event of:
 - A. Bankruptcy or insolvency of the Plan Sponsor/Administrator or PAI:
 - B. Failure by the Plan Sponsor/Administrator to deliver to PAI on a timely basis the reports and information set forth in Section 2, paragraph 2.1;
 - C. Merger, sale or consolidation of Plan Sponsor/Administrator, unless the surviving entity, as new Plan Sponsor/Administrator, and PAI agree to continue this Agreement;
 - Merger, sale or consolidation of PAI, unless the surviving entity, as new Plan Supervisor, and Plan Sponsor/Administrator agree to continue this Agreement;
 - E. The enactment of any law or the promulgation of any regulation, which makes illegal the continuance of this Agreement or the performance of any obligations hereunder;
 - F. Failure of the Plan Sponsor/Administrator to deposit funds for the payment of claims within a two week time period from the date of the checks.

Provided, however, in the event of any termination of this Agreement pursuant to items A through F of this Section 9.2, such termination shall not occur and shall not be effective until the 15th day after the terminating party notifies the other party in writing that the Agreement is being terminated. As to items B and F above, there shall be a right to cure the default during the first 7 days of this 15-day notice period.

- 9.3 In the event of termination of this Agreement, PAI shall complete the processing of all fully documented requests for claim payments under the Plan that were received by it and are due and payable prior to the termination of this Agreement, but it shall have no obligation:
 - A. To complete the processing of any such requests upon its determination that the Plan Sponsor/Administrator

- has failed to provide funds for the payment of benefits due;
- B. To process requests for claim payments that were received by it after termination of this Agreement;
- To process requests for claims payment for which full documentation does not arrive at PAI until after the termination of the Agreement;
- D. To issue checks after the termination date for requests for claim payment relative to conditions existing on or after such date.
- 9.4 All checks issued by PAI, which are outstanding upon the termination of this Agreement or issued thereafter in accordance with Section 9, paragraph 9.3, shall continue to be the responsibility and liability of the Plan Sponsor/Administrator. The Plan Sponsor/Administrator shall continue to be responsible and liable for the payment of all benefits and expenses under the Plan after the termination of this Agreement.
- 9.5 Notwithstanding anything herein to the contrary, if the Agreement is terminated for any reason the following applies:
 - A. Termination of this Agreement will result in cessation of all administrative and claims services, upon the date of termination. However, when mutually agreeable the Plan Sponsor/Administrator can request an Administrative and Claims Service Agreement only, to allow for the orderly resolution of the incurred but not paid, pending claims (runout). This in no way will be construed as an extension of any insurance contracts that may exist. Such an agreement can be arranged for three months at a time (up to a total of 12 months), and the runout fees will be based on the administrative rates and number of enrollees on the invoice of the final month of the contract. The monthly runout fees will be determined at the time of contract termination. The monthly runout fees will be equal to 100% of the last contract month's administrative fees for the fourth through sixth months, and 25% of the last contract month's administrative fees for the seventh through twelfth months. Any runout PPO network fees are not reduced quarterly in the same manner as the administrative fees. The runout fees will be payable in advance, unless otherwise agreed upon.
 - B. PAI will deliver to the Plan Sponsor/Administrator, for a standard end-of-contract reporting fee of \$500.00, the following items after the termination of this Service Agreement:
 - The Plan year-end closing documentation;
 - 2. A final accounting of all reimbursements made by the Excess Loss (Stop Loss) Carrier;
 - 3. All unused check stock:
 - Copies of paperwork on outstanding reimbursements which was forwarded to Excess Loss (Stop Loss) Carrier;
 - Claims submitted but not processed;
 - 6. All claims documentation and other materials utilized to process claims;
 - 7. A listing of all deductible and out-of-pocket accumulations;
 - Any other documents or records for which PAI is responsible pursuant to the terms of this Agreement.
 - C. The delivery of those items in the paragraph above to the Plan Sponsor/Administrator or its representative will release PAI of all further administrative, legal, financial and consultative responsibility of any ongoing or future actions that may be taken by claimants or providers of services, etc.

In Witness whereof, the Plan Sponsor/Administrator and PAI have executed this Agreement as of the day and year first above written.

For:	OCONEE COUNTY	For:	PLANNED ADMINISTRATORS, INC. (PAI)
Ву:	(Signature)	Ву:	(Signature) Resy
Name:	Amanda F Brock	Name:	PJ Rescigno (Print)
Title:	administrator	Title:	AVP Sales and Marketing
Date:	04.28.2020	Date:	04/30/2020
	(Planes autor avant data signed)		ZBI Company of the Co

EXHIBIT A

General Administrative Services

- PAI will provide technical assistance, guidance and administrative support in the preparation for approval by the Plan Sponsor/Administrator of the following:
 - A. Standard Plan Document with the Schedule of Benefits (Benefit Booklet);

 (If Plan Sponsor/Administrator has not returned an approved and executed copy of the Plan Document prior to the receipt of Services, then the version of the Plan Document initially provided to the Plan Sponsor/Administrator shall control.)
 - B. Billing format;
 - C. Checks for any bank account.
- 2. PAI will provide the following:
 - A. Enrollment/Change Forms;
 - B. Claim Forms (medical, dental, and disability);
 - C. Health Questionnaires;
 - D. Monthly billing;
 - E. Explanation of benefit forms (EOB);
 - F. Standard PAI identification cards.
- PAI may perform the marketing function to obtain quotes and coordinate the procurement process for any Stop Loss Insurance Contracts.
- 4. PAI will furnish information to the Plan Sponsor/Administrator necessary for the Plan Sponsor/Administrator to complete 5500 filings (if applicable), within the prescribed deadline of 120 days from end of Plan year. It is the Plan Sponsor/Administrator's responsibility to determine whether the Plan is required to file Form 5500.
- PAI will print and mail 1099s to the appropriate recipients at the end of each calendar year. PAI's actual cost will be billed to the Plan Sponsor/Administrator. PAI will also electronically file the 1099 information returns with the appropriate governmental authorities, on behalf of the Plan Sponsor/Administrator.
- 6. If Plan Sponsor/Administrator purchases COBRA Services from PAI, PAI or its designee shall:
 - A. Mail the initial COBRA rights notice (as approved by the Department of Labor) to the member or dependent under the Plan. A separate COBRA rights notice will be mailed to the covered spouse if applicable.
 - B. Send the appropriate COBRA notice and election forms to the qualified beneficiaries and monitor the election period for the COBRA beneficiaries upon notice of a qualified member. (Forms must be completed in its entirety; incomplete elections will be treated as elected as offered.)
 - C. Bill and collect the initial premium payment covering the period during which coverage would have normally ended to the date the beneficiary elects COBRA continuation.
 - D. Bill and collect the monthly premiums from the COBRA beneficiaries who elected continuation of coverage beginning with the first monthly premium due after notice of continuation coverage is made by the beneficiary.
 - E. Monitor the appropriate continuation of coverage period for each beneficiary and disenroll the beneficiary at the end of the period of continued coverage.
 - F. Send conversion notices to eligible COBRA beneficiaries to the extent and within the period prescribed by applicable law, provided that a conversion option is included in their Plan Document.
 - G. Not be responsible for giving notice to the COBRA continuants of any open enrollment periods as well as the available benefit plan options and applicable premium rates for the periods.
 - H. Provide reports as follows:

- a monthly report summarizing the following items for the preceding month: coverage elections and terminations; premium payment status; eligibility expirations; and all changes related to coverage and/or demographics that have been affected;
- a daily report indicating: receipt of initial premium, notice of election (including type of coverage chosen) and notice of termination (including date of and reason for termination);
- 3) additional reports may be available upon mutual agreement and for an additional fee.
- Forward contributions received for the preceding month to Plan Sponsor/Administrator on a monthly basis, less
 any amount due as payment for COBRA Services furnished pursuant to this Agreement.

Neither PAI nor its designee shall be responsible for providing notice of any open enrollment periods, available benefit plan options, and/or applicable premium rates for such periods.

PAI or its designee shall rely upon any information provided to it by the Plan Sponsor/Administrator, shall base certain eligibility, coverage and other determinations in the performance of its responsibilities under this Agreement in reliance on the information so provided, and shall not be required to confirm or verify the accuracy, authenticity or completeness of any information so provided. PAI's or its designee's only obligation hereunder shall be to compile such information accurately and to utilize such information in performing its responsibilities under this Agreement.

If the Plan Sponsor/Administrator does not purchase COBRA services from PAI, then this section is not applicable.

- 7. If Plan Sponsor/Administrator purchases 125 Plan Services from PAI, PAI or its designee shall:
 - A. Provide sample announcement letters, sample communications materials for employee education and annual enrollment materials as requested by the Plan/Administrator.
 - B. Process employee reimbursement requests as directed by the Employer's Section 125 Plan, 125 Plan Master Application and IRS guidelines.
 - C. Provide toll-free customer service access via telephone.
 - D. Provide 125 Plan discrimination reports at the beginning and end of the year.
 - E. Provide standard monthly reports for reconciling amounts redirected to the 125 Plan. Standard monthly reports include:
 - 1) Reports detailing the monthly administrative fees;
 - 2) Reports detailing billing for employees; and,
 - 3) Reports detailing employees' elections and participation.
 - F. Not have any obligation or duty to maintain any accounts or handle funds on behalf of the Plan Sponsor/Administrator.

If the Plan Sponsor/Administrator does not purchase 125 Plan Services from PAI, then this section is not applicable.

EXHIBIT B

Claim Payment Services

- PAI shall, in accordance with the terms of the Plan Document or other written agreements, as originally stated or as subsequently amended, do the following:
 - A. Promptly process claims with respect to covered persons and calculate the amounts due and payable in accordance with the Plan Document.
 - B. Prepare for signature by the authorized party, process and distribute payment checks drawn on the Plan's checking account,
 - C. Prepare and submit all reports and notices of claims to the reinsurer in a time and manner required by the Excess Loss Insurance Policy; maintain records reasonably required by the reinsurer and furnish to the reinsurer upon request, all pertinent data with respect to Covered Persons as required by the Excess Loss Insurance Policy; or perform any other duty in a time and manner as specified in the Excess Loss Insurance Policy. PAI shall promptly notify Plan Sponsor/Administrator of any notices received by PAI from the reinsurer, and promptly forward Excess Loss Insurance reimbursements received from the reinsurer to the Plan Sponsor/Administrator.
 - D. Maintain current and complete records and files of claim payments for each covered person in accordance with PAI's current practices.
 - E. Request, as needed, any Medical Records necessary with which to process claims and file claims reimbursements with the Excess Loss (Stop Loss) carrier on behalf of the Plan Sponsor/Administrator. The Plan Sponsor/Administrator shall be responsible for any expenses incurred in obtaining these Medical Records. This expense will be charged against the Plan Sponsor/Administrator's claims account.
 - F. Submit the following claims related reports to the Plan Sponsor/Administrator:
 - Check register;
 - 2. Monthly Individual Specific Analysis (policy year); Benefit Analysis (month-to-date) and Coverage Analysis;
 - 3. Loss Ratio Report and Benefit Analysis (year-to-date);
 - 4. The reports in items 1 through 3 above, if requested at intervals other than specified above, will be provided for an additional fee. Non-standard reports such as Cost Containment, Lag Studies, or other program reports, can also be provided for an additional fee. Any such additional fees will be pre-approved by the Plan Sponsor/Administrator.
 - G. Conduct reviews of all written appeals of claim decisions. Claims appeal findings and determinations are subject to the Plan Sponsor/Administrator's right for final approval or denial.

EXHIBIT C

Agreement Regarding Disclosure of Group Claim Information

HIPAA

- 1. HIPAA. For purposes of this Section 1, any reference to Plan Sponsor/Administrator shall include any group health plan administrated pursuant to the Administrative Services Agreement (the "Agreement").
 - A. Privacy of Protected Health Information.
 - PAI is permitted or required to use or disclose Protected Health Information ("PHI") it creates or receives for or from Plan Sponsor/Administrator's health plan or to request PHI on Plan Sponsor/Administrator's health plan's behalf as follows:
 - a. PAI is permitted to request the PHI on Plan Sponsor/Administrator's health plan's behalf, and to use and to disclose the Minimum Necessary PHI to perform functions, activities, or services for or on behalf of Plan Sponsor/Administrator's health plan, as specified in this Agreement.
 - b. PAI may use or disclose PHI it creates for or receives from Plan Sponsor/Administrator as necessary for data aggregation purposes. PAI may use the PHI for PAI's proper management and administration or to carry out PAI's legal responsibilities. PAI may disclose the PHI for PAI's proper management and administration or to carry out PAI's legal responsibilities only if:
 - 1) The disclosure is required by law; or
 - 2) PAI obtains reasonable assurances, in the form of a written contract, from any person or organization to which PAI will disclose PHI that the person or organization will hold such PHI in confidence and use or further disclose it only for the purpose for which PAI disclosed it to the person or organization or as required by law, and promptly notify PAI of any instance of which the person or organization becomes aware in which the confidentiality of such PHI was breached.
 - ii. PAI will develop, document, implement, maintain, and use appropriate administrative, technical, and physical safeguards that reasonably and appropriately protect the confidentiality, integrity, and availability of Plan Sponsor/Administrator's Electronic Protected Health Information that PAI creates, receives, maintains, or transmits on Plan Sponsor/Administrator's behalf as required by the HIPAA Security Rule and as required by the HITECH Act. PAI also shall develop and implement policies and procedures and meet the HIPAA Security Rule documentation requirements as required by the HITECH Act. PAI agrees to mitigate, to the extent practicable, any harmful effect that is known to PAI of a use or disclosure of PHI by Business Associate in violation of the requirements of this Agreement.
 - PAI will require any of its subcontractors and agents to provide reasonable assurance that such subcontractor or agent will comply with the same privacy and security obligations as PAI with respect to such PHI.
 - iv. PAI's use, disclosure or request of PHI shall utilize a limited data set if practicable. Otherwise, PAI will, in its performance of the functions, activities, services, and operations allowed or required by this Agreement, make reasonable efforts to use, to disclose, and to request of a covered entity only the minimum amount of Plan Sponsor/Administrator's PHI reasonably necessary to accomplish the intended purpose of the use, disclosure or request.
 - v. PAI will neither use nor disclose PHI except as permitted or required by this Exhibit, or as required by law.
 - B. Individual Rights.
 - PAI will, within a reasonable time after Plan Sponsor/Administrator's request, make available to Plan Sponsor/Administrator or, at Plan Sponsor/Administrator's direction, to the individual (or the individual's personal representative) for inspection and obtaining copies, any PHI about the individual that is in PAI's custody or control, so that Plan Sponsor/Administrator may meet its access obligations under 45 C.F.R. § 164.524.
 - PAI will, upon receipt of notice from Plan Sponsor/Administrator, promptly amend any applicable portion of the PHI under 45 C.F.R. § 164.526.

iii. Disclosure Accounting.

- a. PAI will record information concerning each disclosure of PHI, not excepted from disclosure tracking under Section 1(b)(iii)(b) below, that PAI makes to Plan Sponsor/Administrator or a third party. For repetitive disclosures made by PAI to the same person or entity for a single purpose, PAI may provide (i) the disclosure information for the first of these repetitive disclosures; (ii) the frequency, periodicity or number of these repetitive disclosures; and (iii) the date of the last of these repetitive disclosures. PAI will make this disclosure information available to Plan Sponsor/Administrator within a reasonable time after Plan Sponsor/Administrator's request.
- b. PAI need not record disclosure information or otherwise account for disclosures of PHI that this Agreement or Plan Sponsor/Administrator in writing permits or requires: (i) for purposes of treating the individual who is the subject of the PHI disclosed, payment for that treatment, or for the healthcare operations PAI; (ii) to the individual who is the subject of the PHI disclosed or to that individual's personal representative; (iii) pursuant to a valid authorization by the person who is the subject of the PHI disclosed; (iv) to persons involved in that individual's healthcare or payment related to that individual's healthcare; (v) for notification for disaster relief purposes, (vi) for national security or intelligence purposes; (vii) as part of a limited data set; or (viii) to law enforcement officials or correctional institutions regarding inmates or other persons in lawful custody.
- c. PAI must have available for Plan Sponsor/Administrator the disclosure information required by Section 1(b)(iii)(a) above for the six (6) years preceding Plan Sponsor/Administrator's request for the disclosure information (except PAI need have no disclosure information for disclosures occurring before the effective date of the Agreement).
- iv. PAI will comply with any reasonable requests for restriction requests or confidential communications of which it is aware and to which Plan Sponsor/Administrator agrees pursuant to 45 C.F.R. § 164.522 (a) or (b).
- v. In addition to the obligations described above, PAI will provide such additional individual rights to access and accounting as mandated by and, where applicable, the HITECH Act. Specifically, PAI shall make such access information available in an electronic format where directed by Plan Sponsor/Administrator. In addition, PAI shall include within its accounting, disclosures for payment and health care operations purposes where such recording or accounting is required by the HITECH Act. PAI further shall provide any additional information to the extent required by the HITECH Act and any accompanying regulations.
- vi. Where PAI is contacted directly by an individual based on information provided to the individual by Plan Sponsor/Administrator and where so required by the HITECH Act and/or any accompanying regulations, PAI shall make such disclosure information available directly to the individual.
- vii. PAI will make its internal practices, books, and records, relating to its use and disclosure of PHI, available to the U.S. Department of Health and Human Services to determine Plan Sponsor/Administrator's compliance with 45 C.F.R. Parts 160-64 or the Agreement.
- C. Other Plan Sponsor/Administrator Responsibilities.
 - Plan Sponsor/Administrator shall promptly provide PAI with Plan Sponsor/Administrator's health plan's notice
 of privacy practices and any changes to such notice.
 - Plan Sponsor/Administrator shall provide PAI with any changes to, or revocation of, authorization by an individual to use or disclose PHI, to the extent such changes affect PAI's permitted or required uses and disclosures.
- D. Breach of Privacy Obligations.
 - PAI agrees to report to Plan Sponsor/Administrator any use or disclosure of PHI not provided for by this
 Agreement of which it becomes aware.
 - ii. In the event Plan Sponsor/Administrator determines that PAI has materially breached this Section 1, Plan Sponsor/Administrator may terminate the Agreement upon thirty (30) days prior written notice to PAI and PAI fails to cure the breach within such thirty (30) day period.

- iii. Obligations upon Termination. Upon termination, cancellation, expiration or other conclusion of this Agreement, PAI will, at its sole discretion and if feasible, return to Plan Sponsor/Administrator or destroy all PHI. If PAI agrees to return Plan Sponsor/Administrator's PHI, all costs related to the return of such PHI will be paid by Plan Sponsor/Administrator. PAI may identify any PHI that cannot feasibly be returned to Plan Sponsor/Administrator or destroyed. PAI will limit its further use or disclosure of that PHI that is not returned or destroyed.
- iv. If for any reason Plan Sponsor/Administrator determines that PAI has breached these terms and such breach has not been cured, but Plan Sponsor/Administrator determines that termination of the Agreement is not feasible, Plan Sponsor/Administrator may report such breach to the U.S. Department of Health and Human Services.
- v. PAI will have the right to terminate this Agreement if Plan Sponsor/Administrator has engaged in a pattern of activity or practice that constitutes a material breach or violation of Plan Sponsor/Administrator's obligations regarding Plan Sponsor/Administrator's PHI and, on notice of such material breach or violation from PAI, fails to take reasonable steps to cure the breach or end the violation. If Plan Sponsor/Administrator fails to cure the material breach or end the violation within thirty (30) days after receipt PAI's notice, PAI may terminate this Agreement by providing Plan Sponsor/Administrator written notice of termination, stating the uncured material breach or violation that provides the basis for the termination and specifying the effective date of the termination. If for any reason PAI determines that Plan Sponsor/Administrator has breached the terms of this Section 1 and such breach has not been cured, but PAI determines that termination of this Agreement is not feasible, PAI may report such breach to the U.S. Department of Health and Human Services.
- E. The Plan Sponsor/Administrator, as the plan sponsor of its self-funded group health plan, has amended the plan document to comply with the requirements of 45 CFR Sections 164.314(b) and 164.504(f)(2).
- F. Security Incident. If PAI becomes aware of any Security Incident, PAI shall report the same in writing to Plan Sponsor/Administrator as provided below. PAI agrees to mitigate, to the extent practicable, any harmful effect resulting from such Security Incident.
 - i. In determining how and how often PAI shall report to Plan Sponsor/Administrator in writing the Security Incidents required above, both Plan Sponsor/Administrator and PAI agree that unsuccessful attempts at unauthorized access or system interference occur frequently and that there is no significant benefit for data security from requiring the documentation and reporting of such unsuccessful intrusion attempts. In addition, both parties agree that the cost of documenting and reporting such unsuccessful attempts as they occur would outweigh any potential benefit gained from reporting them. Consequently, both Plan Sponsor/Administrator and PAI agree that this Agreement shall constitute the documentation, notice and written report of such unsuccessful attempts at unauthorized access or system interference as required above and by 45 C.F.R. Part 164, Subpart C and that no further documentation, notice or report of such attempts will be required. By way of example (and not limitation in any way), the Parties consider the following to be illustrative (but not exhaustive) of Unsuccessful Security Incidents when they do not result in unauthorized access, use, disclosure, modification, or destruction of e-PHI or interference with an information system:
 - a. Pings on a Party's firewall,
 - b. Port scans,
 - c. Attempts to log on to a system or enter a database with an invalid password or username,
 - d. Denial-of-service attacks that do not result in a server being taken off-line, and
 - e. Malware (e.g., worms, viruses).
 - ii. Otherwise, PAI will document as required by 45 C.F.R. Part 164, Subpart C and report to Plan Sponsor/Administrator any successful unauthorized access, use, disclosure, modification, or destruction of Plan Sponsor/Administrator's Electronic Protected Health Information of which PAI becomes aware if such security incident either (a) results in a breach of confidentiality; (b) results in a breach of integrity but only if such breach results in a significant, unauthorized alteration or destruction of Plan Sponsor/Administrator's Electronic Protected Health Information; or (c) results in a breach of availability of Plan

- Sponsor/Administrator's Electronic Protected Health Information, but only if said breach results in a significant interruption to normal business operations. Such reports will be provided in writing within ten (10) business days after PAI becomes aware of the impact of such Security Incident upon Plan Sponsor/Administrator's Electronic Protected Health Information.
- G. In addition to any reporting obligations in this Agreement, PAI will report, following discovery and without unreasonable delay, but in no event later than sixty (60) days following discovery, any "Breach" of "Unsecured Protected Health Information" as these terms are defined by the HITECH Act and any implementing regulations. PAI agrees to mitigate, to the extent practicable, any harmful effect it knows to have resulted from Breach. Any such report shall include, to the extent possible, the identification (if known) of each individual whose Unsecured Protected Health Information has been, or is reasonably believed by PAI to have been, accessed, acquired, or disclosed during such Breach, along with any other information required to be reported under the HITECH Act and any accompanying regulations.
- H. Plan Sponsor/Administrator represents and certifies that it is solely responsible for and has obtained consent from all members authorizing the release of PHI by PAI to Plan Sponsor/Administrator or, the Plan Sponsor/Administrator otherwise has the legal authority to review, access, and /or use such information.
- I. Plan Sponsor/Administrator will only use claims information provided by PAI to administer the Plan Sponsor/Administrator's group health plan. This may include auditing, monitoring and evaluating the costs and performance PAI and the Plan Sponsor/Administrator's health plan. Plan Sponsor/Administrator will not use any information provided by PAI for any improper or illegal or unauthorized purpose.
- J. PAI is prohibited from releasing alcohol and drug abuse patient information protected under 42 U.S.C. § 290dd-2(a) to Plan Sponsor/Administrator.
- K. If the Plan Sponsor/Administrator accesses the Benefit Coordinator features of the PAI website, it will ensure that Protected Health Information is only accessed while the individual whose information is being accessed is present or such individual has otherwise consented to such access.
- L. Plan Sponsor/Administrator will protect and safeguard the integrity, privacy and confidentiality of all Protected Health Information in accordance with all federal and state laws, regulations and guidelines governing and applicable to Protected Health Information. Plan Sponsor/Administrator will only use or further disclose Protected Health Information for the purpose for which PAI disclosed it to the Plan Sponsor/Administrator or as required by law, and will promptly notify PAI of any instance of which the person or organization becomes aware in which the confidentiality of such PHI was breached.
- M. If Plan Sponsor/Administrator requests that PAI disclose Protected Health Information to a third party, Plan Sponsor/Administrator agrees that it will indemnify and hold PAI harmless from any consequences from such disclosure. Plan Sponsor/Administrator will not require PAI to disclose information to any third party until such third party has executed PAI's disclosure agreement.
- 2. Compliance with Standard Transactions. For purposes of this Section 2, any reference to Plan Sponsor/Administrator shall include any group health plan administrated pursuant to this Agreement. If Plan Sponsor/Administrator conducts, in whole or part, Standard Transactions for or on behalf of Plan Sponsor/Administrator's health plan, Plan Sponsor/Administrator will comply, and will require any subcontractor or agent involved with the conduct of such Standard Transactions to comply, with 45 C.F.R. Part 162. All Standard Transactions submitted by the Plan Sponsor/Administrator or its subcontractors must be in a format that is acceptable to PAI.

EXHIBIT D - Administrative Services Only Agreement

Rate Schedule - Disclosure of Charges Billed by PAI

GROUP NAME: Oconee County GROUP # 817 FOR THE PERIOD FROM: 5 /1 /2020 TO: 4 /30/2021 (Rates are based on "Per Employee Per Month" unless otherwise stated.) ADMINISTRATIVE SERVICE FEES: SINGLE FAMILY Medical \$15.72 \$15.72 Dental Delta Dental Billing Fee \$4,30 \$4.30 Vision \$0.00 \$0.00 Short Term Disability (STD)(PAI In-house) \$0.00 \$0.00 **Agent Commission** \$0.00 \$0.00 **HIPAA Privacy Services** \$0.75 \$0.75 **COBRA Services** \$1.35 \$1.35 MyCatalyst & Broker Fee \$1.85 \$1.85 NY-HCRA Services \$0.00 \$0.00 (Monthly NY-HCRA assessment fees will also apply if any subscribers are NY residents) PPO NETWORK ACCESS FEES: Preferred Blue 5% of savings 5% of savings First Health 25% of savings 25% of savings First Health \$5.65 pepm \$5.65 pepm \$0 pepm \$0 pepm \$0 pepm \$0 pepm \$0 pepm \$0 pepm PRE-CERTIFICATION, MEDICAL REVIEW + MANAGED CARE ACCESS FEE Managed Care Services included included Managed Care Services 2 50 2.50 Maternity Care n/a n/a Health Management n/a n/a Complex Care - setup fee per patient n/a n/a Complex Care - ongoing fees per patient n/a n/a 24 hour Nurse Advisor - pepm n/a n/a **Smoking Cessation** n/a n/a Weight Management n/a n/a Quit for Life n/a n/a Cholesterol Management n/a n/a **Back Pain Management** n/a n/a Stress Management n/a n/a Autism Management n/a n/a PRESCRIPTION DRUG PROGRAM Applicable Fee Schedule: PBM: Magellan Rx Per employee per month \$3.00 \$3.00 **ELECTRONIC ELIGIBILITY ELIG Download Vendor:** FLIG Download Vendor: \$0.00 \$0.00 DATA WAREHOUSE FEES: PAI Analytics OTHER CHARGES: Description: Description: \$0.00 \$0.00 STOP LOSS PREMIUMS: (Contract is between Group and Stop Loss Carrier. Not a PAI Contract) Medical Specific per employee per month \$211.90 \$77.43 Medical Specific Marketing Fee - PAI \$4.55 \$12.46 Medical Specific Marketing Fee - Broker \$9.11 \$24.93 Rolling Aggregate (medical) per employee per month \$0.00 \$0.00 Medical Aggregate per employee per month \$3.40 \$3.40 Medical Aggregate Marketing Fee - PAI \$0.20 \$0.20 Medical Aggregate Marketing Fee - Broker \$0.40 \$0.40 OTHER STOP LOSS INFORMATION ** Note: Please refer to your Stop Loss contract for information concerning: Specific Contract Basis Specific Deductible Aggregate Contract Basis Aggregate Attachment Point Maximum Claim Liability Funding Factors Any individuals on whom the Stop Loss carrier placed "lasers" or other limitations. All other stop loss contract terms and conditions, ** Note: Aggregate attachment point will be determined after final enrollment. ** Note: Contract ending check runs may be processed several working days prior to the end of the contract period, to enable proper and timely year-end closeout under Stop Loss requirements SYSTEM GENERATED REPORTS: Standard monthly reports Custom reports (per hour of programming time) ONE-TIME SETUP FEE: Includes the initial production and printing of Plan Document 0 Plan Building and Design (to include loading of benefit maximums if applicable) **PRINTING CHARGES** Employee Booklets: Actual Vendor Cost + 10% Processing Fee Group ID Cards: No charge for initial printing. If ID cards reproduced by PAI: Quote will be provided based on group size to include printing and mailing costs * If plastic cards produced by PBM: Initial and Subsequent Printings = Actual Vendor Cost PPO Directories: Actual Vendor Cost Plus Post Check Printing Charges: \$.16 per check

PAI Initials

Exhibit D, Page 1

Attachment C - Health Plan Ordinance 2020-01

Sponsor/Administrator Initials

EXHIBIT D - Administrative Services Only Agreement Division of Responsibilities

This Exhibit is a Disclosure of (1) All Charges Billed by PAI, and (2) Responsibilities of Parties to this Agreement.

GROUP NAME: (

Oconee County

GROUP #: 817

FOR THE PERIOD FROM:

5 /1 /2020

TO:

4 /30/2021

DIVISION OF RESPONSIBILITIES			
	Plan Sponsor/ Administrator	PAI	
Production of Plan Document Draft		V	
Approval of the Final Plan Design and Plan Document	~		
Final Approval of Plan Document	~		
Cost of Printing Employee Booklets:	~		
Cost of Group I.D. Cards			
a) Initial Plastic ID Cards, new group or bulk reprinting	~	F	
b) Subsequent ID Cards, due to membership enrollment changes		~	
Cost of Printing or Copying PPO Directories (Initial and Subsequent Orders)	~		
Cost of Printing of Membership Applications and Enrollment Forms Standard PAI Forms			
Custom Forms Requested by Plan Sponsor/Administrator	•	~	
Banking:	_		
a) Claims Checking Account Owned and Maintained By			
b) Reconciliation of Claims Checking Account	~		
c) Escheat/Unclaimed Funds compliance and reporting	V		
d) Signature of Claims Checks		~	
e) Cost of Printing Plan Sponsor Claims Check Stock	~		
Plan Sponsor/Administrator Audit Fees, Bank Fees, Attorney + Other Legal Expenses	•		
Fees for Medical Information	~		
Fees for Discounts Obtained and Applied to Non-Network Claims	~		
Reconciliation of PAI's monthly fixed cost invoice to employment records	•		
Preparation and Filing of Form 5500	~		
(PAI will furnish summary information to assist PAI Sponsor/Administrator with Form 5500)			
1099 Forms:			
Preparation, printing, and mailing		~	
Filing of Forms 1099 and other related information returns with governmental authorities		~	
Responsibility for Obtaining Prior Claim Files, Billings and/or Other Required Reports	V	П	
Refunds:			
* If refund due to Plan Sponsor/Administrator is identified by and obtained through a Medical	~		
Provider Audit Firm (MPAF), MPAF's fee is to be paid by the Plan Sponsor/Administrator.			
(MPAF fees range from 10% to 15% of the refund secured for the Plan Sponsor/Administra	itor)		
* If subrogation refund due to the Plan Sponsor/Administrator is obtained through the efforts of the BCBSSC Subrogation Research Department, BCBSSC's 30% fee is to be paid by the Plan Sponsor/Administrator.	•		
* All refunds identified by PAI, will be sought by PAI.		-	
Out of Network Claims Negotiation Fee: 25% of savings to be paid by the Plan Sponsor/Adminis	strato	•	
Spanned Administration of the Control of the Contro	khibit D, Page	e 2	

SELF-FUNDED PLAN DOCUMENT FOR



GROUP MEDICAL PLAN

Effective Date: May 1, 2019

TABLE OF CONTENTS

ABOUT YOUR PLAN	1
PREAUTHORIZATION	4
CLAIMS FILING AND APPEAL PROCEDURES	6
CASE MANAGEMENT	10
MEDICAL SCHEDULE OF BENEFITS	11
PRESCRIPTION DRUG BENEFITS	14
MEDICAL BENEFITS	15
MEDICAL EXCLUSIONS AND LIMITATIONS	20
ELIGIBILITY FOR COVERAGE	25
TERMINATION OF THIS PLAN OF BENEFITS	30
WOMEN'S HEALTH AND CANCER RIGHTS ACT OF 1998	32
FAMILY AND MEDICAL LEAVE ACT ("FMLA")	32
CONSOLIDATED OMNIBUS BUDGET RECONCILIATION ACT OF 1985	33
SUBROGATION / RIGHT OF REIMBURSEMENT	36
WORKERS' COMPENSATION PROVISION	37
COORDINATION OF BENEFITS	38
ERISA RIGHTS	41
DISCLOSURE OF PROTECTED HEALTH INFORMATION TO PLAN SPONSOR	43
GENERAL INFORMATION	46
ADMINISTRATIVE INFORMATION	49
DEFINITIONS	50
INDEX	67

Capitalized terms are defined in the Definitions section of this Plan Document.

ABOUT YOUR PLAN

Because of the dramatic increase in the cost of medical care, group health Plans encourage and reward those covered individuals who are selective in their purchase of medical services.

Please review this booklet, which describes your health Plan. Be a selective medical consumer and assume the major role in keeping the cost of medical services at a minimum.

Your Plan Sponsor has established a comprehensive Group Health Plan ("Plan") for its Employees. In connection with the Plan, your Plan Sponsor has retained the services of *Planned Administrators, Inc.* ("PAI") (a third-party administrator) to process and pay health claims and to provide administrative services in connection with the operation of this Plan of Benefits. PAI has contracted with **BlueCross BlueShield of South Carolina Preferred Blue, First Health and First Health Travel** as the Preferred Provider Organizations ("PPOs").

You will receive maximum Benefits when you use Providers who participate in the PPO Program (the term "PPO Providers" is explained further below) and when you obtain authorization (when required) for services. You will pay more if you do not use PPO Providers or if you do not obtain prior authorization (unless it is an emergency). This information explains how to obtain authorization for services or supplies covered under this Plan.

It is your responsibility to ensure that your Provider is a PPO Provider. You should verify your Provider's status before services are rendered. To verify whether your Provider is a PPO Provider, you may:

- Ask the Provider if they participate in the PPO program referenced above.
- See the appropriate website for Provider information. Link available on www.paisc.com.
- Call PAI.*

* The methods of verifying PPO participation may have timing differences between when a Provider is participating in the PPO or terminating from the PPO. The preferable method of obtaining the most correct information is to ask your Provider.

For South Carolina Employees, the BlueCross BlueShield Preferred Blue Network is the PPO for this Group Health Plan. For Employees living outside of South Carolina, the PPO is First Health. Employees traveling outside of their home networks, will have access to First Health Travel.

<u>PPO Providers</u> include Hospitals, Skilled Nursing Facilities, Home Health Agencies, hospices, doctors and other Providers of medical services and supplies (as listed in the Definitions section) that have a written agreement with the PPO. Under their agreement with the PPO, PPO Providers will:

- File all claims for Benefits or supplies with PAI;
- Ask you to pay only the Deductible, per occurrence Copays and Coinsurance amounts, if any, for Benefits;
- Accept the preferred allowance as payment in full for Covered Expenses;
- Make sure that all necessary approvals are obtained from the Medical Services Department.

1

<u>Non-PPO Providers</u> include Hospitals, Skilled Nursing Facilities, Home Health Agencies, hospices, doctors and other Providers of medical services and supplies that are not under contract with the PPO. Non-PPO Providers can bill you their total charge. They may ask you to pay the total amount of their charges at the time you receive services or supplies, or to file your own claims, and you will need to obtain any necessary approvals for benefits to be paid. In addition to Deductibles and Coinsurance, you are responsible for the difference between the Non-PPO Provider's charge and the Allowed Amount for Covered Expenses.

Although Benefits typically are reduced when you use a Non-PPO Provider, Benefits provided by a Non-PPO Provider will be covered at the PPO Provider level under these circumstances:

- In the event treatment is for an Emergency Medical Condition as defined in this Plan of Benefits and PPO Provider care is not available;
- For Dependents living out of state;
- For treatment by a Specialist when a PPO Provider Specialist is not available;
- For Non-PPO Provider ancillary services rendered in a PPO Provider Hospital, and/or
- The Participant requires a transplant and the transplant is performed at a Centers of Excellence (COE) facility.

Out-of-area Emergency Provision—If a Participant receives care for an Emergency Medical Condition from a Non-Participating Provider, the Plan will pay for Benefits at a PPO Provider level of Benefits if all of these conditions are met:

- You were traveling for reasons other than seeking medical care when the Emergency Medical Condition occurred.
- You were treated for an Accidental injury or new Emergency Medical Condition.

Benefits under this provision are subject to the Deductibles or Copays, Coinsurance and all Plan of Benefits maximums, limits and exclusions.

If you have claims that meet all of these conditions, write or call PAI. PAI will review your claims to determine if additional Benefits can be provided.

Customer Service

PAI is committed to helping you understand your coverage and obtain maximum Benefits on your claims. If you have questions about your coverage, you may call or write PAI at:

Planned Administrators, Inc. Attn: Claims P.O. Box 6927 Columbia, SC 29260 800-768-4375 www.paisc.com

Once a claim has been processed, you will have access to an Explanation of Benefits (EOB) at www.paisc.com or by contacting customer service. An EOB also will be mailed to you. The EOB explains who provided the care, the kind of service or supply received, the amount billed, the Allowed Amount, the Coinsurance rate and the amount paid. It also shows Benefit Year Deductible information and the reasons for denying or reducing a claim.

Time Limits to File a Claim

Claims should be filed within 180 days of the date charges were incurred. Benefits are based on the Plan's provisions at the time the charges were incurred. Claims filed later than that date will be decline unless:

- a. it is not reasonably possible to submit the claim in that time;
- b. the claim is submitted within one year from the incurred date. This one year period will only apply when the person is not legally capable of submitting the claim, and the Plan Administrator has final authority to decide whether there is sufficient cause for a claim to be considered beyond the 180 day filing limit.

Authorized Representatives and Representatives designated under Health Insurance Portability and Accountability Act of 1996 (HIPAA)

Unless expressly permitted by law, you and your Dependent's PHI generally cannot be released to any other person without your or your Dependent's consent. Nevertheless, there are instances when you may want someone to discuss your PHI with PAI or receive an Explanation of Benefits etc. to manage your care. In order to comply with applicable laws and also to comply with your request, you must sign a written authorization form. To obtain a copy of the form, please log in to your Member page at www.paisc.com and click on the Forms tab where you will find the PAI HIPAA Forms option. You can print this form and mail to the PAI address, or you can call 800-768-4375 for a copy of the form.

A Provider may be considered a Participant's authorized representative without a specific designation by the Participant when the claim request is for an Urgent Care Claim. A Provider may be a Participant's authorized representative with regard to non-Urgent Care Claims for Benefits or an appeal of an Adverse Benefit Determination only when the Participant gives the Plan supervisor a specific written designation in a format that is reasonably acceptable to PAI to act as an authorized representative. All information and notifications will continue to be directed to the Participant unless the Participant gives contrary directions.

This Plan Sponsor believes this Plan of Benefits is a "grandfathered health Plan" under the Affordable Care Act ("ACA"). As permitted by ACA, a grandfathered health Plan can preserve certain basic health coverage that already was in effect when that law was enacted. Being a grandfathered health Plan means that this Plan of Benefits may not include certain consumer protections of ACA that apply to other Plans; for example, the requirement for the provision of preventive health services without any cost sharing. Nevertheless, grandfathered health Plans must comply with certain other consumer protections in ACA; for example, the elimination of lifetime limits on Benefits.

Questions regarding which protections apply and which protections do not apply to a grandfathered health Plan and what might cause a Plan to change from grandfathered health Plan status can be directed to the Plan Administrator at the number on your Identification Card. For ERISA Plans, the Participant also may contact the Employee Benefits Security Administration, U.S. Department of Labor, at 866-444-3272 or www.dol.gov/ebsa/healthreform. This website has a table summarizing which protections do and do not apply to grandfathered health Plans.

PREAUTHORIZATION

To receive the maximum Benefits, certain types of services and equipment and all Admissions require Preauthorization in order to be covered under the Plan. Depending on the type of service, either the BlueCross BlueShield of South Carolina Medical Review Department or Companion Benefit Alternatives, Inc. ("CBA") must give advance authorization for the services and equipment that require Preauthorization and for all Admissions.

All Admissions and some Benefits (as indicated herein or on the Schedule of Benefits) require Preauthorization to determine the Medical Necessity of such Admission or Benefit. The Group Health Plan reserves the right to add or remove Benefits that are subject to Preauthorization. Each Participant is responsible for obtaining Preauthorization and the appropriate review. If Preauthorization is not obtained for an Admission or outpatient services and the Participant is still admitted, Benefits may be reduced (up to and including denial of all or a portion of the room and board charges associated with the Admission) as listed on the Schedule of Benefits. If a PPO fails to obtain Preauthorization, they are required to write off this reduced amount and cannot bill the Participant for this amount. The Participant is responsible for obtaining Preauthorization for Admission to a Non-PPO Provider facility, and the Participant will be responsible for any penalty or reduction in payable charges as stated in the Schedule of Benefits if approval is not obtained. Preauthorization is obtained through these procedures:

- 1. For all Admissions that are not the result of an Emergency Medical Condition, Preauthorization is granted or denied in the course of the Preadmission Review.
- 2. For all Admissions that result from an Emergency Medical Condition, Preauthorization is granted or denied in the course of the Emergency Admission Review.
- 3. For Admissions that are anticipated to require more days than approved through the initial review process, Preauthorization is granted or denied for additional days in the course of the Continued Stay Review.
- 4. For specific Benefits that require Preauthorization, Preauthorization is granted or denied in the course of the Preauthorization process.
- 5. For items requiring Preauthorization, the Medical Review Department or CBA must be called at the numbers listed below or on the Identification Card.

Items requiring Preauthorization are listed on the Schedule of Benefits.

Who to Call for Preauthorization

For Preauthorization for medical care, call the BlueCross BlueShield of South Carolina Medical Review Department at 800-652-3076.

For Preauthorization for Inpatient Mental Health Services, Mental Health Conditions or Substance Abuse Services, call CBA at 800-868-1032. CBA is a Mental Health and Substance Abuse subsidiary of BlueCross BlueShield of South Carolina.

If you are unsure if Preauthorization is required, call PAI customer service. Nevertheless, customer service representatives cannot give approval for services.

These numbers also are on the back of your Identification Card. Be sure to keep your Identification Card with you at all times, since you never know when you may need to reach us.

When you call for Preauthorization, you will be asked for this information:

- Your name and ID number
- Participant's Employer
- The patient's name and relationship to you
- The Provider's name, address and phone number
- If applicable, the Hospital or Skilled Nursing Facility's name, address and phone number
- The reason the requested service, supply or Admission is necessary

After careful review, your Physician and Hospital will be notified whether the service, supply or Admission is approved as Medically Necessary and how long the approval is valid.

If you are or a Dependent is undergoing a human organ and/or tissue Transplant, written approval must be obtained in advance [and the procedure must be done at a facility that PAI designates]. **If PAI does not pre-approve these services in writing** [or they are not done by a Provider PAI designates], then this Plan will not pay any Benefits.

If your Physician recommends services and supplies for you or your Dependent for any reason, make sure you tell your Physician that your health insurance Plan requires Preauthorization. Participating Providers will be familiar with this requirement and will get the necessary approvals.

Please note that if your claim for services or Benefits is denied, you may request further review under the guidelines set out in the Claims Filing and Appeal Procedures section of this booklet. Remember that a denial of a Preauthorization is a denied claim for purposes of an appeal.

CLAIMS FILING AND APPEAL PROCEDURES

A. CLAIMS FILING PROCEDURES

- 1. Where a Participating Provider renders services, generally the Participating Provider should either file the claim on a Participant's behalf or provide an electronic means for the Participant to file a claim while the Participant is in the Participating Provider's office. Nevertheless, the Participant is responsible for ensuring that the claim is filed.
- 2. Written notice of receipt of services on which a claim is based must be furnished to PAI, at its address listed in this booklet, within twenty (20) days of the beginning of services, or as soon thereafter as is reasonably possible. Failure to give notice within the time does not invalidate nor reduce any claim if the Participant can show that it was not reasonably possible to give the notice within the required time frame and if notice was given as soon as reasonably possible. Upon receipt of the notice, PAI will furnish or cause a claim form to be furnished to the Participant. If the claim form is not furnished within fifteen (15) days after PAI receives the notice, the Participant will be deemed to have complied with the requirements of this Plan of Benefits as to proof of loss. The Participant must submit written proof covering the character and extent of the services within this Plan of Benefits' time fixed for filing proof of loss.
- 3. For Benefits not provided by a Participating Provider, the Participant is responsible for filing claims with PAI. When filing the claims, the Participant will need:
 - a. A claim form for each Participant. Participants can get claim forms from PAI at the telephone number indicated on the Identification Card or via the website, www.paisc.com.
 - b. Itemized bills from the Provider(s). These bills should contain the:
 - i. Provider's name and address;
 - ii. Participant's name and date of birth;
 - iii. Participant's Identification Card number;
 - iv. Description and cost of each service;
 - v. Date that each service took place;
 - vi. Description of the illness or injury and diagnosis.
 - c. Participants must complete each claim form and attach the itemized bill(s) to it. If a Participant has other insurance that already paid on the claim(s), the Participant also should attach a copy of the other Plan's Explanation of Benefits notice.
 - d. Participants should make copies of all claim forms and itemized bills for the Participant's records, since they will not be returned. Claims should be mailed to PAI's address listed on the claim form.
- 4. PAI must receive the claim within ninety (90) days after the beginning of services. Failure to file the claim within the ninety (90) day period, however, will not prevent payment of Covered Expenses if the Participant shows it was not reasonably possible to file the claim timely, provided the claim is filed as soon as is reasonably possible. Except in the absence of legal capacity, claims must be filed no later than twelve (12) months following the date services were received.
- 5. Receipt of a claim by PAI will be deemed written proof of loss and will serve as written authorization from the Participant to PAI to obtain any medical or financial records and documents useful to the Plan of Benefits. The Plan of Benefits, however, is not required to obtain any additional records or documents to support payment of a claim and is responsible to pay claims only on the basis of the information supplied at the time the claim was processed. Any party who submits medical or financial reports and documents to PAI in support of a Participant's claim will be deemed to be acting as the agent of the Participant. If the Participant desires to appoint an Authorized Representative in connection with such Participant's claims, the Participant should contact PAI for an Authorized Representative form.

6. There are four (4) types of claims: Pre-Service Claims, Urgent Care Claims, Post-Service Claims, and Concurrent Care Claims. The Group Health Plan will make a determination for each type of claim within these time periods:

a. Pre-Service Claim

- i. A determination will be provided in writing or in electronic form within a reasonable period of time, appropriate to the medical circumstances, but no later than fifteen (15) days from receipt of the claim.
- ii. If a Pre-Service Claim is improperly filed, or otherwise does not follow applicable procedures, the Participant will be sent notification within five (5) days of receipt of the claim.
- iii. An extension of fifteen (15) days is permitted if PAI (on behalf of the Group Health Plan) determines, for reasons beyond the control of PAI, an extension is necessary. If an extension is necessary, PAI will notify the Participant within the initial fifteen (15) day time period that an extension is necessary, the circumstances requiring the extension, and the date PAI expects to render a determination. If the extension is necessary to request additional information, the extension notice will describe the required information. The Participant will have at least forty-five (45) days to provide the required information. If PAI does not receive the required information within the forty-five (45) day time period, the claim will be denied. PAI will make its determination within fifteen (15) days of receipt of the requested information, or, if earlier, the deadline to submit the information. If PAI receives the requested information after the forty-five (45) days, but within two hundred twenty-five (225) days, the claim will be reviewed as a first-level appeal. Reference the Claims Filing and Appeal Procedures section, B. Appeal Procedures for an Adverse Benefit Determination, for details regarding the appeals process.

b. Urgent Care Claim

- i. A determination will be sent to the Participant in writing or in electronic form as soon as possible, taking into account the medical exigencies, but no later than seventy-two (72) hours from receipt of the claim.
- ii. If the Participant's Urgent Care Claim is determined to be incomplete, the Participant will be sent a notice to this effect within twenty-four (24) hours of receipt of the claim. The Participant then will have forty-eight (48) hours to provide the additional information. Failure to provide the additional information within forty-eight (48) hours may result in the denial of the claim.
- iii. If the Participant requests an extension of Urgent Care Benefits beyond an initially determined period and makes the request at least twenty-four (24) hours prior to the expiration of the original determination period, the Participant will be notified within twenty-four (24) hours of receipt of the request for an extension.

c. Post-Service Claim

- i. A determination will be sent within a reasonable time period, but no later than thirty (30) days from receipt of the claim.
- ii. An extension of fifteen (15) days may be necessary if PAI (on behalf of the Group Health Plan) determines, for reasons beyond the control of PAI, an extension is necessary. If an extension is necessary, PAI will notify the Participant within the initial thirty (30) day time period that an extension is necessary, the circumstances requiring the extension, and the date PAI expects to render a determination. If the extension is necessary to request additional information, the extension notice will describe the required information. The Participant will have at least forty-five (45) days to provide the required information. If PAI does not receive the required information within the forty-five (45) day time period, the claim will be denied. PAI will make its determination within fifteen (15) days of receipt of the requested information, or, if earlier, the deadline to submit the information. If PAI receives the requested information after the forty-five (45) days, but within two hundred twenty-five (225) days, the claim will be reviewed as a first-level appeal. Reference the Claims Filing and Appeal Procedures section, B. Appeal Procedures for an Adverse Benefit Determination, for details regarding the appeals process.

d. Concurrent Care Claim

The Participant will be notified if there is to be any reduction or termination in coverage for ongoing care sufficiently in advance of such reduction or termination to allow the Participant time to appeal the decision before the Benefits are reduced or terminated.

7. Notice of Determination

- a. If the Participant's claim is filed properly, and the claim is in part or wholly denied, the Participant will receive notice of an Adverse Benefit Determination. This notice will:
 - i. State the specific reason(s) for the Adverse Benefit Determination;
 - ii. Reference the specific Plan of Benefits provisions on which the determination is based;
 - iii. Describe additional material or information, if any, needed to complete the claim and the reasons such material or information is necessary;
 - iv. Describe the claims review procedures and the Plan of Benefits and the time limits applicable to such procedures, including a statement of the Participant's right to bring a civil action under section 502(a) of ERISA following an Adverse Benefit Determination on review;
 - v. Disclose any internal rule, guideline, or protocol relied on in making the Adverse Benefit Determination (or state that such information is available free of charge upon request);
 - vi. If the reason for denial is based on a lack of Medical Necessity, or Experimental or Investigational services exclusion or similar limitation, explain the scientific or clinical judgment for the determination (or state that such information will be provided free of charge upon request).
- b. The Participant will also receive a notice if the claim is approved.

B. APPEAL PROCEDURES FOR AN ADVERSE BENEFIT DETERMINATION

- 1. The Participant has one hundred eighty (180) days from receipt of an Adverse Benefit Determination to file an appeal. An appeal must meet these requirements:
 - a. An appeal must be in writing;
 - b. An appeal must be sent (via U.S. mail or FAX) at the address or FAX number below:

Planned Administrators, Inc.

Attention: Appeals

P.O. Box 6927

Columbia, SC 29260

FAX 803-870-8012

- c. The appeal request must state that a formal appeal is being requested and include all pertinent information regarding the claim in question;
- d. An appeal must include the Participant's name, address, identification number and any other information, documentation or materials that support the Participant's appeal.
- 2. The Participant may submit written comments, documents, or other information in support of the appeal, and will (upon request) have access to all documents relevant to the claim. A person other than the person who made the initial decision will conduct the appeal. No deference will be afforded to the initial determination.
- 3. If the appealed claim involves an exercise of medical judgment, the Plan Sponsor will consult with an appropriately qualified health care practitioner with training and experience in the relevant field of medicine. If a health care professional was consulted for the initial determination, a different health care professional will be consulted on the appeal.

4. The final decision on the appeal will be made within the time periods specified below:

a. Pre-Service Claim

PAI (on behalf of the Group Health Plan) will decide the appeal within a reasonable period of time, taking into account the medical circumstances, but no later than thirty (30) days after receipt of the appeal.

b. Urgent Care Claim

The Participant may request an expedited appeal of an Urgent Care Claim. This expedited appeal request may be made orally, and the Plan Sponsor will communicate with the Participant by telephone or facsimile. The Plan Sponsor will decide the appeal within a reasonable period of time, taking into account the medical circumstances, but no later than seventy-two (72) hours after receipt of the request for an expedited appeal.

c. Post-Service Claim

PAI (on behalf of the Group Health Plan) will decide the appeal within a reasonable period of time, but no later than sixty (60) days after receipt of the appeal.

d. Concurrent Care Claim

The Plan Sponsor will decide the appeal of Concurrent Care Claims within the time frames set forth in the Claims Filing and Appeal Procedures section, B. Appeal Procedures for an Adverse Benefit Determination, item 4 a.-c., depending on whether such claim also is a Pre-Service Claim, an Urgent Care Claim or a Post-Service Claim.

5. Notice of Final Internal Appeals Determination

- a. If a Participant's appeal is denied in whole or in part, the Participant will receive notice of an Adverse Benefit Determination.
 - i. State specific reason(s) for the Adverse Benefit Determination;
 - ii. Reference specific provision(s) of the Plan of Benefits on which the Benefit determination is based;
 - iii. State that the Participant is entitled to receive, upon request and free of charge, reasonable access to and copies of all documents, records, and other information relevant to the claim for Benefits;
 - iv. Disclose and provide any internal rule, guideline, or protocol relied on in making the Adverse Benefit Determination
 - v. If the reason for an Adverse Benefit Determination on appeal is based on a lack of Medical Necessity, or Experimental or Investigational services or other limitation or exclusion, explain the scientific or clinical judgment for the determination (or state that such information will be provided free of charge upon request);
 - vi. Include a statement regarding the Participant's right to bring an action under section 502(a) of ERISA.
- b. The Participant will also receive a notice if the claim on appeal is approved.
- 6. The Plan Sponsor may retain PAI to assist the Plan Sponsor in making the determination on appeal. Regardless of its assistance, PAI is acting only in an advisory capacity and is not acting in a fiduciary capacity. The Plan Sponsor at all times retains the right to make the final determination.

CASE MANAGEMENT

Case management is provided through a contract between PAI and BlueCross BlueShield of South Carolina.

COMPREHENSIVE CASE MANAGEMENT

In the event of a serious or catastrophic illness or injury, this Plan of Benefits provides for a comprehensive case management program. The comprehensive case management program is a patient-centered approach to developing a comprehensive plan of cost-effective health care. The services provided under the case management program include:

- A. Evaluation and assistance for the Participant to help develop a plan of services to meet specific needs;
- B. Assistance with obtaining unusual equipment or supply needs;
- C. Assistance in home care planning and implementation;
- D. Arrangements for needed nursing/caregiver services;
- E. Providing help with assessment of rehabilitation needs and Provider arrangements;
- F. Offering appropriate and effective alternative care/therapy suggestions for Mental Health Services and/or Substance Abuse Services as determined by medical care review;
- G. Monitoring and assuring treatment programs and interventions for Mental Health Services and/or Substance Abuse Services;
- H. Functioning as an effective resource for information on treatment facilities and available care for Mental Health Services and/or Substance Abuse Services.

The case management program is voluntary and will not provide Benefits in excess of those ordinarily available under the Plan.

ALTERNATIVE TREATMENT PLAN UNDER CASE MANAGEMENT

In the course of the case management program, the Plan Administrator shall have the right to alter or waive the normal provisions of this Plan of Benefits when it is reasonable to expect a cost-effective result without a sacrifice to the quality of patient care.

Benefits provided under this section are subject to all other Plan of Benefits provisions. Alternative care will be determined on the merits of each individual case, and any care or treatment provided will not be considered as setting any precedent or creating any future liability with respect to that Participant or any other Participant. Nothing contained in this Plan of Benefits shall obligate the Plan Administrator to approve an alternative treatment plan.

MEDICAL SCHEDULE OF BENEFITS

This Schedule of Benefits and the Benefits described herein are subject to all terms and conditions of the Plan of Benefits. In the event of a conflict between the Plan of Benefits and this Schedule of Benefits, the Schedule of Benefits shall control. Capitalized terms used in this Schedule of Benefits have the meaning given to such terms in the Plan of Benefits. Percentages stated are those paid by the Group Health Plan. Covered Expenses will be paid only for Benefits that are Medically Necessary.

Benefit Year is from January 1st – December 31st.

Deductibles:	
Benefit Year Deductible: Benefits with an "*" indicate that the Benefit Year Deductible is waived.	\$300 per Participant per Benefit Year at a Participating Provider, limited to \$900 per family \$550 per Participant per Benefit Year at a Non-Participating Provider, limited to \$1,650 per family

Benefit Year Deductible and any Copays must be met before any Covered Expenses are paid. The Copay for each Hospital Admission is \$250 at a Participating Provider and \$500 at a Non-Participating Provider.

Maximums:	
Annual Out-of-Pocket Maximum:	\$3,000 per Participant and \$6,000 per family at a Participating Provider
	\$6,500 per Participant and \$13,000 per family at a Non-Participating Provider
	Allowed Amounts are paid at 100% after the Out-of-Pocket Maximum is met.
	Covered Expenses that are applied to the Out-of-Pocket Maximum shall contribute to both the Participating and Non-Participating Provider Out-of-Pocket Maximums.
	Benefit Year Deductibles, Penalties and Copays do not contribute to the Out-of-Pocket Maximum determination, nor does the percentage of reimbursement change from the amount indicated on the Schedule of Benefits.

Preauthorization Requirements:

♦ All Admissions require Preauthorization—If Preauthorization is not obtained for services at a Participating Provider, room and board charges will be denied. Preauthorization for services at a Non-Participating Provider is your responsibility, and you will be responsible for the first \$1,000 if it is not obtained.

INPATIENT HOSPITAL SERVICES:	PPO:	Non-PPO:
Preauthorization required		
Room and Board:		60%
Semi-private room rate:	80%	
Private room rate:	90%	
Skilled Nursing Facility:	80%	60%
Limited to 100 days per Benefit Year—Per Admission Copay		
does not apply		
Residential Treatment Facility:	80%	60%
Physical Rehabilitation Facility:	80%	60%
Intensive Care Unit, Cardiac Care Unit, Burn Unit:	80%	60%
Newborn Nursery:	80%	60%
Physician Expenses:	80%	60%
Radiology/Pathology Charges:	80%	60%
Mental Health or Substance Abuse:	80%	60%
Anesthesia:	80%	60%
Inpatient Prescription Drugs Only:	80%	60%

OUTPATIENT SERVICES:	PPO:	Non-PPO:
Hospital Surgical Services:	80%	60%
Hospital and Physician Charges:	80%	60%
Emergency Room Charges:	\$100 Copay per visit,	\$100 Copay per visit,
Copay waived if admitted	then 80%	then 60%
Preadmission Testing:	80%	60%
Anesthesia:	80%	60%
Cardiac Rehabilitation:	80%	60%
Mental Health or Substance Abuse:	80%	60%
Diagnostic X-ray, Laboratory, Pathology, and Radiology:	80%	60%

PHYSICIAN OFFICE SERVICES:	PPO:	Non-PPO:
Surgery:	\$25 Copay, then *100%	60%
Physician Office Visit:	\$25 Copay, then *100%	60%
Including Lab, X-ray, Pathology, Radiology, Supplies, Mental		
Health, Substance Abuse, Injections, MRI, CT Scans or Allergy		
Services		
Allergy Injections:	\$25 Copay, then *100%	60%
Copay applies with or without Office Visit		
Birth Control Device Surgery:	\$25 Copay, then *100%	60%
Includes Implanon, IUD and Norplant		
Radiology, Pathology, X-ray, Labs, Supplies, MRI, CT	80%	60%
Scans and Injections (other than Allergy Injections) billed		
separate from Office Visit:		
Note: Office Visit Copay applies to all services rendered in a		
physician's office and billed by the physician. Lab, X-ray or		
other services billed by another entity will be subject to		
applicable deductible and coinsurance provisions.		
Diagnostic Hearing Exam:	\$25 Copay, then *100%	60%

OTHER SERVICES:	PPO:	Non-PPO:
Chiropractic Care:	80%	60%
Limited to 24 visits per Benefit Year		
Hospice Care:	80%	60%
Bereavement Counseling:	*80%	80%
Limited to 3 visits within 12 months of death		
Home Health Care:	80%	60%
Durable Medical Equipment (DME):	80%	60%
Prosthetics:	80%	60%
Second Surgical Opinion (not mandatory):	*100%	*100%
Human Organ/Tissue Transplants:	80%	60%
Preauthorization required		
Ambulance:	*80%	*80%
Physical /Occupational/Speech Therapy:	80%	60%
Radiation Therapy and Chemotherapy:	80%	60%
Diagnostic Colonoscopies:	80%	60%
Orthotics:	80%	60%
Limited to initial appliance only		
Maternity Care:	80%	60%
Private Duty Nursing:	80%	60%
Refractive Eye Surgery:	50%	50%
Includes Lasik, PRK, Radial Keratotomy and any similar		
procedures Limited to lifetime maximum of \$1,000 per eye		
Wig after Chemotherapy:	*80%	*80%
All Other Benefits:	80%	60%

WELLNESS SERVICES:	PPO:	Non-PPO:
Copay only applies if office visit is billed		
Annual Physical Exam:	\$25 Copay, then *100%	*60%
Annual Gynecological Exam or Prostate Exam:	\$25 Copay, then *100%	*60%
Well-Child Care:	\$25 Copay, then *100%	*60%
Immunizations are covered at 100%, not subject to Benefit		
Year deductible or Copay		
Routine Mammograms:	*100%	*60%
Limited to one every 2 years for women age 40-50; one per		
year for women over age 50; and one per year upon Physician's		
orders for women at risk.		
Adult and Child Immunizations:	*100%	*60%
Based on CDC guidelines including administration fees (except		
those required for travel)		
Routine Colonoscopies:	\$25 Copay, then *100%	*60%
Limited to one every 10 years for Participants age 50 or over		
Routine Hearing Exams:	\$25 Copay, then *100%	*60%
BlueCross BlueShield of South Carolina Mammography		
Network Provider:		
Routine Mammogram:		
Limited to one every 2 years for women age 40-50; one per	*100%	
year for women over age 50; and one per year upon Physician's		
orders for women at risk.		

PRESCRIPTION DRUG BENEFITS

Prescription Drug Benefits are subject to all of the Prescription Drug Exclusions listed in this document.

Prescription Drugs are provided through the Magellan R_x Prescription Drug Program. Magellan R_x uses the Medispan defined drug/therapeutic classification for product coverage and exclusion. Prescription Drugs will be covered in this manner:

Participating Pharmacies:

Copay per prescription (30-day supply maximum per prescription):

Brand Name Drug 30% up to a maximum of \$250 per prescription

Generic Drug \$3 Copay, then 100%

Participating Pharmacies:

Copay per prescription (90-day supply maximum available for **Maintenance Drugs** at **all retail locations**):

Brand Name Drug 20% up to a maximum of \$250 per prescription

Generic Drug \$6 Copay, then 100%

Mail Service Pharmacy:

Copay per prescription (90-day supply maximum per prescription):

Brand Name Drug 20% up to a maximum of \$250 per prescription

Generic Drug \$6 Copay, then 100%

<u>All Specialty Drugs require Preauthorization.</u> (limited to 30-day supply at retail and mail order locations)

A Participant will pay the difference in price between the Brand Name Drug and its generic equivalent when a brand name drug is dispensed (up to a maximum of \$225). This differential is in addition to the Brand Name Copayment. However, if there is no Generic bioequivalent available, there will be no additional cost of the Participant (other than the Brand Name Copay).

MEDICARE PART D NOTICE

The prescription benefits offered by this Benefit Plan are considered "Creditable" for purposes of the CMS/Medicare Part D drug benefit option. This means that the Benefits offered by this Plan are generally the same as, or better than, what would be available under an approved Part D drug option plan. The determination that this Plan's drugs coverage is "Creditable" is important. As such, if you participate in this Plan's prescription drug Benefit program, and are also eligible for CMS/Medicare coverage but do not elect a CMS/Medicare Part D option, CMS/Medicare will not penalize you with higher premiums should you elect to participate in such a program in the future.

It is important to note that the "Creditable" coverage provided by this Plan could be forfeited in the event there is a break in coverage of 63 days or more before enrolling in an approved Part D plan.

^{*}Over the counter Smoking deterrents are covered at the Generic Copay.

^{*}Anti-Obesity prescription drugs are covered.

^{*}Contraceptives are covered to include injectables, orals, patches and IUDs.

MEDICAL BENEFITS

A. Payment

The payment of Covered Expenses for Benefits is subject to all terms and conditions of the Plan of Benefits and the Schedule of Benefits. In the event of a conflict between the Plan of Benefits and the Schedule of Benefits, the Schedule of Benefits controls. Covered Expenses will be paid only for Benefits:

- 1. Performed or provided on or after the Participant Effective Date;
- 2. Performed or provided prior to termination of coverage;
- 3. Provided by a Provider, within the scope of his or her license;
- 4. For which the required Preadmission Review, Emergency Admission Review, Preauthorization and/or Continued Stay Review has been requested and Preauthorization was received from PAI (the Participant should refer to the Schedule of Benefits for services that require Preauthorization);
- 5. That are Medically Necessary;
- 6. That are not subject to an exclusion of this Plan of Benefits;
- 7. After the payment of all required Benefit Year Deductibles, Coinsurance and Copays.

B. Specific Covered Benefits

If all of these requirements are met, the Group Health Plan will provide the Benefits described in this section:

- 1. All of the requirements of this Benefits Section must be met;
- 2. The Benefit must be listed in this section;
- 3. The Benefit (separately or collectively) must not exceed the dollar amount or other limitations contained on the Schedule of Benefits;
- 4. The Benefit must not be subject to one or more of the exclusions set forth in the Exclusions and Limitations Section.

The Group Health Plan will provide these Benefits:

- 1. Covered Expenses for **ambulance transportation** (including air ambulance when necessary) when used:
 - A. Locally to or from a Hospital providing Medically Necessary services in connection with an accidental injury or that is the result of an Emergency Medical Condition;
 - B. To or from a Hospital in connection with an Admission.

In some cases, emergency transportation by an air ambulance may qualify as ambulance service. Air ambulance service must be Medically Necessary. Medical Necessity is established when the patient's condition is such that the use of any other method of transportation is contraindicated. All air ambulance services will be individually considered for Medical Necessity, and prior authorization should be obtained if possible.

- 2. Covered Expenses made by an Ambulatory Surgical Center or minor emergency medical clinic.
- 3. Covered Expenses for the cost and administration of an **anesthetic**; however, anesthesia rendered by the attending surgeon or his/her assistant is excluded.
- 4. Covered Expenses for **artificial limbs or breast prosthesis**, to replace body parts when the replacement is necessary because of physiological changes.
- 5. When an **assistant surgeon** is required to render technical assistance at an operation, the eligible expense for such services shall be limited to 20% of the Allowed Amount of the surgical procedure.
- 6. Covered Expenses incurred for the treatment of autism.

- 7. **Blood transfusions**, including cost of blood, blood plasma, blood plasma expanders and other blood products not donated or replaced by a blood bank.
- 8. Phase II **cardiac rehabilitation** (to improve a patient's tolerance for physical activity or exercise) will be covered under a medically supervised and controlled reconditioning program.
- 9. Covered Expenses for **chiropractic care**.
- 10. Initial **contact lenses or** one pair of **eyeglasses** required following cataract surgery;
- 11. Covered Expenses for **cosmetic surgery**, only for these situations:
 - A. When the malappearance or deformity is due to a congenital anomaly;
 - B. When due solely to surgical removal of all or part of the breast tissue because of an injury or illness to the breast;
 - C. When required for the medical care and treatment of a cleft lip and palate.

Coverage for the proposed cosmetic surgery or treatment must be Preauthorized by the Medical Review Department prior to the date of that surgery or treatment.

- 12. Charges for **CRNAs and Supervising Medical Doctors** will be a Covered Charge subject to these provisions:
 - A. The Allowed Amount for a CRNA will be 50% of the PPO re-priced amount for the MD Anesthesiologist, subject to all other Plan and modifier limitations.
 - B. If the MD Anesthesiologist is not a PPO, then the CRNA Allowed Amount will be equal to 50% of the UCR for the MD Anesthesiologist, subject to all other Plan and modifier limitations.
 - C. Charges for the Supervising MD will be limited to 50% of the PPO re-priced amount for the MD Anesthesiologist working independently.
- 13. Covered Expenses for Prescription **Drugs** requiring a written prescription of a licensed Physician; such drugs must be necessary for the treatment of an illness or injury.
- 14. Covered Expenses for **Durable Medical Equipment** (such as renal dialysis machines, resuscitators or Hospital-type beds), required for temporary therapeutic use in the Participant's home by an individual patient for a specific condition when such equipment ordinarily is not used without the direction of a Physician. If such equipment is not available for rent, the monthly payments toward the purchase of the equipment may be approved by the Plan supervisor. Benefits will be reduced to standard equipment allowances when deluxe equipment is used. The rental or purchase Benefits cannot exceed the purchase price of the equipment.
- 15. Covered Expenses for **electrocardiograms**, electroencephalograms, pneumoencephalograms, basal metabolism tests or similar well-established diagnostic tests generally approved by Physicians throughout the United States.
- 16. Covered Expenses for Preauthorized **Home Health Care** when rendered to a homebound Participant in the Participant's current place of residence.
- 17. Covered Expenses for Preauthorized **Hospice Care** provided in an inpatient or outpatient setting. Bereavement counseling covered for up to three visits for any combination of family members within 12 months of death.

18. **Hospital Covered Expenses** for:

- A. Daily room and board charges in a Hospital, not to exceed the daily semiprivate room rate (charges when a Hospital private room has been used will be reimbursed at the average semiprivate room rate in the facility). Hospitals with all private rooms will be allowed at 100% of the prevailing private room rate;
- B. The day on which a Participant leaves a Hospital or Skilled Nursing Facility, with or without permission, is treated as the discharge day and will not be counted as an inpatient care day, unless he returns to the Hospital by midnight of the same day. The day the Participant returns to the Hospital or Skilled Nursing Facility is treated as the Admission day and is counted as an inpatient care day. The days during which the Participant is not physically present for inpatient care are not counted as inpatient days;
- C. Confinement in an intensive care unit, cardiac care unit or burn unit;
- D. Miscellaneous Hospital services and supplies during Hospital confinement if such charges should not have been included in the underlying Hospital charge (as determined by the Plan);

- E. Inpatient charges for well newborn care for nursery room and board and for professional service. Eligible expenses will be subject to the fee schedule rates for pediatric services and circumcision;
- F. Outpatient Hospital services and supplies and emergency room treatment.
- 19. Charges for **Human Organ or Tissue Transplants** subject to these limits:
 - A. The transplant must be performed to replace an organ or tissue of the participant.
 - B. If the organ or tissue donor is a participant and the recipient is not, then the Plan will cover donor organ or tissue charges for:
 - i. Evaluating the organ or tissue;
 - ii. Removing the organ or tissue from the donor.

The Plan will always pay secondary to any other coverage for the organ or tissue donor, however, if no coverage is available for the donor then benefits will be considered under the recipient's coverage and subject to the recipient's deductible and coinsurance. If the donor and recipient are both covered under this Plan the donor's charge will be considered as incurred by the recipient.

This Plan will **not** pay benefits for Travel or Lodging expenses.

Transplant arrangements are often assisted by Utilization Review, and at times Transplant facilities may or may not participate in one of the approved Preferred Provider Organizations (PPO). If the Utilization Review Coordinator assists in arranging services with an out-of-network facility (and usually is able to negotiate a discount in the process) then network benefit levels will be utilized when benefit payments are issued. If, however, Utilization review approves the Transplant procedure, but the patient chooses to have the service rendered in a non-network facility that is other than that recommended by Utilization review, then the benefits will be paid at the out-of-network benefit level.

Preauthorization by Cost Management/Utilization Review is <u>mandatory</u> for Transplant Coverage to be in effect (except for Cornea transplants).

- 20. Routine mammograms. Non-routine mammograms are covered when Medically Necessary.
- 21. Expenses for **maternity care** for Employee and covered Dependents.
- 22. Any expenses incurred in obtaining **medical records** in order to substantiate Medical Necessity.
- 23. Covered Expenses for dressings, sutures, casts, splints, trusses, crutches, pacemakers, braces (not dental braces) or other **Medical Supplies** determined by the Plan to be appropriate for treatment of an illness or injury.
- 24. Covered Expenses for **Mental Health Services** if rendered by a licensed medical Physician (M.D.), licensed psychologist (Ph.D.), clinical psychologist, licensed masters social worker or licensed professional counselor. Expenses for psychological testing are also covered.
- 25. Covered Expenses for **newborn care**. The Plan of Benefits will comply with the terms of the Newborns' and Mothers' Health Protection Act of 1996. The Plan of Benefits will not restrict Benefits for any length of Hospital stay in connection with childbirth for the mother or newborn child to less than forty-eight (48) hours following a vaginal delivery (not including the day of delivery), or less than ninety-six (96) hours following a cesarean section (not including the day of surgery). Nothing in this paragraph prohibits the mother's or newborn's attending Provider, after consulting with the mother, from discharging the mother or her newborn earlier than the specified time frames or from requesting additional time for hospitalization. In any case, PAI may not require that a Provider obtain authorization from PAI for prescribing a length of stay not in excess of forty-eight (48) or ninety-six (96) hours as applicable. Nevertheless, Preauthorization is required to use certain Providers or facilities, or to reduce out-of-pocket costs.
- 26. Covered Expenses for the treatment and services rendered by an **occupational therapist** in a home setting, at a facility or institution whose primary purpose is to provide medical care for an illness or injury, or at a free-standing outpatient facility.
- 27. Charges for Injury to or care of the mouth, teeth, gums and alveolar processes will be Covered Expenses only if that care is for these **oral surgical procedures**:
 - A. Emergency repair due to Injury to sound natural teeth;
 - B. Surgery needed to correct accidental injuries to the jaws, cheeks, lips, tongue, floor and roof of the mouth;

- C. Excision of tumors and cysts of the jaws, cheeks, lips, tongue, roof and floor of the mouth when a lab exam is required; excision of benign bony growths of the jaw and hard palate; external incision and drainage of cellulitis and incision of sensory sinuses, salivary glands or ducts.
- 28. The initial purchase and fitting of **orthotic appliances** such as braces, splints or other appliances which are required for support for an injured or deformed part of the body as a result of a disabling congenital condition or an Injury or Sickness that occurred while covered under the plan. Replacement or repair will be covered only if it is necessary due to a change in the person's physical condition or it is less costly to buy a replacement rather than repair the existing equipment or rent like equipment.
- 29. Covered Expenses for **oxygen** and other gases and their administration.
- 30. Covered Expenses incurred for Admission in a **physical rehabilitation facility or Skilled Nursing Facility**, for participation in a multidisciplinary team-structured rehabilitation program following severe neurologic or physical impairment. The Participant must be under the continuous care of a Physician, and the attending Physician must certify that the individual requires nursing care 24 hours a day. Nursing care must be rendered by a registered nurse or a licensed vocational or practical nurse. The confinement cannot be primarily for domiciliary, custodial, personal-type care, care due to senility, alcoholism, drug abuse, blindness, deafness, mental deficiency, tuberculosis or mental disorders.
- 31. Covered Expenses for the treatment or services rendered by a **physical therapist** in a home setting, a facility or institution whose primary purpose is to provide medical care for an illness or injury, or at a free-standing duly licensed outpatient therapy facility.
- 32. Covered Expenses for the services of a **Physician** for medical care and/or surgical treatments including office, home visits, Hospital inpatient care, Hospital outpatient visits/exams, clinic care, and surgical opinion consultations, subject to:

In-Hospital medical service consists of a Physician's visit or visits to a Participant who is a registered bedpatient in a Hospital or Skilled Nursing Facility for treatment of a condition other than that for which surgical service or obstetrical service is required, as follows:

- A. In-Hospital medical Benefits will be provided, limited to one visit per specialty per day;
- B. In-Hospital medical Benefits in a Skilled Nursing Facility;
- C. When two or more Physicians, within the same study, render in-Hospital medical services at the same time, payment for such service will be made only to one Physician;
- D. Concurrent medical/surgical care Benefits for in-Hospital medical service in addition to Benefits for surgical service will be provided only:
 - i When the condition for which in-Hospital medical service requires medical care not related to Surgical or obstetrical service and does not constitute a part of the usual, necessary and related pre-operative and postoperative care but requires supplemental skills not possessed by the attending surgeon or his assistant;
 - When a Physician other than a surgeon admits a Participant to the Hospital for medical treatment and it later develops that surgery becomes necessary, such Benefits cease on the date of surgery for the admitting Physician and become payable under the surgeon only;
 - iii When the surgical procedure performed is designated by the Plan supervisor as a "warranted diagnostic procedure" or as a "minor surgical procedure."
- 33. **Preadmission testing** for a scheduled Admission when performed on an outpatient basis prior to such Admission. The tests must be in connection with the scheduled Admission and:
 - A. Must be made within seven (7) days prior to Admission;
 - B. Must be ordered by the same Physician who ordered the Admission and must be Medically Necessary for the illness or injury for which the Participant is subsequently admitted to the Hospital.
- 34. Covered Expenses for **Private Duty Nursing Care** by a licensed nurse (R.N., L.P.N. or L.V.N.) as follows:
 - A. Inpatient Nursing Care: Charges are covered only when care is Medically Necessary or not Custodial in nature and the Hospital's Intensive Care Unit is filled or the Hospital has no Intensive Care Unit.

- B. Outpatient Nursing Care: Charges are covered only when care is Medically Necessary and not Custodial in nature. The only charges covered for Outpatient nursing care are those covered under Home Health Care and does not include outpatient private duty nursing care on a 24 hour shift basis.
- 35. Covered Expenses for **radiation therapy** or treatment, and **chemotherapy**.
- 36. Covered Expenses at a Residential Treatment Center.
- 37. Expenses for a **Second Opinion** (Not Mandatory). The Second Opinion must be rendered by a board-certified surgeon who is not professionally or financially associated with the Physician or the surgeon who rendered the first surgical opinion. The surgeon who gives the second surgical opinion may not perform the surgery. If the Second Opinion is different from the first, a third opinion also will be payable, provided the opinion is obtained before the procedure is performed. The conditions that apply to a Second Opinion also apply to any third surgical opinion.
- 38. Fees of a licensed **speech therapist** for restorative speech therapy for speech loss or impairment due to:
 - A. Surgery for correction of a congenital condition of the oral cavity, throat or nasal complex (other than a frenulectomy);
 - B. An injury or illness.
- 39. Covered Expenses for **Substance Abuse** treatment will be payable if rendered by a licensed medical Physician (M.D.), licensed psychologist (Ph.D.), clinical psychologist, licensed masters social worker or licensed professional counselor. Services or charges for Detoxification are also covered.
- 40. Covered Expenses for **surgical procedures**, subject to:
 - A. If two or more operations or procedures are performed at the same surgical approach, the total amount covered for the operations or procedures will be payable for the major procedure only, or Benefits will be payable according to the recommendations of the Medical Review Department;
 - B. If two or more operations or procedures are performed at the same time, through different surgical openings or by different surgical approaches, the total amount covered will be paid according to the Allowed Amount for the operation or procedure bearing the highest allowance, plus one half of the Allowed Amount for all other operations or procedures performed;
 - C. If an operation consists of the excision of multiple skin lesions, the total amount covered will be paid according to the Allowed Amount for the procedure bearing the highest allowance, 50 percent (50%) for procedures bearing the second- and third-highest allowance, 25 percent (25%) for procedures bearing the fourth- through the eighth-highest allowance, and 10 percent (10%) for all other procedures;
 - D. If an operation or procedure is performed in two or more steps or stages, coverage for the entire operation or procedure will be limited to the allowance for such operation or procedure;
 - E. If two or more Physicians perform operations or procedures in conjunction with one another, other than as an assistant at surgery or anesthesiologist, the allowance, subject to the above paragraphs, will be prorated between them by the Plan supervisor when so required by the Physician in charge of the case;
 - F. Certain surgical procedures, which are normally exploratory in nature, are designated as "independent procedures" by the Plan supervisor, and the Allowed Amount is covered when such a procedure is performed as a separate and single entity. However, when an independent procedure is performed as an integral part of another surgical service, the total amount covered will be paid according to the Fee Schedule for the major procedure only.
- 41. Covered Expenses for services for voluntary sterilization for Participants.
- 42. Charges associated with the initial purchase of a wig after chemotherapy.
- 43. Covered Expenses for x-rays, microscopic tests, and laboratory tests.

MEDICAL EXCLUSIONS AND LIMITATIONS

Notwithstanding any provision of the Plan to the contrary, if the Plan generally provides Benefits for a type of injury, then in no event shall a limitation or exclusion of Benefits be applied to deny coverage for such injury if the injury results from an act of domestic violence or a medical condition (including both physical and mental health conditions), even if the medical condition is not diagnosed before the injury.

- 1. Any service or supply that is not **Medically Necessary**.
- 2. Charges incurred as a **result of declared or undeclared war or any act of war** or caused during service in the armed forces of any country.
- 3. **Professional services** billed by a Physician or nurse who is an employee of a Hospital or Skilled Nursing Facility and paid by the Hospital or facility for the service.
- 4. **Travel expenses**, whether or not recommended by a Physician.
- 5. Any medical **social services, recreational or Milieu Therapy, education testing or training**, except as part of Preauthorized Home Health Care or Hospice Care program.
- 6. **Nutritional counseling or vitamins, food supplements, and other dietary supplies** even if the supplements are ordered or prescribed by a Physician. Exceptions to this exclusion are noted under the Medical Schedule of Benefits and the Prescription Drug Benefits section.
- 7. Services, supplies or charges for **pre-marital and pre-employment physical examinations**.
- 8. Any service or supply for which a Participant is entitled to receive payment or Benefits (whether such payment or Benefits have been applied for or paid) under any law (now existing or that may be amended) of the United States or any state or political subdivision thereof, except for Medicaid. These include, but may not be limited to, Benefits provided by or payable under **workers' compensation laws**, the Veteran's Administration for care rendered for service-related disability, or any state or federal Hospital services for which the Participant is not legally obligated to pay. This exclusion applies if the Participant receives such Benefits or payments in whole or in part, and is applied to any settlement or other agreement regardless of how it is characterized and even if payment for medical expenses is specifically excluded.
- 9. Services to the extent the Participant is entitled to payment or Benefits under any **state or federal** program that provides health care benefits, including Medicare, but only to the extent Benefits are paid or are payable under such programs.
- 10. Charges incurred for which the Participant is not in the absence of this coverage **legally obligated** to pay or for which a charge would not ordinarily be made in the absence of this coverage.
- 11. Any illness or injury received while committing or attempting to commit a **felony or while engaging in an illegal occupation**.
- 12. Any service (other than Substance Abuse Services), medical supplies, charges or losses resulting from a Participant being **Legally Intoxicated or under the influence of any drug or other substance**, or taking some action the purpose of which is to create a euphoric state or alter consciousness. The Participant, or Participant's representative, must provide any available test results showing blood alcohol and/or drug/substance levels upon request. If the Participant refuses to provide these test results, no Benefits will be provided.
 - Legal Intoxication or Legally Intoxicated means the Participant's blood alcohol level was at or in excess of the amount established under applicable state law to create a presumption and/or inference that the Participant was under the influence of alcohol, when measured by law enforcement or medical personnel.
- 13. Services and supplies received as the result of any intentionally self-inflicted injury.
- 14. Charges incurred for services or supplies that constitute **personal comfort or beautification items**, such as television or telephone use.
- 15. All **cosmetic procedures** and any related **medical supplies**, in which the purpose is improvement of appearance or correction of deformity without restoration of bodily function. Examples of services that are cosmetic and are

- not covered are: rhinoplasty (nose); mentoplasty (chin), rhytidoplasty (face lift); surgical planing (dermabrasion); and blepharoplasty (eyelid).
- 16. Charges for **custodial care**, including sitters and companions.
- 17. Charges for **services**, **supplies**, **or treatment** not commonly and customarily recognized throughout the Physician's profession or by the American Medical Association as generally accepted and Medically Necessary for the Participant's diagnosis and/or treatment of the Participant's illness or injury; or charges for procedures, surgical or otherwise, which are specifically listed by the American Medical Association as having no medical value.
- 18. Any Medical Supplies or services rendered by a Participant to himself or herself or by a Participant's **immediate family** (parent, Child, spouse, brother, sister, grandparent or in-law).
- 19. Charges for inpatient confinement, primarily for x-rays, laboratory, diagnostic study, physiotherapy, hydrotherapy, medical observation, convalescent, custodial or rest care, or any medical examination or test **not connected with an active illness or injury**, unless otherwise provided under any preventable care covered under this Plan of Benefits.
- 20. Charges incurred for treatment on or to the **teeth**, **the nerves or roots of the teeth**, **gingival tissue or alveolar processes**.
- 21. Treatment of **infertility** (including the reversal of voluntary sterilization).
- 22. **Experimental or Investigational** services, including surgery, medical procedures, devices or drugs. The Group Health Plan reserves the right to approve, upon medical review, non-labeled use of chemotherapy agents that have been approved by the Food and Drug Administration (FDA) for cancer.
- 23. Charges incurred for treatment or supplies of weak, strained, or **flat feet**, instability or imbalance of the feet, treatment of any tarsalgia, metatarsalgia or bunion (other than operations involving the exposure of bones, tendons or ligaments), cutting or removal by any method of toenails or superficial lesions of the feet, including treatment of corns, calluses and hyperkeratoses, unless needed in treatment of a metabolic or peripheral-vascular disease.
- 24. Charges for custom molded inserts and/or orthotics, other than the initial appliance, unless needed in treatment of a metabolic or peripheral-vascular disease.
- 25. Charges for **maintenance care**. Unless specifically mentioned otherwise, the Plan of Benefits does not provide Benefits for services and supplies intended primarily to maintain a level of physical or mental function.
- 26. Any service or supply rendered to a Participant for the treatment of **obesity** or for the purpose of weight reduction. This includes all procedures designed to restrict the Participant's ability to assimilate food; for example, gastric bypass, the insertion of gastric bubbles, the wiring shut of the mouth, and any other procedure the purpose of which is to restrict the ability of the Participant to take in food, digest food or assimilate nutrients. Also excluded are services, supplies or charges for the correction of complications arising from weight control procedures, services, supplies or charges, such as procedures to reverse any restrictive or diversionary procedures and such reconstructive procedures as may be necessitated by the weight loss produced by these non-covered restrictive or diversionary procedures, except as specified on the Schedule of Benefits. Examples of such reconstructive procedures include, but are not limited to, abdominal panniculectomy and removal of excessive skin from arms, legs or other areas of the body. Membership fees to weight control programs are also excluded.
- 27. Any service or treatment for complications resulting from any **non-covered procedures**.
- 28. Any service or supply rendered to a Participant for the diagnosis or treatment of **sexual dysfunction** (including impotence) except when Medically Necessary due to an organic disease.
- 29. Any charges for **elective abortions**, except for abortion performed in accordance with federal Medicaid guidelines.
- 30. No charge will be covered under Medical Benefits for **dental and oral surgical procedures** involving orthodontic care of the teeth, periodontal disease and preparing the mouth for the fitting of or continued use of dentures.

- 31. Charges not included as part of a Hospital bill for autologous **blood donation** that involves collection and storage of a patient's own blood prior to elective surgery.
- 32. Charges incurred for **take-home drugs** upon discharge from the Hospital.
- 33. **Spare items** of the nature of braces of the leg, arm, back and neck, artificial arms, legs or eyes, lenses for the eye, or hearing aids, unless needed due to physiological changes.
- 34. Care and treatment of **hair loss**.
- 35. **Exercise programs** for treatment of any condition.
- 36. Air conditioners, air-purification units, humidifiers, allergy-free pillows, blanket or mattress covers, electric heating units, swimming pools, orthopedic mattresses, exercising equipment, vibratory equipment, elevators or stair lifts, blood pressure instruments, stethoscopes, clinical thermometers, scales, elastic bandages or stockings, wigs, non-Prescription Drugs and medicines, first aid supplies and non-Hospital adjustable beds.
- 37. Acupuncture or hypnosis, except when performed by a Physician in lieu of anesthesia.
- 38. Care and treatment for **sleep apnea**, unless Medically Necessary.
- 39. Treatment of **dysfunctional conditions** related to the muscles of mastication, malpositions or deformities of the jaw bone(s), orthognathic deformities, or temporomandibular joint (TMJ) disorders.
- 40. Charges that exceed any **Benefit limitations** stated in the Medical Schedule of Benefits of this Plan document.
- 41. Admissions or portions thereof for **custodial care or long-term care** including:
 - A. Rest cares;
 - B. Long-term acute or chronic psychiatric care;
 - C. Care to assist a Participant in the performance of activities of daily living (including, but not limited to: walking, movement, bathing, dressing, feeding, toileting, continence, eating, food preparation and taking medication);
 - D. Care in a sanitarium;
 - E. Custodial or long-term care;
 - F. Psychiatric or Substance Abuse residential treatment when provided at therapeutic schools; wilderness/boot camps; therapeutic boarding homes; halfway houses; and therapeutic group homes.
- 42. Counseling and psychotherapy services for these conditions are not covered:
 - A. Feeding and eating disorders in early childhood and infancy;
 - B. Tic disorders, except when related to Tourette's disorder;
 - C. Elimination disorders;
 - D. Mental disorders due to a general medical condition;
 - E. Sexual function disorders;
 - F. Sleep disorders;
 - G. Medication-induced movement disorders;
 - H. Nicotine dependence, unless specifically listed as a covered Benefit in the Plan of Benefits or on the Medical Schedule of Benefits.
- 43. Medical supplies, services or charges for the diagnosis or treatment of sexual and gender identity disorders, personality disorders, learning disorders, dissociative disorders, developmental speech delay, communication disorders, developmental coordination disorders, mental retardation or vocational rehabilitation.
- 44. **Error**. Charges for care, supplies, treatment, and/or services that are required to treat injuries that are sustained or an illness that is contracted, including infections and complications, while the Participant was under, and due to the care of a Provider wherein such illness, injury, infection or complication is not reasonably expected to occur. This exclusion will apply to expenses directly or indirectly resulting from the circumstances of the course

- of treatment that, in the opinion of the Plan Administrator, in its sole discretion, unreasonably gave rise to the expense.
- 45. Charges for services that are not reasonable, not Medically Necessary, are not Usual and Customary, and/or are in excess of the **Maximum Allowable Charge** (See definition of Maximum Allowable Charge for application when utilizing PPO network discounts).
- 46. **Foreign travel.** Care, treatment or supplies out of the U.S. <u>if</u> travel is for the sole purpose of obtaining medical services (unless Medically Necessary as determined by the Plan Administrator and approved in advance).
- 47. Charges for care, supplies, treatment, and/or services for expenses actually incurred by other persons.
- 48. Charges for care, supplies, treatment, and/or services for Injuries resulting from **negligence**, misfeasance, malfeasance, nonfeasance or malpractice on the part of any licensed Physician.
- 49. All charges in connection with treatments or medications where the patient either is in **non-compliance** with or is discharged form a Hospital or Skilled Nursing Facility against medical advice.
- 50. Care, treatment, services or supplies **not recommended and approved by a Physician**; or treatment, services or supplies when the Participant is not under the regular care of a Physician. Regular care means ongoing medical supervision or treatment which is appropriate care for the Injury or Sickness.
- 51. Treatments and supplies which are **not specified as covered** under this Plan.
- 52. Care and treatment billed by a Hospital for **non-medical emergency admissions** on a Friday or Saturday. This does not apply if surgery is performed within 24 hours of admission.
- 53. Charges for Orthognathic surgery.
- 54. **Subrogation, Reimbursement, and/or Third Party Responsibility.** Charge for care, supplies, treatment, and /or services of an Injury or Sickness not payable by virtue of the Plan's subrogation, reimbursement, and/or third party responsibility provisions.
- 55. Excision of wholly or partly unerupted impacted teeth.
- 56. Behavioral, Educational, or Alternate Therapy Programs:

Any behavioral, educational or alternative therapy techniques to target cognition, behavior language and social skills modification, including:

- A. Applied Behavioral Analysis (ABA) therapy;
- B. Teaching, Expanding, Appreciating, Collaborating and Holistic (TEACCH) programs;
- C. Higashi schools/daily life;
- D. Facilitated communication:
- E. Floor time;
- F. Developmental Individual—Difference Relationship-based model (DIR);
- G. Relationship Development Intervention (RDI);
- H. Holding therapy;
- I. Movement therapies;
- J. Music therapy;
- K. Animal assisted therapy.
- 57. **Prescription Drug Exclusions** under this Plan of Benefits:
 - A. Therapeutic devices or appliances, including hypodermic needles, syringes, support garments, ostomy supplies and non-medical substances regardless of intended use;
 - B. Any over-the-counter medication, unless specified otherwise;
 - C. Prescription Drugs that have not been prescribed by a Physician;
 - D. Prescription Drugs not approved by the Food and Drug Administration;
 - E. Prescription Drugs for non-covered therapies, services, or conditions;

- F. Prescription Drug refills in excess of the number specified on the Physician's prescription order or Prescription Drug refills dispensed more than one (1) year after the original prescription date;
- G. Unless different time frames are specifically listed on the Schedule of Benefits more than a thirty (30) day supply for Prescription Drugs (ninety (90) day supply for Prescription Drugs obtained through a Mail Service Pharmacy);
- H. Any type of service or handling fee (with the exception of the dispensing fee charged by the pharmacist for filling a prescription) for Prescription Drugs, including fees for the administration or injection of a Prescription Drug;
- I. Dosages that exceed the recommended daily dosage of any Prescription Drug as described in the current Physician's Desk Reference or as recommended under the guidelines of the Pharmacy Benefit Manager, whichever is lower:
- J. Prescription Drugs administered or dispensed in a Physician's office, Skilled Nursing Facility, Hospital or any other place that is not a Pharmacy licensed to dispense Prescription Drugs in the state where it is operated;
- K. Prescription Drugs for which there is an over-the-counter equivalent and over-the-counter supplies or supplements;
- L. Prescription Drugs that are being prescribed for a specific medical condition that are not approved by the Food and Drug Administration for treatment of that condition (except for Prescription Drugs for the treatment of a specific type of cancer, provided the drug is recognized for treatment of that specific cancer in at least one standard, universally accepted reference compendia or is found to be safe and effective in formal clinical studies, the results of which have been published in peer-reviewed professional medical journals);
- M. Prescription Drugs that are not consistent with the diagnosis and treatment of a Participant's illness, injury or condition, or are excessive in terms of the scope, duration, dosage or intensity of drug therapy that is needed to provide safe, adequate and appropriate care;
- N. Prescription Drugs to enhance physical growth or athletic performance or appearance;
- O. Prescription Drugs that are immunization agents or biological sera;
- P. Prescription Drugs or services that require Preauthorization by PAI and Preauthorization is not obtained;
- Q. Prescription Drugs for injury or disease that are paid by workers' compensation benefits (if a workers' compensation claim is settled, it will be considered paid by workers' compensation benefits);
- R. Prescription Drugs that are not Medically Necessary.

58. Home Health Care Exclusions under the Home Health Care Benefit:

- A. Services and supplies not included in the Medical Schedule of Benefits, but not limited to, general housekeeping services and services for custodial care;
- B. Services of a person who ordinarily resides in the home of the Participant, or is a Participant's immediate family member (parent, Child, spouse, brother, sister, grandparent or in-law);
- C. Transportation services.

Notwithstanding the above exclusions, in the event that, after review of the medical records, other documentation, and case notes, the health care management medical director (or similarly titled position) of PAI, deems a plan of treatment and procedures are appropriate care for a Participant, the Plan shall deem the cost of the plan of treatment and procedures a Covered Expense.

ELIGIBILITY FOR COVERAGE

Eligibility:	
Waiting Period:	Coverage for new Employees will commence on the first day of the month following 60 days of continuous employment.
Annual Enrollment:	Month of March for a May 1 st effective date
Actively at Work: Minimum hours per week:	At least 30 full-time hours per week
Dependent Child, in addition to meeting the requirements contained in the Plan of Benefits; the maximum age limitation to qualify as a Dependent Child is:	An Employee may cover a Dependent Child up to the end of the calendar month during which the Dependent Child reaches age 26 for medical Benefits.
The column to the right identifies other group classifications, as defined by the Plan Sponsor, that also may participate in the Plan of Benefits:	Council Members (not subject to the 30 full-time hours per week minimum)
The column to the right identifies other group classifications, as defined by the Plan Sponsor, that may not participate in the Plan of Benefits:	Seasonal or Temporary Employees Post 65 Retirees and Medicare Eligible Individuals nate the last day of the month in which employment is terminated or the

Coverage for Participants will terminate the last day of the month in which employment is terminated or the end of the period for which the required premium has been paid.

A. ELIGIBILITY

- 1. Every Employee who is Actively at Work and who has completed the Waiting Period on or after the Plan Sponsor Effective Date is eligible to enroll (and to enroll his or her Dependents) for coverage under this Plan of Benefits.
- 2. If an Employee is not Actively at Work or has not completed the Waiting Period, such Employee is eligible to enroll (and to enroll his or her Dependents) beginning on the next day that the Employee is:
 - a. Actively at Work;
 - b. Has completed the Waiting Period.
- 3. Dependents are not eligible to enroll for coverage under Plan of Benefits without the sponsorship of an Employee who is enrolled under this Plan of Benefits.
- 4. Probationary periods and/or contribution levels will not be based on any factor that discriminates in favor of higher-wage employees as required under the ACA.

B. ELIGIBLE CLASSES OF EMPLOYEES—RETIREE HEALTH INSURANCE PLAN PROVISIONS

THESE RETIREE HEALTH INSURANCE PLAN (THE "PLAN") PROVISIONS ARE SUBJECT TO CHANGE AND THE COUNTY'S ABILITY TO FUND THIS BENEFIT CAN BE IMPACTED BY FISCAL CHALLENGES AND LEGISLATIVE CHANGES. DUE TO THE RISK OF UNKNOWN CIRCUMSTANCES, THIS PLAN, AS DESCRIBED HEREIN, MAY BE DEEMED UNSUSTAINABLE AT SOME FUTURE TIME. THE RETIREE HEALTH INSURANCE GUIDELINES DESCRIBED HEREIN, OR OTHERWISE, ARE DISCRETIONARY ON THE PART OF THE COUNTY AND THE EMPLOYEE AND DO NOT CREATE ANY EXPRESS OR IMPLIED CONTRACT OF THIS BENEFIT BEING PROVIDED IN THE FUTURE OR IN ANY PARTICULAR AMOUNT AT ANY PARTICULAR

TIME. NO PAST PRACTICES OR PROCEDURES, PROMISES OR ASSURANCES, WHETHER WRITTEN OR ORAL, FORM ANY EXPRESS OR IMPLIED AGREEMENT TO CONTINUE SUCH PRACTICES OR PROCEDURES. IT IS EXPLICITLY STATED AND RECOGNIZED BY THE COUNTY AND EVERY EMPLOYEE OR OTHER PERSON ACCEPTING BENEFITS UNDER THE PLAN THAT ALL EMPLOYMENT IN OCONEE COUNTY (EXCEPT FOR THE OCONEE COUNTY ADMINISTRATOR) IS "AT WILL" AND THAT NO OCONEE COUNTY EMPLOYEE (EXCEPT FOR THE OCONEE COUNTY ADMINISTRATOR) HAS AN EMPLOYMENT AGREEMENT OR CONTRACT, AND THAT ALL PROVISIONS OF ANY AND ALL EMPLOYMENT BENEFITS, INCLUDING, WITHOUT LIMITATION, THOSE DESCRIBED IN THIS PLAN ARE ALWAYS SUBJECT TO ANNUAL APPROPRIATION BY THE OCONEE COUNTY COUNCIL, WHICH IS NEVER GUARANTEED AND NEVER WILL BE GUARANTEED.

All current Retirees of Oconee County will continue with their current Retiree health insurance/Plan Benefits with no changes at this time; however, such Benefits are subject to change in the future.

1. Grandfathered Employees:

- a. "Grandfathered Employees" are those Employees of Oconee County who had at least twenty (20) consecutive years of full-time employment for Oconee County as of December 31, 2013.
- b. Upon retirement, Grandfathered Employees will remain on the Oconee County Health Care Plan under the same terms and conditions as when they were actively employed until age 65 or when they become Medicare eligible, whichever occurs first. Spouses of Grandfathered Employees are eligible for the same coverage as Grandfathered Employees, provided the spouse is on the Grandfathered Employee's County Health Care Plan at the time of his or her retirement.
- c. Once a retired Grandfathered Employee reaches age 65, he or she is required to enroll in Medicare parts A & B in order to receive the Subsidy, as defined and described in Section 1.d below,

d. The Subsidy:

- The County desires to contribute a monthly subsidy to all Grandfathered Employees upon retirement, when they reach 65 years of age or when they become Medicare eligible, whichever occurs first.
- ii. Current Oconee County paid health Benefit coverage for Grandfathered Employees under the Oconee County Employee Health Care Plan shall cease when the Grandfathered Employee retires (becoming a "Grandfathered Retiree") and reaches age 65 or becomes Medicare eligible, whichever occurs first. Discontinuance of County paid health Benefit coverage for spouses of Grandfathered Employees/Retirees will also occur when the spouse reaches age 65 or becomes Medicare eligible, whichever occurs first. Effective January 1, 2016 the County began contributing a monthly subsidy of \$158 per Grandfathered Retiree, or \$316 per month if married and the spouse is covered. This subsidy is solely for the purpose of assisting the Grandfathered Retiree and spouse, if applicable, in purchasing a Medicare supplemental insurance plan.
- iii. Increases to the cost of the Oconee County Employee Care Plan will depend upon actual costs; increases to the Subsidy will change annually by the lower of CPI (Consumer Price Index) or 3% per year. The CPI increase will be determined using September over September time frame.
- iv. Grandfathered Employees/Retirees may choose to decline coverage under the Plan at any time, but they will not be allowed to re-enroll in the Plan in the future, (with the exception of 2 prior Grandfathered Employees with special circumstances).
- 2. "Non-Grandfathered Employees" are those Employees hired prior to July 1, 2005, who complete 20 years of consecutive employment for Oconee County but who do not qualify as Grandfathered Employees.
 - a. Non-Grandfathered Employees will remain eligible for Oconee County Employee Health Care Plan Benefits upon their retirement, subject to the conditions stated therein, and otherwise provided by law.
 - b. Spouses of Non-Grandfathered Employees will not be eligible for Oconee County Employee Health Care Plan coverage upon retirement of the Non-Grandfathered Employee.
 - c. Once a Non-Grandfathered Employee retires and attains the age of 65 or becomes Medicare eligible, whichever occurs first, Oconee County Employee Health Care Plan coverage will cease.

- d. No Subsidy will be provided Non-Grandfathered Employees or their spouses.
- 3. For all groups (Grandfathered and Non-Grandfathered) identified in these guidelines, only actual Oconee County employment time is considered for the purpose of determining contributions by Oconee County. No purchased service time of any kind will be considered for any group for purpose of Retiree health Benefits from Oconee County.
- 4. Employees hired after June 30, 2005 are ineligible for both Retiree health care coverage and the Subsidy.

Summary

Grandfathered Employees

- Must have 20 consecutive years of County employment as of December 31, 2013.
- Retiree and spouse will remain on the Oconee County Health Care Plan until they reach age 65 or become Medicare eligible, whichever occurs first.
- At age 65 or upon Medicare eligibility, whichever occurs first, a subsidy in the amount of \$158 for Retiree or \$316 for Retiree/Spouse will be offered in calendar year 2016. Subsidy increases over time by the lesser of 3% per year or the prevailing CPI rate increase each year.

Non-Grandfathered Employees

- Must have 20 consecutive years of County employment and hired before July 1, 2005.
- If retired prior to age 65, retiree will remain on the Oconee County Health Care Plan until the retiree reaches age 65 or becomes Medicare eligible, whichever occurs first.
- No coverage will be provided for spouse upon retirement of the Non-Grandfathered Employee.
- No subsidy will be provided for Non-Grandfathered Employees or their spouses.

Employees hired on or after July 1, 2005

• Oconee County provides no retiree health care coverage or subsidy.

Current Retirees

• Will continue with the current retiree health insurance Plan Benefits being received, with no changes at this time; however, the Plan is subject to change in the future.

C. ELECTION OF COVERAGE

Any Employee may enroll for coverage under the Group Health Plan for such Employee and such Employee's Dependents by completing and filing a Membership Application with the Plan Sponsor. Dependents must be enrolled within thirty-one (31) days of the date on which they first become Dependents. Employees and Dependents also may enroll if eligible under the terms of any late enrollment or Special Enrollment procedure.

D. COMMENCEMENT OF COVERAGE

Coverage under the Group Health Plan will commence as:

- 1. Employees and Dependents eligible on the Plan Sponsor Effective Date
 - For Employees who are Actively at Work prior to and on the Plan Sponsor Effective Date, coverage will generally commence on the Plan of Benefits Effective Date.
- 2. Employees and Dependents Eligible After the Plan of Benefits Effective Date
 - Employees and Dependents who become eligible for coverage after the Plan of Benefits Effective Date and have elected coverage will have coverage after they have completed the Waiting Period.
- 3. Dependents Resulting from Marriage
 - Dependent(s) resulting from the marriage of an Employee will have coverage effective on the date of marriage provided they have enrolled for coverage within thirty-one (31) days after marriage and the coverage has been paid for under this Plan of Benefits.

4. Newborn Children

A newborn Child will have coverage from the date of birth provided he or she has been enrolled for coverage within thirty-one (31) days after the Child's birth and the coverage has been paid for under this Plan of Benefits.

5. Adopted Children

For an adopted Child of an Employee:

- a. Coverage shall be retroactive to the Child's date of birth when a decree of adoption is entered within thirty-one (31) days after the date of the Child's birth.
- b. Coverage shall be retroactive to the Child's date of birth when adoption proceedings have been instituted by the Employee within thirty-one (31) days after the date of the Child's birth, and if the Employee has obtained temporary custody of the Child.
- c. For an adopted Child other than a newborn, coverage shall begin when temporary custody of the Child begins. Nevertheless, such coverage shall only continue for one (1) year unless a decree of adoption is entered, in which case coverage shall be extended so long as such Child is otherwise eligible for coverage under the terms of this Plan of Benefits.

6. Special Enrollment

In addition to enrollment under Eligibility for Coverage Section (C)(2-5) above, the Group Health Plan shall permit an Employee or Dependent who is not enrolled to enroll if each of these are met:

- a. The Employee or Dependent was covered under a group health Plan or had Creditable Coverage at the time coverage was previously offered to the Employee or Dependent;
- b. The Employee stated in writing at the time of enrollment that the reason for declining enrollment was because the Employee or Dependent was covered under a group health Plan or had Creditable Coverage at that time. This requirement shall apply only if the Plan Sponsor required such a statement at the time the Employee declined coverage and provided the Employee with notice of the requirement and the consequences of the requirement at the time;
- c. The Employee or Dependent's coverage described above:
 - i. Was under a COBRA continuation provision and the coverage under the provision was exhausted;
 - ii. Was not under a COBRA continuation provision described in section 6(c)(i), above, and either the coverage was terminated as a result of loss of eligibility for the coverage (including as a result of legal separation, divorce, cessation of Dependent status (such as attaining the maximum age to be eligible as a Dependent Child under the Plan), death, termination of employment) or reduction in the number of hours of employment), or if the Plan Sponsor's contributions toward the coverage were terminated:
 - iii. Was one of multiple Plans offered by a Plan Sponsor and the Employee elected a different Plan during an open enrollment period or when a Plan Sponsor terminates all similarly situated individuals:
 - iv. Was under a HMO that no longer serves the area in which the Employee lives, works or resides;
 - v. Under the terms of the Plan, the Employee requests the enrollment not later than thirty-one (31) days after date of exhaustion described in 6(c)(i) above, or termination of coverage or Plan Sponsor contribution described in 6(c)(ii) above. Coverage will begin no later than the first day of the first calendar month following the date the completed enrollment form is received.

The above list is not an all-inclusive list of situations when an Employee or Dependent loses eligibility. For situations other than those listed above, see the Plan Sponsor.

Medicaid or State Children's Health Insurance Program Coverage

- A. The Employee or Dependent was covered under a Medicaid or State Children's Health Insurance Program Plan and coverage was terminated due to loss of eligibility;
- B. The Employee or Dependent becomes eligible for assistance under a Medicaid or State Children's Health Insurance Program Plan;

- C. The Employee or Dependent requests such enrollment not more than sixty (60) days after either:
 - i. the date of termination of Medicaid or State Children's Health Insurance Program coverage;
 - ii. determination that the Employee or Dependent is eligible for such assistance.

E. DEPENDENT CHILD'S ENROLLMENT

- 1. A Dependent's eligibility for or receipt of Medicaid assistance will not be considered in enrolling that Dependent for coverage under this Plan of Benefits.
- 2. Absent the sponsorship of an Employee, Dependents are not eligible to enroll for coverage under this Plan of Benefits.

F. CHANGE IN FAMILY STATUS

The Plan permits you to change your benefit election during the Plan Year if a qualified change in family status occurs. Enrollment Application forms are available from your Human Resources Department. A qualified change in family status can occur for many reasons such as:

Type of Event	You need to
Birth or Adoption	complete an Enrollment Application and indicate name of Dependent and date of
	birth or adoption.
Marriage	complete an Enrollment Application and indicate name of Spouse and date of
	marriage.
Divorce	complete an Enrollment Application and indicate the date of divorce and submit a
	copy of divorce decree.
Legal Separation	complete an Enrollment Application and indicate the date of separation and
	submit a copy of the separation agreement.
Death	complete an Enrollment Application and indicate the name of deceased and date
	of death.
Child reaches dependent	complete an Enrollment Application and indicate the names of the family
age limit of 26.	members who will continue to be covered.
Termination of	review section entitled <u>Termination of Coverage</u> in this booklet.
employment	
Loss of Spouse's	review section entitled Special Enrollment Periods. If enrolling new Plan
employment	members, complete an Enrollment Application and submit HIPAA certificate.

In order to effect a change in your Benefits, you must complete and return an Enrollment Application form to your Human Resources Department within 31 days following the qualifying event. Please note that the requested change in Benefits must be consistent with your change in family status (i.e. change from a single to family coverage due to marriage).

If you have (or expect to have) a change in family status or if you are unsure about your rights and responsibilities when applying for coverage, please contact the Human Resources Department to discuss your options and the necessary enrollment procedures.

G. PARTICIPANT CONTRIBUTIONS

The Participant is solely responsible for making all payments for any Premium.

H. DISCLOSURE OF MEDICAL INFORMATION

By accepting Benefits or payment of Covered Expenses, the Participant agrees that the Group Health Plan (and including BlueCross on behalf of the Group Health Plan) may obtain claims information, medical records, and other information necessary for the Group Health Plan to consider a request for Preauthorization, a Continued Stay Review, an Emergency Admission Review, a Preadmission Review or to process a claim for Benefits.

TERMINATION OF THIS PLAN OF BENEFITS

A. TERMINATION OF THIS PLAN OF BENEFITS

Termination of an Employee's coverage and all of such Employee's Dependents' coverage will occur on the earliest of these dates:

- 1. The date the Group Health Plan is terminated pursuant to Sections (B)-(E) below.
- 2. The date an Employee retires unless the Group Health Plan covers such individual as a retiree.
- 3. The date an Employee ceases to be eligible for coverage as set forth in the Eligibility Section.
- 4. The last day of the month in which an Employee is no longer Actively at Work or the end of the period for which the required premium has been paid, except that a qualified Employee (as qualified under the Family and Medical Leave Act of 1993) may be considered Actively at Work during any leave taken pursuant to the Family and Medical Leave Act of 1993.
- 5. In addition to terminating when an Employee's coverage terminates, a Dependent spouse's coverage terminates on the date of entry of a court order ending the marriage between the Dependent spouse and the Employee regardless of whether such order is subject to appeal.
- 6. In addition to terminating when an Employee's coverage terminates, a Child's coverage terminates when that individual no longer meets the definition of a Dependent under the Group Health Plan.
- 7. In addition to terminating when an Employee's coverage terminates, an Incapacitated Dependent's coverage terminates when that individual no longer meets the definition of an Incapacitated Dependent.
- 8. Death of the Employee.

B. TERMINATION FOR FAILURE TO PAY PREMIUMS

- 1. If a Participant fails to pay the Premium during the Grace Period, such Participant shall automatically be terminated from participation in the Group Health Plan, without prior notice to such Participant.
- 2. In the event of termination for failure to pay Premiums, Premiums received after termination will not automatically reinstate the Employee in participation under the Group Health Plan absent written agreement by the Plan Sponsor. If the Employee's participation in the Group Health Plan is not reinstated, the late Premium will be refunded to the Employee.

C. TERMINATION WHILE ON LEAVE

During an Employee's leave of absence that is taken pursuant to the Family and Medical Leave Act, the Plan Sponsor must maintain the same health Benefits as provided to Employees not on leave. The Employee must continue to pay his or her portion of the Premium. If Premiums are not paid by an Employee, coverage ends as of the due date of that Premium contribution.

D. TERMINATION DUE TO A RESCISSION OF COVERAGE

In the event that a Participant:

- 1. Performs an act, practice, or omission that constitutes fraud;
- 2. Makes an intentional misrepresentation of material fact,

The Participant's coverage under this Plan of Benefits will terminate retroactively at one of these times:

- 1. If event occurs upon application for participation in the Plan, the Participant's coverage will be void from the time of his/her effective date;
- 2. If event occurs at any other time, the Participant's coverage will terminate retroactively to the date of the event occurrence, as outlined above.

In the event your coverage is rescinded, you will be given 30 days' advance written notice of the Rescission as well as the retroactive effective date. Any Premiums paid will be returned once the Plan Administrator deducts

the amount for any claims paid.

E. NOTICE OF TERMINATION TO PARTICIPANTS

Other than as expressly required by law, if the Group Health Plan is terminated for any reason, the Plan Sponsor is solely responsible for notifying all Participants of such termination and that coverage will not continue beyond the termination date.

F. REINSTATEMENT

The Group Health Plan in its sole discretion (and upon such terms and conditions as any stop-loss carrier or the Plan Sponsor may determine) may reinstate coverage under the Group Health Plan that has been terminated for any reason. If a Participant's coverage (and including coverage for the Participant's Dependents) for Covered Expenses under the Group Health Plan terminates while the Participant is on leave pursuant to the Family and Medical Leave Act because the Participant fails to pay such Participant's Premium, the Participant's coverage will be reinstated without new probationary periods if the Participant returns to work immediately after the leave period, re-enrolls and, within thirty-one (31) days following such return, pays all such Employee's portion of the past due amount and then current Premium.

G. PLAN SPONSOR IS AGENT OF PARTICIPANTS

By accepting Benefits, a Participant agrees that the Plan Sponsor is the Participant's agent for all purposes of any notice under the Group Health Plan. The Participant further agrees that notifications received from, or given to, the Plan Sponsor by PAI are notification to the Employees except for any notice required by law to be given to the Participants by PAI.

H. PERSONNEL POLICIES

Except as required under the Family and Medical Leave Act or the Uniformed Services Employment and Reemployment Rights Act, the Plan Sponsor's current personnel policies regarding Waiting Periods, continuation of coverage, or reinstatement of coverage shall apply during these situations: Plan Sponsor-certified disability, leave of absence, layoff, reinstatement, hire or rehire.

I. RETURN TO WORK

An Employee who returns to work <u>within</u> six (6) months of a layoff or an approved leave of absence will retain the same insurance status as prior to the said date, provided any required contributions have been paid in full. No new eligibility Waiting Period will apply unless these conditions were still to be met at the time of layoff or leave of absence.

An Employee who returns to work <u>after</u> six (6) months of an approved leave of absence or layoff will be considered a new Employee and will be subject to all eligibility requirements, including all requirements relating to the Effective Date of coverage (except as provided under the provision entitled "status change").

J. STATUS CHANGE

If an Employee or Dependent has a status change while covered under this Plan of Benefits (i.e. Employee to Dependent, COBRA to active) and no interruption in coverage has occurred, the Plan of Benefits will allow continuity of coverage with respect to any Waiting Period.

WOMEN'S HEALTH AND CANCER RIGHTS ACT OF 1998

In the case of a Participant who is receiving Covered Expenses in connection with a mastectomy, the Group Health Plan will pay Covered Expenses for each of these (if requested by such Participant):

- A. Reconstruction of the breast on which the mastectomy has been performed;
- B. Surgery and reconstruction of the other breast to produce a symmetrical appearance;
- C. Prosthesis and physical complications at all stages of mastectomy, including lymphedemas.

The Plan of Benefits' Benefit Year Deductible and Copay will apply to these Benefits.

FAMILY AND MEDICAL LEAVE ACT ("FMLA")

The Group Health Plan must comply with FMLA as outlined in the regulations issued by the U.S. Department of Labor. During any leave taken under the FMLA, the Plan Sponsor will maintain coverage under this Plan of Benefits on the same basis as coverage would have been provided if the Employee had been continuously employed during the entire leave period.

In general, eligible Employees may be entitled to:

Twelve workweeks of leave in a 12-month period for:

- the birth of a Child and to care for the newborn Child within one year of birth;
- the placement with the Employee of a Child for adoption or foster care and to care for the newly placed Child within one year of placement;
- to care for the Employee's spouse, Child, or parent who has a serious health condition;
- a serious health condition that makes the Employee unable to perform the essential functions of his or her job;
- any qualifying exigency arising out of the fact that the Employee's spouse, son, daughter, or parent is a covered military member on "covered active duty;" or

Twenty-six workweeks of leave in a single 12-month period to care for a covered service member with a serious injury or illness of a service member spouse, son, daughter, parent, or next of kin to the Employee (military caregiver leave).

An extension up to 12-weeks may be authorized by Department Heads when medical documentation is provided. The additional leave will be allowed only for Employees with no active or unresolved discipline issues in place.

CONSOLIDATED OMNIBUS BUDGET RECONCILIATION ACT OF 1985

The Consolidated Omnibus Budget Reconciliation Act of 1985 ("COBRA") requires that Plan Sponsors allow these categories of eligible people continue coverage under the Group Health Plan after such individuals would ordinarily not be eligible.

You also may have other options available when you lose this coverage. For example, you may be eligible to enroll into an individual plan through the Health Insurance Marketplace. By enrolling in coverage through the Marketplace, you may qualify for lower costs on your monthly premiums and lower out-of-pocket costs. (For more information about the Marketplace, visit www.HealthCare.gov). Additionally, you may qualify for a 30-day special enrollment period for another group health plan for which you are eligible (such as a spouse's plan), even if that plan generally does not accept late enrollees.

If you decide to continue this coverage, it is available for a period of up to 18, 29 or 36 months, depending on the circumstances:

- A. 18 months for Employees whose working hours are reduced during a non-FMLA leave of absence or when an Employee changes from full-time to part-time and any family members who also lose coverage for this reason;
- B. 18 months for Employees who voluntarily quit work and any family members who also lose coverage for this reason;
- C. 18 months for Employees who are part of a layoff and any family members who also lose coverage for this reason:
- D. 18 months for Employees who are fired, unless the firing is due to gross misconduct of the Employee, and any family members who also lose coverage for this reason;
- E. 29 months for Employees and all covered Dependents who are determined to be disabled under the Social Security Act before or during the first sixty (60) days after termination of employment or reduction of hours of employment. Notice of the Social Security Disability determination must be given to the Plan Sponsor within 60 days of the determination of disability and before the end of the first 18 months of continuation of coverage. Nevertheless, if the determination was prior to termination, the Notice can be provided with COBRA election form in order to secure the extension;
- F. 36 months for Employees' widows or widowers and their Dependent Children;
- G. 36 months for separated (in states where legal separation is recognized) or divorced husbands or wives of the Employee and their Dependent Children;
- H. 36 months for Dependent Children who lose coverage under the Plan of Benefits because they no longer meet the Plan's definition of a Dependent Child;
- I. 36 months for Dependents who are not eligible for Medicare when the Employee is eligible for Medicare and no longer has coverage with the Plan Sponsor;
- J. For Plans providing coverage for retired Employees and their Dependents, a special rule applies for such persons who would lose coverage due to the Plan Sponsor filing for Title 11 Bankruptcy. (Loss of coverage includes a substantial reduction of coverage within a year before or after the bankruptcy filing.) Upon occurrence of such an event, retired Employees and their eligible Dependents may continue their coverage under the Plan of Benefits until the date of death of the retiree. If a retiree dies while on this special continued coverage, surviving Dependents may elect to continue coverage for up to 36 additional months.

Except for items E, G, and H, above, the Plan Administrator is responsible for getting the proper form(s) to the Participant so continuation of coverage can be applied for.

For items E, G, and H, the Participant is responsible for notifying the Plan Administrator within sixty (60) days that the qualifying event has occurred. The notice must be given in writing to the Plan Administrator and should contain this information: (1) name of benefit Plan, (2) covered Employee's name, (3) your name and address, and (4) the type of qualifying event and the date it occurred. Upon receipt of notice, the Plan Sponsor will then forward the COBRA application form to the Participant or the appropriate Dependent.

The Participant or the appropriate Dependent must complete a COBRA application form and return it to the Plan Administrator no later than 60 days (called the election period) from the later of: (1) the date the Participants coverage ends, or (2) the date the Participant receives notice of the right to apply for continuation coverage.

An application by the Participant or their spouse for continuation of coverage also applies to any other family members who also lose coverage for the same reason. However, each family member losing coverage for the same reason is entitled to make a separate application for continuation of coverage. If there is a choice among types of coverage under the Plan of Benefits, each family member can make a separate selection from the available types of coverage.

During an 18-month continuation of coverage period, some persons may have another situation occur to them from among items B, C, D, and F through I. They will be entitled to continuation of coverage for an overall total of up to 36 months. For items G and H, the Participant must notify the Plan Administrator within 60 days that the situation has occurred.

Premiums for continuation of coverage should be paid to the Plan Administrator or their designated party. The Plan Administrator has the right to require you to pay the entire Premium, even if active employees pay only part of the Premium. The Plan Administrator also has the right to charge and keep an extra two percent administration fee each month. For disabled employees who have applied for the 29-month COBRA continuation period, the Plan Administrator has the right to charge 150% of the applicable Premium each month for the 19th month through the 29th month of coverage.

For those Participants electing COBRA continuation of coverage, the first Premium payment must be postmarked and mailed to the Plan Administrator by the 45th day after the Participant elects continuation coverage. Thereafter, Premium payments are due on the first of each month. There is a 31-day grace period for payment of the monthly Premiums.

COBRA Continuation of Coverage ends earlier than the maximum continuation period under these circumstances:

- A. When Premiums are not paid on time.
- B. When the Participant who has continuation of coverage becomes covered under another group health Plan or Medicare, after the date of the COBRA election, through employment or otherwise.
- C. When a disabled person covered under the extended 29-month COBRA continuation period has been determined by the Social Security Administration to be no longer disabled, coverage ends for the disabled person and any covered family members on the later of 30 days after the determination or 18 months. (Notification must be given to the Company within 30 days of final determination.)
- D. The termination of the Group Health Plan.

Uniformed Services Employment and Re-employment Rights Act (USERRA)

- A. In any case in which an Employee or any of such Employee's Dependents has coverage under the Plan of Benefits, and such Employee is not Actively at Work by reason of active duty service in the uniformed services, the Employee may elect to continue coverage under the Plan of Benefits as provided in this section. The maximum period of coverage of the Employee and such Employee's Dependents under such an election shall be the lesser of:
 - i. The twenty-four (24) month period beginning on the date on which the Employee's absence from being Actively at Work by reason of active duty service in the uniformed services begins;
 - ii. The day after the date on which the Employee fails to apply for or return to a position of employment, as determined under USERRA.

The continuation of coverage period under USERRA will be counted toward any continuation of coverage period available under COBRA.

- B. An Employee who elects to continue coverage under this section of the Group Health Plan must pay one hundred and two percent (102%) such Employee's normal Premium. Except that, in the case of an Employee who performs service in the uniformed services for less than thirty-one (31) days, such Employee will pay the normal contribution for the thirty-one (31) days.
- C. An Employee who is qualified for re-employment under the provisions of USERRA will be eligible for reinstatement of coverage under the Group Health Plan upon re-employment. Except as otherwise provided in this Article upon re-employment and reinstatement of coverage no new exclusion or Probationary Period will be imposed in connection with the reinstatement of such coverage if an exclusion or Waiting Period normally would have been imposed. This Article applies to the Employee who is re-employed and to a Dependent who is eligible for coverage under the Group Health Plan by reason of the reinstatement of the coverage of such Employee.
- D. This Section shall not apply to the coverage of any illness or injury determined by the Secretary of Veterans Affairs to have been incurred in, or aggravated during, performance of service in the uniformed services.

National Defense Authorization Act—Military Leave Entitlements

- A. Permits a "spouse, son, daughter, parent or next of "kin" to take up to 26 workweeks of leave to care for a "member of the Armed Forces, including a member of the National Guard or Reserves, who is undergoing medical treatment, recuperation, or therapy and is otherwise in outpatient status, or is otherwise on the temporary disability retired list, for a serious injury or illness".
- B. Permits an Employee to take FMLA leave for "any qualifying exigency (as the Secretary of Labor shall, by regulation, determine) arising out of the fact that the spouse, or a son, daughter, or parent of the Employee is on active duty (or has been notified of an impending call or order to active duty) in the Armed Forces in support of a contingency operation".

SUBROGATION / RIGHT OF REIMBURSEMENT

In the event Benefits are provided to or on behalf of a Participant under the terms of this Plan of Benefits, the Participant agrees, as a condition of receiving Benefits under the Plan of Benefits, to transfer to the Group Health Plan all rights to recover damages in full for such Benefits when the injury or illness occurs through the act or omission of another person, firm, corporation, or organization. The Group Health Plan shall be subrogated, at its expense, to the rights of recovery of such Participant against any such liable third party.

If, however, the Participant receives a settlement, judgment, or other payment relating to an injury or illness from another person, firm, corporation, organization or business entity for the injury or illness, the Participant agrees to reimburse the Group Health Plan in full, and in first priority, for Benefits paid by the Group Health Plan relating to the injury or illness. The Group Health Plan's right of recovery applies regardless of whether the recovery, or a portion thereof, is specifically designated as payment for, but not limited to, medical Benefits, pain and suffering, lost wages, other specified damages, or whether the Participant has been made whole or fully compensated for his/her injuries.

The Group Health Plan's right of full recovery may be from the third party, any liability or other insurance covering the third party, the insured's own uninsured motorist insurance, underinsured motorist insurance, any medical payments (Med-Pay), no fault, personal injury protection (PIP), malpractice, or any other insurance coverage that are paid or payable.

The Group Health Plan will not pay attorney's fees, costs, or other expenses associated with a claim or lawsuit without the expressed written authorization of the Group Health Plan.

The Participant shall not do anything to hinder the Group Health Plan's right of subrogation and/or reimbursement. The Participant shall cooperate with the Group Health Plan and execute all instruments and do all things necessary to protect and secure the Group Health Plan's right of subrogation and/or reimbursement, including assert a claim or lawsuit against the third party or any insurance coverage to which the Participant may be entitled. Failure to cooperate with the Group Health Plan will entitle the Group Health Plan to withhold Benefits due the Participant under the Plan of Benefits document. Failure to reimburse the Group Health Plan as required will entitle the Group Health Plan to deny future Benefit payments for all Participants under this policy until the subrogation/reimbursement amount has been paid in full.

It is further agreed that the Participant will sign a written agreement to repay the Group Health Plan in full out of any money that the Participant receives from a negligent person or organization. If the Participant fails to sign such an agreement, the Group Health Plan reserves the right to withhold payment of the Participant's claims, which relate to the negligence of another person or organization, until such time as the Participant signs the agreement to repay.

WORKERS' COMPENSATION PROVISION

This policy does not provide benefits for diagnosis, treatment or other service for any injury or illness that is sustained by a Participant that arises out of, in connection with, or as the result of any work for wage or profit when coverage under any Workers' Compensation Act or similar law is required or is otherwise available for the Participant. Benefits will not be provided under this Plan if coverage under the Workers' Compensation Act or similar law would have been available to the Participant but the Participant elects exemption from available Workers' Compensation coverage; waives entitlement to Workers' Compensation benefits for which he/she is eligible; fails to timely file a claim for Workers' Compensation benefits; or seeks treatment for the injury or illness from a provider that is not authorized by the Participant's Plan Sponsor.

If the Group Health Plan, or its designee, including PAI (hereinafter referred to as "the Plan") pays Benefits for an injury or illness and the Plan determines the Participant also received Workers' Compensation benefits by means of a settlement, judgment, or other payment for the same injury or illness, Participant shall reimburse the Plan in full all Benefits paid by the Plan relating to the injury or illness.

The Plan's right of recovery will be applied even if: the Workers' Compensation benefits are in dispute or are made by means of a compromised, doubtful and disputed, clincher or other settlement; no final determination is made that the injury or illness was sustained in the course of or resulted from the Participant's employment; the amount of Workers' Compensation benefits due to medical or health care is not agreed upon or defined by the Participant or the Workers' Compensation carrier; or the medical or health care benefits are specifically excluded from the Workers' Compensation settlement or compromise.

As a condition of receiving Benefits under this Plan of Benefits, the Participant agrees to notify the Plan of any Workers' Compensation claim he/she may make and agrees to reimburse the Plan as described herein. The Participant shall not do anything to hinder the Plan's right of recovery. The Participant shall cooperate with the Plan, execute all documents, and do all things necessary to protect and secure the Plan's right of recovery, including assert a claim or lawsuit against the Workers' Compensation carrier or any other insurance coverage to which the Participant may be entitled. Failure to cooperate with the Plan will entitle the Plan to withhold Benefits due the Participant under this Plan of Benefits. Failure to reimburse the Plan as required under this Section will entitle the Plan to invoke the Workers' Compensation Exclusion and deny payment for all claims relating to the injury or illness and/or deny future Benefit payments for any such Participant until the reimbursement amount has been paid in full.

COORDINATION OF BENEFITS

Coordination of benefits rules apply when a Participant is covered by this Plan of Benefits and also covered by any other Plan or Plans. When more than one coverage exists, one Plan normally pays its benefits in full and the other Plan pays a reduced benefit. This Plan of Benefits will always pay either its Benefits in full or a reduced amount that, when added to the benefits payable by the other Plan or Plans, will not exceed 100% of Allowed Amounts. Only the amount paid by the Plan of Benefits will be included for purposes of determining the maximums in the Schedule of Benefits. Through the coordination of benefits, a Participant or Dependent will not receive more than the Allowed Amounts for a loss.

The coordination of benefits provision applies whether or not a claim is filed under the other Plan or Plans. The Participant agrees to provide authorization to this Plan of Benefits to obtain information as to benefits or services available from any other Plan or Plans, or to recover overpayments. All Benefits contained in the Plan of Benefits are subject to this provision.

When this Plan of Benefits is primary, Benefits are determined before those of the other Plan. The benefits of the other Plan are not considered. When this Plan of Benefits is secondary, Benefits are determined after those of the other Plan. Benefits may be reduced because of the other Plan's benefits. When there are more than two Plans, this Plan of Benefits may be primary as to one and may be secondary as to another.

ORDER OF DETERMINATION

If a Participant covered hereunder is also covered for comparable benefits or services under another Plan that is the Primary Plan, Benefits applicable under this Plan of Benefits will be reduced so that, for benefits incurred, benefits available under all Plans shall not exceed the Allowed Amounts of such benefits.

This Plan of Benefits determines its order of Benefits using the first of these that apply:

- A. General A Plan that does not coordinate with other Plans is always the Primary Plan;
- B. **Non-Dependent/Dependent** The benefits of the Plan that covers the person as an Employee (other than a Dependent) is the Primary Plan; the Plan that covers the person as a Dependent is the Secondary Plan;
- C. **Dependent Child/Parents Not Separated or Divorced** Except as stated in (D) below, when this Plan of Benefits and another Plan cover the same Child as a Dependent of different parents:
 - 1. The Primary Plan is the Plan of the parent whose birthday (month and day) falls earlier in the year. The Secondary Plan is the Plan of the parent whose birthday falls later in the year; but
 - 2. If both parents have the same birthday, the benefits of the Plan that covered the parent the longer time is the Primary Plan; the Plan that covered the parent the shorter time is the Secondary Plan;
 - 3. If the other Plan does not have the birthday rule, but has the gender rule and if, as a result, the Plans do not agree on the order of benefits, the rule in the other Plan will determine the order of benefits.
- D. **Dependent Child/Separated or Divorced Parents** If two or more Plans cover a person as a Dependent Child of divorced or separated parents, benefits for the Child are determined in this order:
 - 1. First, the Plan of the parent with custody of the Child;
 - 2. Then, the Plan of the spouse of the parent with custody;
 - 3. Finally, the Plan of the parent without custody of the Child.

Nevertheless, if the specific terms of a court decree state that one parent is responsible for the health care expenses of the Child, then that parent's Plan is the Primary Plan. If a court decree exists stating that the parents shall share joint custody, without stating that one of the parents is financially responsible for the health care of the Child, the order of liability will be determined according to the rules for Dependent Children whose parents are not separated or divorced. Anyone who legally adopts the Child will assume natural parent status.

E. **Active/Inactive Employee** - The Primary Plan is the Plan that covers the person as an Employee who is neither laid off nor retired (or as that Employee's Dependent). The Secondary Plan is the Plan that covers that person as

a laid off or retired Employee (or as that Employee's Dependent). If the other Plan does not have this rule, and if, as result the Plans do not agree on the order of benefits, this rule does not apply.

- F. Longer/Shorter Length of Coverage If none of the above rules determines the order of benefits, the Primary Plan is the Plan that covered an Employee longer. The Secondary Plan is the Plan that covered that person the shorter time.
- G. In the case of a Plan that contains order of benefit determination rules that declare that Plan to be excess to or always secondary to all other Plans, this Plan of Benefits will coordinate benefits as:
 - 1. If this Plan of Benefits is Primary, it will pay or provide Benefits on a Primary basis;
 - 2. If this Plan of Benefits is secondary, it will pay or provide Benefits first, but the amount of Benefits payable will be determined as if this Plan of Benefits were the Secondary Plan. The liability of this Plan of Benefits will be limited to such payment;
 - 3. If the Plan does not furnish the information needed by this Plan of Benefits to determine Benefits within a reasonable time after such information is requested, this Plan of Benefits shall assume that the benefits of the other Plan are the same as those provided under this Plan of Benefits, and shall pay Benefits accordingly. When information becomes available as to the actual benefits of the other Plan, any Benefit payment made under this Plan of Benefits will be adjusted accordingly.

H. Right To Coordination of Benefits Information

The Plan Administrator and PAI have the right:

- 1. To obtain or share information with any insurance company or other organization regarding coordination of benefits without the claimant's consent;
- 2. To require that the claimant provide the Plan Administrator with information on such other Plans so that this provision may be implemented;
- 3. To pay more than the amount due under this Plan of Benefits to an insurer or other organization if this is necessary, in the Plan Administrator or PAI's opinion, to satisfy the terms of this provision.

I. Facility of Payment

Whenever payments that should have been made under this Plan of Benefits in accordance with this provision have been made under any other Plan or Plans, the Plan Administrator will have the right, exercisable alone and in its sole discretion, to pay to any insurance company or other organizations or person making such other payments any amount it will determine in order to satisfy the intent of this provision, and amount so paid will be deemed to be Benefits paid under this Plan of Benefits and to the extent of such payment, the Plan Administrator will be fully discharged from liability under this Plan of Benefits. The Benefits that are payable will be charged against any applicable Maximum Payment or Benefit of this Plan of Benefits rather than the amount payable in the absence of this provision.

J. Medicare

Individuals Age 65 or Older

If you are a Participant and are age 65 or older, this Plan is the primary payer. Medicare will be the secondary payer.

If you are a retiree and are age 65 or older and are eligible to participate in this Plan, Medicare will be the primary payer and this Plan will pay secondary.

If you are not a Participant and are age 65 or older, Medicare will be your only medical coverage.

Disabled Participants*

If you are a Participant who is disabled, this Plan is the primary payer and Medicare is the secondary payer.

*This applies for Plans with 100 or more employees. (If the Plan has less than 100 employees, Medicare is primary for disabled individuals).

End-Stage Renal Disease

If you have End-Stage Renal Disease and are a Participant, this Plan is the primary payer and Medicare is the secondary payer for the first 30 months of eligibility or entitlement to Medicare. After 30 months, Medicare will be the primary payer, and this Plan will be the secondary payer.

COBRA - Age 65 or Older or Disabled

If you are age 65 or older or disabled, and covered by Medicare and COBRA, Medicare will be the primary payer and the COBRA coverage will pay secondary.

Coordination:

When Medicare is primary and the Plan is secondary, Medicare (Parts A and B) will be considered a Plan for the purposes of coordination of benefits. The Plan will coordinate benefits with Medicare whether or not the Participant or their Dependents is/are actually receiving Medicare benefits.

ERISA RIGHTS

As a Participant in this Group Health Plan, you are entitled to certain rights and protections under the Employee Retirement Income Security Act of 1974 ("ERISA") provided the Plan Sponsor is subject to ERISA regulations. ERISA provides that all Participants shall be entitled to:

Receive Information about Your Plan and Benefits

Examine, without charge, at the Plan Administrator's office and at other specified locations, such as work sites and union halls, all documents governing the Group Health Plan, including insurance contracts and collective bargaining agreements, and a copy of the latest annual report (Form 5500 Series) filed by the Plan with the U.S. Department of Labor and available at the Public Disclosure Room of the Employee Benefits Security Administration ("EBSA").

Obtain, upon written request to the Plan Administrator, copies of documents governing the operation of the Group Health Plan, including insurance contracts and collective bargaining agreements, and copies of the latest annual report (Form 5500 Series) and updated summary Plan description. The Plan Administrator may assess a reasonable charge for the copies.

Receive, upon request, a summary of the Group Health Plan's annual financial report. The Plan Administrator is required by law to furnish each Participant with a copy of this summary annual report.

Continue Group Health Plan Coverage

Continue health care coverage for yourself and your Dependents if there is a loss of coverage under the Group Health Plan as a result of a Qualifying Event. You or your Dependents may have to pay for such continuation coverage. You should review the documents governing COBRA continuation coverage rights.

Prudent Actions by Plan Fiduciaries

In addition to creating rights for Participants, ERISA imposes duties upon the people who are responsible for the operation of an employee welfare benefit plan. The people who administer an employee welfare benefit plan are called "fiduciaries" and have a duty to do so prudently and in the interest of the Participants. The Plan Sponsor is the fiduciary of the Group Health Plan.

Enforce Your Rights

If your claim for a Benefit is denied or ignored, in whole or in part, you have a right to know why this was done, to obtain copies of documents relating to the decision without charge, and to appeal any denial, all within certain time schedules.

Under ERISA, there are steps you can take to enforce the above rights. For instance, if you request a copy of Plan documents or the latest annual report from the Plan and do not receive them within thirty (30) days, you may file suit in federal court. In such case, the court may require the Plan Administrator to provide the materials and pay you up to \$110 a day until you receive the materials, unless the materials were not sent because of reasons beyond the control of the Plan Administrator. If you have a claim for Benefits that is denied or ignored, in whole or in part, you may file suit in state or federal court. In addition, if you disagree with the Plan Administrator's decision or lack thereof concerning the qualified status of a domestic relations order or a Medical Child Support Order, you may file suit in federal court. If Plan fiduciaries misuse the Plan's money, or if you are discriminated against for asserting your rights, you may seek assistance from the U.S Department of Labor, or you may file suit in a federal court. The court will decide who should pay court costs and legal fees. If you are successful, the court may order the person you have sued to pay these costs and fees. If you lose, the court may order you to pay these costs and fees, for example, if it finds your claim is frivolous.

No one, including your Plan Sponsor, your union, or any other person, may fire you or otherwise discriminate against you in any way to prevent you from obtaining a Benefit or exercising your rights under ERISA.

Assistance with Your Questions

If you have any questions about the Group Health Plan, you should contact the Plan Administrator. If you have any questions about this statement or about your rights under ERISA, or if you need assistance in obtaining documents from the Plan Administrator, you should contact the nearest office of the Employee Benefits Security Administration, U.S. Department of Labor, listed in the telephone directory or the Division of Technical Assistance and Inquiries, Employee Benefits Security Administration, U.S. Department of Labor, 200 Constitution Avenue N.W., Washington, D.C. 20210. You may also obtain certain publications about your rights and responsibilities under ERISA by calling the publications hotline of the Employee Benefits Security Administration.

DISCLOSURE OF PROTECTED HEALTH INFORMATION TO PLAN SPONSOR

The Group Health Plan will disclose (or require PAI to disclose) Participant's PHI to the Plan Sponsor only to permit the Plan Sponsor to carry out Plan administration functions for the Group Health Plan not inconsistent with the requirements of HIPAA. Any disclosure to and use by the Plan Sponsor will be subject to and consistent with the provisions of the sections below.

- 1. Disclosure of Protected Health Information to Plan Sponsor.
 - a. The Group Health Plan and any health insurance issuer or business associate servicing the Group Health Plan will disclose PHI to the Plan Sponsor only to permit the Plan Sponsor to carry out Plan administration functions for the Group Health Plan not inconsistent with the requirements of the HIPAA and its implementing regulations, as amended. Any disclosure to and use by the Plan Sponsor of PHI will be subject to and consistent with the provisions of paragraphs 2 and 3 of this section.
 - b. Neither the Group Health Plan nor any health insurance issuer or business associate servicing the Plan of Benefits will disclose Participant's PHI to the Plan Sponsor unless the disclosures are explained in the Notice of Privacy Practices distributed to the Participants.
 - c. Neither the Group Health Plan nor any health insurance issuer or business associate servicing the Plan of Benefits will disclose Participant's PHI to the Plan Sponsor for the purpose of employment-related actions or decisions or in connection with any other benefit or employee benefit plan of the Plan Sponsor.
- 2. Restrictions on Plan Sponsor's Use and Disclosure of Protected Health Information.
 - a. The Plan Sponsor will neither use nor further disclose Participant's PHI, except as permitted or required by the Plan documents, as amended, or required by law.
 - b. The Plan Sponsor will ensure that any agent, including any subcontractor, to whom it provides Participant's PHI, agrees to the restrictions and conditions of the Plan of Benefits, with respect to PHI.
 - c. The Plan Sponsor will not use or disclose Participant PHI for employment-related actions or decisions or in connection with any other benefit or employee benefit plan of the Plan Sponsor.
 - d. The Plan Sponsor will report to the Group Health Plan any use or disclosure of Participant PHI that is inconsistent with the uses and disclosures allowed under this section promptly upon learning of such inconsistent use or disclosure.
 - e. The Plan Sponsor will make PHI available to the Participant who is the subject of the information in accordance with HIPAA.
 - f. The Plan Sponsor will make PHI available for amendment, and will on notice amend Participant PHI, in accordance with HIPAA.
 - g. The Plan Sponsor will track disclosures it may make of Participant PHI so that it can make available the information required for the Group Health Plan to provide an accounting of disclosures in accordance with HIPAA.
 - h. The Plan Sponsor will make available its internal practices, books, and records, relating to its use and disclosure of Participants' PHI, to the Group Health Plan and to the U.S. Department of Health and Human Services to determine compliance with HIPAA.
 - i. The Plan Sponsor will, if feasible, return or destroy all Participant PHI, in whatever form or medium (including in any electronic medium under the Plan Sponsor's custody or control), received from the Group Health Plan, including all copies of and any data or compilations derived from and allowing identification of any Participant who is the subject of the PHI, when the Participants' PHI is no longer needed for the Plan administration functions for which the disclosure was made. If it is not feasible to return or destroy all Participant PHI, the Plan Sponsor will limit the use or disclosure of any Participant PHI it cannot feasibly return or destroy to those purposes that make the return or destruction of the information infeasible.

- 3. Adequate Separation Between the Plan Sponsor and the Group Health Plan.
 - a. Certain classes of employees or other workforce members under the control of the Plan Sponsor may be given access to Participant PHI received from the Group Health Plan or business associate servicing the Group Health Plan:
 - b. These employees will have access to PHI only to perform the Plan administration functions that the Plan Sponsor provides for the Group Health Plan.
 - c. These employees will be subject to disciplinary action and sanctions, including termination of employment or affiliation with the Plan Sponsor, for any use or disclosure of Participant PHI in breach or violation of or noncompliance with the provisions of this section of the Plan of Benefits. The Plan Sponsor will promptly report such breach, violation or noncompliance to the Group Health Plan, and will cooperate with the Group Health Plan to correct the breach, violation or noncompliance, to impose appropriate disciplinary action or sanctions on each employee or other workforce member causing the breach, violation or noncompliance, and to mitigate any deleterious effect of the breach, violation or noncompliance on any Participant, the privacy of whose PHI may have been compromised by the breach, violation or noncompliance.
 - d. Plan Sponsor shall ensure that the separation required by the above provisions will be supported by reasonable and appropriate security measures.
- 4. Plan Sponsor Obligations to the security of Electronic Protected Health Information ("ePHI"):

Where ePHI will be created, received, maintained or transmitted to or by the Plan Sponsor on behalf of the Group Health Plan, the Plan Sponsor shall reasonably safeguard the ePHI as follows:

- a. Plan Sponsor will implement administrative, physical and technical safeguards that reasonably and appropriately protect the confidentiality, integrity and availability of the ePHI that the Plan Sponsor creates, receives, maintains or transmits on behalf of the Group Health Plan. Plan Sponsor will ensure that any agent, including a subcontractor, to whom it provides ePHI agrees to implement reasonable and appropriate security measures to protect this information;
- b. The Plan Sponsor shall report any security incident of which it becomes aware to the Group Health Plan as provided below.
 - i. In determining how and how often Plan Sponsor shall report security incidents to Group Health Plan, both Plan Sponsor and Group Health Plan agree that unsuccessful attempts at unauthorized access or system interference occur frequently and that there is no significant benefit for data security from requiring the documentation and reporting of such unsuccessful intrusion attempts. In addition, both parties agree that the cost of documenting and reporting such unsuccessful attempts as they occur outweigh any potential benefit gained from reporting them. Consequently, both Plan Sponsor and Group Health Plan agree that this Agreement shall constitute the documentation, notice and written report of any such unsuccessful attempts at unauthorized access or system interference as required above and by 45 C.F.R. Part 164, Subpart C, and that no further notice or report of such attempts will be required. By way of example (and not limitation in any way), the Parties consider these to be illustrative (but not exhaustive) of unsuccessful security incidents when they do not result in unauthorized access, use, disclosure, modification, or destruction of ePHI or interference with an information system:
 - Pings on a Party's firewall,
 - Port scans,
 - Attempts to log on to a system or enter a database with an invalid password or username,
 - Denial-of-service attacks that do not result in a server being taken off-line, and
 - Malware (e.g., worms, viruses)

ii. Plan Sponsor shall, however, separately report to Group Health Plan (i) any successful unauthorized access, use, disclosure, modification, or destruction of the Group Health Plan's ePHI of which Plan Sponsor becomes aware if such security incident either (a) results in a breach of confidentiality; (b) results in a breach of integrity but only if such breach results in a significant, unauthorized alteration or destruction of Group Health Plan's ePHI; or (c) results in a breach of availability of Group Health Plan's ePHI, but only if said breach results in a significant interruption to normal business operations. Such reports will be provided in writing within ten (10) business days after Plan Sponsor becomes aware of the impact of such security incident upon Group Health Plan's ePHI.

GENERAL INFORMATION

Whereas Plan Sponsor establishes this Group Health Plan and the applicable Benefits, rights and privileges that shall pertain to participating employees, hereinafter referred to as "Employees" and the eligible Dependents of such Employees, as herein defined, for which Benefits are provided through a fund established by the Plan Sponsor and hereinafter referred to as the "Plan of Benefits":

ADMINISTRATIVE SERVICES ONLY

PAI provides administrative claims payment services only and does not assume any financial risk or obligation with respect to claims. The Group Health Plan is a self-funded health Plan, and the Plan Sponsor assumes all financial risk and obligation with respect to claims.

CLERICAL ERRORS

Clerical errors by PAI or the Plan Sponsor will not cause a denial of Benefits that should otherwise have been granted, nor will clerical errors extend Benefits that should otherwise have ended.

GOVERNING LAW

The Group Health Plan may be governed by and subject to ERISA and any other applicable federal law. If ERISA or another federal law does not apply, the Group Health Plan is governed by and subject to the laws of the State of South Carolina. If federal law conflicts with any state law, then such federal law shall govern. If any provision of the Group Health Plan conflicts with such law, the Group Health Plan shall automatically be amended solely as required to comply with such state or federal law.

IDENTIFICATION CARD

A Participant must present their Identification Card prior to receiving Benefits.

Having an Identification Card creates no right to Benefits or other services. To be entitled to Benefits, the cardholder must be a Participant whose Premium has been paid. Any person receiving Covered Expenses to which the person is not entitled will be responsible for the charges.

INFORMATION AND RECORDS

PAI and the Plan Sponsor are entitled to obtain such medical and Hospital records as may reasonably be required from any Provider incident to the treatment, payment and health-care operations for the administration of the Benefits hereunder and the attending Physician's certification as to the Medical Necessity for care or treatment.

LEGAL ACTIONS

No action at law or in equity can be brought under the Group Health Plan until such Participant has exhausted the administrative process (including the exhaustion of all appeals) as described in this booklet. No such action may be brought after the expiration of any applicable period prescribed by law.

MISSTATEMENT OF AGE

If age is a factor in determining eligibility or amount of coverage and there has been a misstatement of age, the coverage or amounts of Benefits, or both, for which the person is covered shall be adjusted in accordance with the covered individual's true age. Any such misstatement of age shall neither continue coverage otherwise validly terminated, nor terminate coverage otherwise validly in force. Contributions and Benefits will be adjusted on the contribution due date next following the date of the discovery of such misstatement.

NEGLIGENCE OR MALPRACTICE

PAI and the Plan Sponsor do not practice medicine. Any medical treatment, service or Medical Supplies rendered to or supplied to any Participant by a Provider is rendered or supplied by such Provider and not by PAI or the Plan Sponsor. PAI and the Plan Sponsor are not liable for any improper or negligent act, inaction or act of malfeasance of any Provider in rendering such medical treatment, service, Medical Supplies or medication.

NOTICES

Except as otherwise provided in this Plan of Benefits, any notice under the Group Health Plan may be given by United States mail, postage paid and addressed:

1. To PAI:

Planned Administrators, Inc. Post Office Box 6927 Columbia, South Carolina 29260

- 2. To a Participant: To the last known name and address listed for the Employee on the membership application. Participants are responsible for notifying PAI of any name or address changes within thirty-one (31) days of the change.
- 3. To the Plan Sponsor: To the name and address last given to PAI. The Plan Sponsor is responsible for notifying PAI and Participants of any name or address change within thirty-one (31) days of the change.

NO WAIVER OF RIGHTS

On occasion, PAI (on behalf of the Group Health Plan) or the Plan Sponsor may, at their discretion, choose not to enforce all of the terms and conditions of this Plan of Benefits. Such a decision does not mean the Group Health Plan or the Plan Sponsor waives or gives up any rights under this Plan of Benefits in the future.

OTHER INSURANCE

Each Participant must provide the Group Health Plan (and its designee, including PAI) and the Plan Sponsor with information regarding all other Health Insurance Coverage to which such Participant is entitled.

PAYMENT OF CLAIMS

Except for the Participant's Provider, a Participant is expressly prohibited from assigning any right to payment of Covered Expenses or any payment related to Benefits. The Group Health Plan may pay Covered Expenses directly to the Employee or to the Non-Participating Provider upon receipt of due proof of loss for services provided by a Non-Participating Provider. Where a Participant has received Benefits from a Participating Provider or Contracting Provider, the Group Health Plan will pay Covered Expenses directly to such Participating Provider or Contracting Provider.

PHYSICAL EXAMINATION

The Group Health Plan has the right to examine, at their own expense, a Participant whose injury or sickness is the basis of a claim (whether Pre-Service, Post-Service, Concurrent or Urgent Care). Such physical examination may be made as often as the Group Health Plan (through its designee, including PAI) may reasonably require while such claim for Benefits or request for Preauthorization is pending.

PLAN AMENDMENTS

Upon thirty (30) days prior written notice, the Plan Sponsor may unilaterally amend the Group Health Plan. Increases in the Benefits provided or decreases in the Premium are effective without such prior notice. Notice of an amendment will be effective when addressed to the Plan Sponsor. PAI has no responsibility to provide individual notices to each Participant when an amendment to the Group Health Plan has been made.

PLAN IS NOT A CONTRACT

This Plan of Benefits constitutes the entire Group Health Plan. The Plan of Benefits will not be deemed to constitute a contract of employment or give any employee of the Plan Sponsor the right to be retained in the service of the Plan Sponsor or to interfere with the right of the Plan Sponsor to discharge or otherwise terminate the employment of any employee.

PLAN INTERPRETATION

The Plan Administrator has full discretionary authority to interpret and apply all Plan of Benefits provisions, including, but not limited to, all issues concerning eligibility and determination of Benefits. The Plan Administrator may contract with an independent administrative firm to process claims, maintain Group Health Plan data, and perform other Group Health Plan-connected services; however, final authority to construe and apply the provisions

of the Plan of Benefits rests exclusively with the Plan Administrator. Decisions of the Plan Administrator, made in good faith, shall be final and binding.

REPLACEMENT COVERAGE

If the Group Health Plan replaced the Plan Sponsor's prior Plan, all eligible persons who were validly covered under that Plan on its termination date will be covered on the Plan of Benefits Effective Date of the Group Health Plan, provided such persons are enrolled for coverage as stated in the Eligibility for Coverage Section.

TERMINATION OF PLAN

The Plan Administrator reserves the right at any time to terminate the Group Health Plan by a written instrument to that effect. All previous contributions by the Plan Administrator shall continue to be issued for the purpose of paying Benefits under the provisions of this Plan of Benefits with respect to claims arising before such termination, or shall be used for the purpose of providing similar health Benefits to covered Employees, until all contributions are exhausted.

ADMINISTRATIVE INFORMATION

TYPE OF ADMINISTRATION

The Plan is a self-funded group health and disability Plan and the administration is provided through a Third Party Claims Administrator. The funding for the benefits is derived from the funds of the Employer and contributions made by covered Employees. The Plan is not insured.

PLAN NAME

Oconee County Employee Health Plan

PLAN NUMBER: 501-9030512

TAX ID NUMBER: 57-6000391

PLAN EFFECTIVE DATE: 5/1/2018

PLAN YEAR ENDS: April 30

EMPLOYER INFORMATION

Oconee County 415 South Pine Street Walhalla, SC 29691 864-638-4244

PLAN ADMINISTRATOR

Oconee County 415 South Pine Street Walhalla, SC 29691 864-638-4244

NAMED FIDUCIARY

Oconee County 415 South Pine Street Walhalla, SC 29691 864-638-4244

AGENT FOR SERVICE OF LEGAL PROCESS

Oconee County 415 South Pine Street Walhalla, SC 29691 864-638-4244

CLAIMS ADMINISTRATOR

Planned Administrators, Inc. P.O. Box 6927 Columbia, SC 29260 800-768-4375 www.paisc.com

DEFINITIONS

Capitalized terms that are used in this Plan of Benefits shall have these defined meanings:

Active Employee: an Employee who is on the regular payroll of the Plan Sponsor and who has begun to perform the duties of his/her job with the Plan Sponsor on a full-time or part-time basis.

Actively at Work: a permanent, full-time employee who works at least the minimum number of hours per week and the minimum number of weeks per year (each as set forth in the ELIGIBILITY section) and who is not absent from work during the initial enrollment period because of a leave of absence or temporary layoff. An absence during the initial enrollment period due to a Health Status Related Factor will not keep an employee from qualifying for Actively at Work status.

Admission: the period of time between a Participant's entry as a registered bed-patient into a Hospital or Skilled Nursing Facility and the time the Participant leaves or is discharged.

Adverse Benefit Determination: any denial, reduction or termination of, or failure to provide or make (in whole or in part) payment for a claim for Benefits, including any such denial, reduction, termination, or failure to provide or make payment that is based on a determination of a Participant's or beneficiary's eligibility to participate in a Plan, and including a denial, reduction or termination of, or failure to provide or make payment (in whole or in part) for a Benefit that results from the application of any utilization review as well as a failure to cover an item or service for which Benefits are otherwise provided because it is determined to be Experimental or Investigational or not Medically Necessary or appropriate.

Allowed Amount: the amount the Plan Sponsor agrees to pay a Participating Provider or Non-Participating Provider as payment in full for a service, procedure, supply or equipment. For a Non-Participating Provider, (i) the Allowed Amount shall not exceed the Maximum Payment and (ii) in addition to the Member's liability for deductibles, Copays and/or coinsurance, the Participant may be balance billed by the Non-Participating Provider for any difference between the Allowed Amount and the billed charges.

Ambulatory Surgical Center: a licensed facility that:

- 1. has permanent facilities equipped and operated primarily for the purpose of performing surgical procedures on an outpatient basis;
- 2. has continuous Physician services and registered professional nursing service whenever a patient is in the facility;
- 3. does not provide accommodations for patients to stay overnight;
- 4. is not, other than incidentally, a facility used as an office or clinic for the private practice of a Physician or oral surgeon.

Ambulatory Surgical Center includes an endoscopy center.

Benefit Year: the period of time set forth on the Schedule of Benefits. The initial Benefit Year may be more or less than twelve (12) months.

Benefit Year Deductible: the amount, if any, listed on the Schedule of Benefits that must be paid by the Participant each Benefit Year before the Group Health Plan will pay Covered Expenses. The Benefit Year Deductible is subtracted from the Allowed Amount before Coinsurance is calculated. Participants must refer to the Schedule of Benefits to determine if the Benefit Year Deductible applies to the Out-of-Pocket Maximum.

Benefits: medical services or Medical Supplies that are:

- 1. Medically Necessary;
- 2. Preauthorized (when required under this Plan of Benefits or the Schedule of Benefits);

- 3. Included in this Plan of Benefits;
- 4. Not limited or excluded under the terms of this Plan of Benefits.

Birthing Center: any freestanding health facility, place, professional office or institution which is not a Hospital or in a Hospital, where births occur in a home-like atmosphere. This facility must be licensed and operated in accordance with the laws pertaining to Birthing Centers in the jurisdiction where the facility is located.

Brand Name Drug: a Prescription Drug that is manufactured under a registered trade name or trademark.

Calendar Year: January 1st through December 31st of the same year.

Child: An Employee's Child, whether a natural Child, adopted Child, foster Child, stepchild, or Child for whom an Employee has custody or legal guardianship. The term "Child" also includes an Incapacitated Dependent, or a Child of a divorced or divorcing Employee who, under a Qualified Medical Child Support Order, has a right to enroll under the Group Health Plan. The term "Child" does not include the spouse of an eligible Child.

Clean Claim: one that can be processed in accordance with the terms of this document without obtaining additional information from the service Provider or third party. It is a claim which has no defect or impropriety. A defect or impropriety shall include a lack of required sustaining documentation as set forth and in accordance with this document, or a particular circumstance requiring special treatment which prevents timely payment as set forth in this document, and only as permitted by this document, from being made. A Clean Claim does not include claims under investigation for fraud and abuse or claims under review for Medical Necessity and Reasonableness, or fees under review for Usual and Customariness, or any other matter that may prevent the charge(s) from being covered expenses in accordance with the terms of this document.

Filing a Clean Claim—A Provider submits a Clean Claim by providing the required data elements on the standard claims forms, along with any attachments and additional elements or revisions to data elements, of which the Provider has knowledge. The Plan Administrator may require attachments or other information in addition to these standard forms (as noted elsewhere in this document and at other times prior to claim submittal) to ensure charges constitutes covered expenses as defined by and in accordance with the terms of this document. The paper claim form or electronic file record must include all required data elements and must be complete, legible, and accurate. A claim will not be considered to be a Clean Claim if the Plan Participant has failed to submit required forms or additional information to the Plan as well.

COBRA: The Consolidated Omnibus Budget Reconciliation Act of 1985, as amendment.

Coinsurance: the sharing of Covered Expenses between the Participant and the Group Health Plan. After the Participant's Benefit Year Deductible requirement is met, the Group Health Plan will pay the percentage of Allowed Amounts as set forth on the Schedule of Benefits. The Participant is responsible for the remaining percentage of the Allowed Amount. Coinsurance is calculated after any applicable Benefit Year Deductible or Copay is subtracted from the Allowed Amount based upon the network charge or lesser charge of the Provider.

For Prescription Drug Benefits, Coinsurance means the amount payable by the Participant, calculated as follows:

- 1. The percentage listed on the Schedule of Benefits; multiplied by
- 2. The amount listed in the Participating Provider's schedule of allowance for that item calculated at the time of sale;
- 3. Without regard to any Credit or allowance that may be received by PAI.

Concurrent Care Claim: an ongoing course of treatment to be provided over a period of time or number of treatments.

Continued Stay Review: the review that must be obtained by a Participant (or the Participant's representative) regarding an extension of an Admission to determine if an Admission for longer than the time that was originally Preauthorized is Medically Necessary (when required).

Copay: the amount specified on the Schedule of Benefits that the Participant must pay directly to the Provider each time the Participant receives Benefits.

Cosmetic Dentistry: unnecessary dental procedures ("cosmetic" dental procedures <u>may</u> be covered if necessary due to an accident while covered under this Plan).

Cosmetic Surgery: medically unnecessary surgical procedures, usually, but not limited to plastic surgery directed toward preserving beauty or correction scars, burns or disfigurements ("cosmetic" procedures <u>may</u> be covered if necessary due to a disfiguring procedure while covered under this plan.

Covered Charge(s): those Medically Necessary services or supplies that are covered under this Plan.

Covered Expenses: the amount payable by the Group Health Plan for Benefits. The amount of Covered Expenses payable for Benefits is determined as set forth in this Plan of Benefits and at the percentages set forth in the Schedule of Benefits. Covered Expenses are subject to the limitations and requirements set forth in the Plan of Benefits and on the Schedule of Benefits. Covered Expenses will not exceed the Allowed Amount.

Credit: financial credits (including rebates and/or other amounts) to PAI directly from drug manufacturers or other Providers through a Pharmacy Benefit Manager (PBM). Credits are used to help stabilize overall rates and to offset expenses and may not be payable to Plan Sponsor or Participants.

Reimbursements to a Participating Pharmacy, or discounted prices charged at Pharmacies, are not affected by these credits. Any Coinsurance that a Participant must pay for Prescription Drugs is based on the Allowed Amount at the Pharmacy and does not change due to receipt of any Credit received by PAI. Copays are not affected by any Credit.

Custodial Care: care (including room and board needed to provide that care) that is given principally for personal hygiene or for assistance in daily activities and can, according to generally accepted medical standards, be performed by persons who have no medical training. Examples of Custodial Care are help in walking and getting out of bed; assistance in bathing, dressing, feeding, or supervision over medication which could normally be self-administered.

Dependent: an individual who is:

- 1. An Employee's spouse, which is any individual who is legally married under any state law;
- 2. A Child under the age set forth in the Eligibility for Coverage section;
- 3. An Incapacitated Dependent.

Detoxification: a Hospital service providing treatment to diminish or remove from a Patient's body the toxic effects of chemical substances, such as alcohol or drugs, usually as an initial step in the treatment of a chemical-dependent person.

Discount Services: services (including discounts on services) that are not Benefits but may be offered to Participants from time to time as a result of being a Participant.

Durable Medical Equipment: equipment that:

- 1. Can stand repeated use;
- 2. Is Medically Necessary;
- 3. Is customarily used for the treatment of a Participant's illness, injury, disease or disorder;
- 4. Is appropriate for use in the home;
- 5. Is not useful to a Participant in the absence of illness or injury;
- 6. Does not include appliances that are provided solely for the Participant's comfort or convenience;
- 7. Is a standard, nonluxury item (as determined by the Group Health Plan);
- 8. Is ordered by a medical doctor, oral surgeon, podiatrist or osteopath.

Prosthetic Devices, Orthopedic Devices and Orthotic Devices are considered Durable Medical Equipment. Items such as air conditioners, dehumidifiers, whirlpool baths, and other equipment that have nontherapeutic uses are not considered Durable Medical Equipment.

Emergency Admission Review: the review that must be obtained by a Participant (or the Participant's representative) within twenty-four (24) hours of or by the end of the first working day after the commencement of an Admission to a Hospital to treat an Emergency Medical Condition.

Emergency Medical Condition: a medical condition manifesting itself by acute symptoms of sufficient severity, including severe pain, such that a prudent layperson who possesses an average knowledge of health and medicine could reasonably expect the absence of immediate medical attention to result in:

- 1. Placing the health of the Participant, or with respect to a pregnant Participant, the health of the Participant or her unborn child, in serious jeopardy;
- 2. Serious impairment to bodily functions;
- 3. Serious dysfunction of any bodily organ or part.

Employee: any employee of the Employer (also known as Plan Sponsor) who is eligible for coverage as provided in the eligibility section of this Plan of Benefits, and who is so designated to PAI by the Employer (also known as Plan Sponsor).

Employer: the entity providing this Plan of Benefits, also known as Plan Sponsor.

Employer Effective Date: the date PAI begins to provide services under this Plan of Benefits, also known as Plan Sponsor Effective Date.

Enrollment Date: the date of enrollment in the Group Health Plan or the first day of the Waiting Period for enrollment, whichever is earlier.

ERISA: The Employee Retirement income Security Act of 1974, as amended.

Experimental or Investigational: surgical procedures or medical procedures, supplies, devices or drugs that, at the time provided, or sought to be provided, are in the judgment of PAI not recognized as conforming to generally accepted medical practice, or the procedure, drug or device:

- 1. Has not received required final approval to market from appropriate government bodies;
- 2. Is one about which the peer-reviewed medical literature does not permit conclusions concerning its effect on health outcomes;
- 3. Is not demonstrated to be as beneficial as established alternatives;
- 4. Has not been demonstrated to improve net health outcomes;
- 5. Is one in which the improvement claimed is not demonstrated to be obtainable outside the experimental or investigational setting.

Excepted Benefits:

- 1. Coverage only for accident, or disability income insurance, or any combination thereof;
- 2. Coverage issued as a supplement to liability insurance;
- 3. Liability insurance, including general liability insurance and automobile liability insurance;
- 4. Workers' compensation or similar insurance;
- 5. Automobile medical payment insurance;
- 6. Credit-only insurance;
- 7. Coverage for on-site medical clinics;

8. Other similar insurance coverage specified in regulations, under which benefits for medical care are secondary or incidental to other insurance benefits.

If offered separately:

- 1. Limited scope dental or vision benefits;
- 2. Benefits for long-term care, nursing home care, Home Health Care, community-based care, or any combination thereof;
- 3. Such other similar, limited benefits as specified in regulations.

If offered as independent, non-coordinated benefits:

- 1. Coverage only for a specified disease or illness;
- 2. Hospital indemnity or other fixed indemnity insurance.

If offered as a separate insurance policy:

- 1. Medicare supplemental health insurance (as defined under Section 1882(g)(1) of the Social Security Act);
- 2. Coverage supplemental to the coverage provided under Chapter 55 of Title 10 of the United States Code;
- 3. Similar supplemental coverage under a group health Plan.

Family Unit: the covered Employee or Retiree and the family members who are covered as Dependents under the Plan.

Formulary: a list of prescription medications compiled by the third party payor of safe, effective therapeutic drugs specifically covered by this Plan.

Foster Child: an unmarried child under the limiting age shown in the Eligibility for Coverage section of this Plan for whom a covered Employee has assumed a legal obligation. All of these conditions must be met:

- 1. the child is being raised as the covered Employee's;
- 2. the child depends on the covered Employee for primary support;
- 3. the child lives in the home of the covered Employee;
- 4. the covered Employee may legally claim the child as a federal income tax deduction.

A covered Foster Child is <u>not</u> a child temporarily living in the covered Employee's home; one placed in the covered Employee's home by a social service agency which retains control of the child; or whose natural parent(s) may exercise or share parental responsibility and control.

Generic Drug: a Prescription Drug that has a chemical structure that is identical to and has the same bioequivalence as a Brand Name Drug but is not manufactured under a registered brand name or trademark or sold under a brand name. The Pharmacy Benefit Manager has the discretion to determine if a Prescription Drug is a Generic Drug.

Genetic Information: information about genes, gene products (messenger RNA and transplanted protein) or genetic characteristics derived from a Participant or family member of the Participant. Genetic Information includes information regarding carrier status and information derived from laboratory tests that identify mutations in specific genes or chromosomes, physical medical examinations, family histories, and direct analysis of genes or chromosomes. However, Genetic Information shall not include routine physical measurements, chemical, blood, and urine analyses unless conducted to diagnose a genetic characteristic; tests for abuse of drugs; and tests for the presence of human immunodeficiency virus.

Grace Period: a period of time as determined by the Plan Sponsor that allows for the Participant to pay any Premium due.

Group Health Plan: an employee welfare benefit plan adopted by the Plan Sponsor to the extent that such Plan provides health benefits to employees or their dependents, as defined under the terms of such Group Health Plan, directly or through insurance, reimbursement or otherwise. This Plan of Benefits is a Group Health Plan.

Health Insurance Coverage: benefits consisting of medical care (provided directly, through insurance or reimbursement, or otherwise) under any Hospital or medical service policy or certificate, Hospital or medical service Plan contract, or health maintenance organization contract offered by a health insurance issuer. Health Insurance Coverage includes group health insurance coverage, individual health insurance coverage, and short-term, limited-duration insurance.

Health Status Related Factor: information about a Participant's health, including health status, medical conditions (including both physical and mental illnesses), claims experience, receipt of health care, medical history, Genetic Information, evidence of insurability (including conditions arising out of acts of domestic violence), or disability.

HIPAA: the Health Insurance Portability and Accountability Act of 1996, as amended.

Home Health Care Agency: an agency or organization licensed by the appropriate state regulatory agency to provide Home Health Care.

Home Health Care Plan: must meet these tests: it must be a formal written plan made by the patient's attending Physician which is reviewed at least every 30 days; it must sate the diagnosis; it must certify that the Home Health Care is in place of Hospital confinement; and it must specify the type and extent of Home Health Care required for the treatment of the patient.

Home Health Care Services and Supplies: part-time or intermittent nursing care, health aide services, or physical, occupational, or speech therapy provided or supervised by a Home Health Agency and provided to a homebound Participant in such Participant's private residence.

Hospice Agency: an organization where its main function is to provide Hospice Care Services and Supplies and it is licensed by the state in which it is located, if licensing is required.

Hospice Care Plan: a plan of terminal patient care that is established and conducted by a Hospice Agency and supervised by a Physician.

Hospice Care Services and Supplies: those provided through a Hospice Agency and under a Hospice Care Plan and include inpatient care in a Hospice Unit or other licensed facility, home care, and family counseling during the bereavement period.

Hospice Unit: a facility or separate Hospital Unit that provides treatment under a Hospice Care Plan and admits at least two unrelated persons who are expected to die within six months.

Hospital: a short-term, acute-care facility licensed as a hospital by the state in which it operates. A Hospital is engaged primarily in providing medical, surgical, or acute behavioral health diagnosis and treatment of injured or sick persons, by or under the supervision of a staff of licensed Physicians, and continuous twenty-four (24) hour-aday services by licensed, registered, graduate nurses physically present and on duty. The term Hospital does not include Long Term Acute Care Hospitals, chronic care institutions or facilities that principally provide custodial, rehabilitative or long-term care, whether or not such institutions or facilities are affiliated with or are part of a Hospital. A Hospital may participate in a teaching program. This means medical students, interns, or residents participating in a teaching program may treat Participants.

Identification Card: the card issued by PAI to a Participant that contains the Participant's identification number.

Incapacitated Child: A covered Dependent Child who reaches the limiting age and is Totally Disabled, incapable of self-sustaining employment by reason of mental or physical handicap, primarily dependent upon the covered Employee for support and maintenance and unmarried. The Plan Administrator may require, at reasonable intervals during the two years following the Dependent's reaching the limiting age, subsequent proof of the child's Total Disability and dependency.

After such two-year period, the Plan Administrator may require subsequent proof not more than once each year. The Plan Administrator reserves the right to have such Dependent examined by a Physician of the Plan Administrator's choice, at the Plan's expense, to determine the existence of such incapacity.

Independent Review Organization: An external review organization approved by the South Carolina Department of Insurance and accredited by a nationally recognized private accrediting organization, and not affiliated with the health carrier.

Illness: a bodily disorder, disease, physical sickness or Mental Disorder. Illness includes Pregnancy, childbirth, miscarriage or complications of Pregnancy.

Injury: an accidental physical Injury to the body caused by unexpected means.

Intensive Care Unit: a separate, clearly designated service area which is maintained within a Hospital solely for the care and treatment of patients who are critically ill. This also includes what is referred to as a "coronary care unit" or an "acute care unit". It has: facilities for special nursing care not available in regular rooms and wards of the Hospital; special lifesaving equipment which is immediately available at all times; at least two beds for the accommodation of the critically ill; and at least one registered nurse (R.N.) in continuous and constant attendance 24 hours a day.

Late Enrollee: an Employee who enrolls under this Group Health Plan other than during:

- 1. The first period in which the Employee or Dependent is eligible to enroll if such initial enrollment period is a period of at least thirty (30) days;
- 2. A Special Enrollment period (as set forth in the Eligibility for Coverage section).

Legal Guardian: a person recognized by a court of law as having the duty of taking care of the person and managing the property and rights of a minor child.

Lifetime: a word that appears in this Plan in reference to benefit maximums and limitations. Lifetime is understood to mean while covered under this Plan. Under no circumstances does Lifetime mean during the lifetime of a Participant.

Mail Service Pharmacy: a Pharmacy maintained by the Pharmacy Benefit Manager that fills prescriptions and sends Prescription Drugs by mail.

Maternity Management Program: the voluntary program offered by the Group Health Plan to Participants who are pregnant.

Maximum Allowable Charge: is the lesser of:

- The Usual and Customary amount,
- The allowable charge specified under the terms of the Plan,
- The negotiated rate established in a contractually arrangement with a provider, or
- The actual billed charges for the covered services.

In the event a PPO network provider is utilized, the network scheduled allowance <u>may</u> be utilized in lieu of the Usual and Customary charge. This does not, however, remove the Plan Administrator's discretionary authority to decide whether a charge should be subject to Usual and Customary guidelines, regardless of the network schedule allowance. The Plan Administrator also retains the discretionary authority to decide if a charge is a Medically Necessary and Reasonable service.

The Maximum Allowable Charge will not include any identifiable billing mistakes including, but not limited to, upcoding, duplicate charges, and charges for services not performed.

Maximum Payment: the maximum amount the Group Health Plan will pay for a particular Benefit. The Maximum Payment will not be affected by any Credit. The Maximum Payment will be one of these:

- 1. The actual charge submitted to the Plan Supervisor for the service, procedure, supply or equipment by a Provider;
- 2. An amount based upon the reimbursement rates established by the Plan Sponsor in its Benefits Checklist;

- 3. An amount that has been agreed upon in writing by a Provider and the network used by the Plan Sponsor based upon factors including but not limited to, (i) governmental reimbursement rates applicable to the service, procedure, supply or equipment, or (ii) reimbursement for a comparable or similar service, procedure, supply or equipment, taking into consideration the degree of skill, time and complexity involved, geographic location and the circumstances giving rise to the need for the service, procedure, supply or equipment;
- 4. The lowest amount of reimbursement allowed for the same or similar services, procedure, supply or equipment when provided by a Participating Provider.

Medical Care Facility: a Hospital, a facility that treats one or more specific ailments or any type of Skilled Nursing Facility.

Medical Child Support Order: any judgment, decree or order (including an approved settlement agreement) issued by a court of competent jurisdiction or a national medical support notice issued by the applicable state agency that:

- 1. Provides child support with respect to a child or provides for health benefit coverage to a child, is made pursuant to a state domestic relations law (including a community property law), and relates to the Plan of Benefits;
- 2. Enforces a law relating to medical child support described in Section 1908 of the Social Security Act (as added by section 13822 of the Omnibus Budget Reconciliation Act of 1993) with respect to a group health Plan.
- 3. A Medical Child Support Order must clearly specify:
 - a. The name and the last known mailing address (if any) of each participant employee and the name and mailing address of each alternate recipient covered by the order;
 - b. A reasonable description of the type of coverage to be provided by the group health Plan to each such alternate recipient or the manner in which such type of coverage is to be determined;
 - c. The period to which such order applies;
 - d. Each group health Plan to which such order applies.
- 4. If the Medical Child Support Order is a national medical support notice, the order must also include:
 - a. The name of the issuing agency;
 - b. The name and mailing address of an official or agency that has been substituted for the mailing address of any alternate recipient;
 - c. The identification of the underlying Medical Child Support Order.
- 5. A Medical Child Support Order meets the requirement of this definition only if such order does not require a group health Plan to provide any type or form of the requirements of a law relating to medical child support described in Section 1908 of the Social Security Act (as added by section of 13822 of the Omnibus Budget Reconciliation Act of 1993).

Medical Emergency: a sudden onset of a condition with acute symptoms requiring immediate medical care and includes such conditions as heart attacks, cardiovascular accidents, poisonings, loss of consciousness or respiration, convulsions or other such acute medical conditions.

Medical Non-Emergency Care: care which can safely and adequately be provided other than in a Hospital.

Medically Necessary/Medical Necessity/Medical Care Necessity: health care services that a Physician, exercising prudent clinical judgment, would provide to a patient for the purpose of preventing, evaluating, diagnosing or treating an illness, injury, disease or its symptoms, and that are:

- 1. in accordance with generally accepted standards of medical practice;
- 2. clinically appropriate, in terms of type, frequency, extent, site and duration, and considered effective for the patient's illness, injury or disease;

3. not primarily for the convenience of the patient, Physician or other health care provider, and not more costly than an alternative service or sequence of services at least as likely to produce equivalent therapeutic or diagnostic results as to the diagnosis or treatment of that patient's illness, injury or disease.

For the purposes of this definition, "generally accepted standards of medical practice" means standards that are based on credible scientific evidence published in peer-reviewed medical literature generally recognized by the relevant medical community, Physician Specialty Society recommendations and the views of Physicians practicing in relevant clinical areas and any other relevant factors.

Medical Record Review: in the event that the Plan, based upon a medical record review and audit, determines that a different treatment or different quantity of a drug or supply was provided which is not supported in the billing, then the plan Administrator may determine the Maximum Allowable Charge according to the medical record review and audit results.

Medical Supplies: supplies that are:

- 1. Medically Necessary;
- 2. Prescribed by a Physician acting within the scope of his or her license (or are provided to a Participant in a Physician's office);
- 3. Are not available on an over-the-counter basis (unless such supplies are provided to a Participant in a Physician's office and should not (in PAI's discretion) be included as part of the treatment received by the Participant);
- 4. Are not prescribed in connection with any treatment or benefit that is excluded under this Plan of Benefits.

Medicare: the Health Insurance For The Aged and Disabled program under Title XVIII of the Social Security Act, as amended.

Mental Health Parity: Pursuant to the Mental Health Parity and Addiction Equity Act of 2008, this Plan applies the terms **uniformly** and enforces parity between covered health care Benefits and covered mental health and substance disorder Benefits relating to financial cost sharing restrictions and treatment duration limitations. For further details, please contact the Plan Administrator.

Mental Health Services: treatment (except Substance Abuse Services) for a condition that is defined, described or classified **as** a psychiatric disorder or condition in the most current *Diagnostic and Statistical Manual of Mental Disorders* published by the American Psychiatric Association and is not otherwise excluded by the terms and conditions of this Plan of Benefits.

Midwife: a person who is certified or licensed to assist women in the act of childbirth.

Milieu Therapy: type of treatment in which the patient's social environment is manipulated for his/her benefit.

Morbid Obesity: a diagnosed condition in which the body weight exceeds the medically recommended weight by either 100 pounds or is twice the medically recommended weight for a person of the same height, age and mobility as the Participant.

Natural Teeth: teeth that:

- 1. Are free of active or chronic clinical decay;
- 2. Have at least 50% bony support;
- 3. Are functional in the arch;
- 4. Have not been excessively weakened by multiple dental procedures;
- 5. Teeth that have been treated for one (1) or more of the conditions referenced in 1-4 above and, as a result of such treatment, have been restored to normal function.

No-fault Auto Insurance: basic reparations provision of a law providing for payments without determining fault in connection with automobile accidents.

Non-Participating Provider: any Provider who does not have a current, valid contract with one of the networks used by this Plan of Benefits.

Non-Preferred Brand Name Drug: a Prescription Drug that bears a recognized brand name of a particular manufacturer but does not appear on the list of Preferred Brand Name Drugs and has not been chosen by PAI or its designated Pharmacy Benefit Manager to be a Preferred Brand Name Drug, including any Brand Name Drug with an "A" rated Generic Drug available.

Orthognathic surgery: surgery performed on the bones of the jaws to change their positions. Orthognathic surgery is corrective facial surgery where deformities of the jaw exist. It may be indicated for functional, cosmetic, or health reasons. It is surgery commonly done on the jaws in conjunction with orthodontic treatment, which straightens the teeth.

Orthopedic Device: any rigid or semirigid leg, arm, back or neck brace and casting materials that are used directly for the purpose of supporting a weak or deformed body member or restricting or eliminating motion in a diseased or injured part of the body.

Orthotic Device: any device used to mechanically assist, restrict, or control function of a moving part of the Participant's body.

Other Plan: includes, but is not limited to:

- 1. Any primary payer besides the Plan;
- 2. Any other group health plan;
- 3. Any other coverage or policy covering the Participant;
- 4. Any first party insurance through medical payment coverage, personal injury protection, no-fault coverage, uninsured or underinsured motorist coverage;
- 5. Any policy of insurance from any insurance company or guarantor of a responsible party;
- 6. Any policy of insurance from any insurance company or guarantor of a third party;
- 7. Worker's compensation or other liability insurance company;
- 8. Any other source, including but not limited to crime victim restitution funds, any medical, disability or other benefit payments, and school insurance coverage.

Outpatient Care and/or Services: treatment including services, supplies and medicines provided and used at a Hospital under the direction of a Physician to a person not admitted as a registered bed patient; or services rendered in a Physician's office, laboratory or X-ray facility, and Ambulatory Surgical Center, or the patient's home.

Out-of-Pocket Maximum: the maximum amount (if listed on the Schedule of Benefits) of otherwise Covered Expenses incurred during a Benefit Year that a Participant will be required to pay.

Over-the-Counter Drug: a drug that does not require a prescription.

Paid Claim: for contractual purpose of this Plan, means a claim will be deemed Paid on the date a check is cut for the services rendered.

Partial Hospitalization: an outpatient program specifically designed for the diagnosis or active treatment of a Mental Disorder or Substance Abuse when there is a reasonable expectation for improvement or when it is necessary to maintain a patient's functional level and prevent relapse; this program shall be administered in a psychiatric facility which is accredited by the Joint Commission on Accreditation of Health Care Organizations and shall be licensed to provide partial hospitalization services, if required, by the state in which the facility is providing these services. Treatment lasts less than 24 hours, but more than four hours a day and no charge is made for room and board.

Participant: an Employee or Dependent who has enrolled (and qualifies for coverage) under this Plan of Benefits. A Participant may also include individuals who meet the criteria under the "other eligible group classifications" as defined in the Eligibility section of this document.

Participant Effective Date: the date on which a Participant is covered for Benefits under the terms of this Plan of Benefits.

Participating Provider: a Physician, Hospital or other Provider who has a signed contract with one of the networks used by this Plan of Benefits and who has agreed to provide Benefits to a Participant and submit claims to PAI and to accept the Allowed Amount as payment in full for Benefits. The participating status of a Provider may change.

Pharmacy: a licensed establishment where Prescription Drugs are filled and dispensed by a pharmacist licensed under the laws of the state where the pharmacist practices.

Physician: a person who is:

- 1. Not an:
 - a. Intern;
 - b. Resident;
 - c. In-house physician;
- 2. Duly licensed by the appropriate state regulatory agency as a:
 - a. Medical doctor;
 - b. Oral surgeon;
 - c. Osteopath;
 - d. Podiatrist;
 - e. Chiropractor;
 - f. Optometrist;
 - g. Psychologist with a doctoral degree in psychology;
- 3. Legally entitled to practice within the scope of his or her license;
- 4. Customarily bills for his or her services.

Physician Services: these services, performed by a Physician within the scope of his or her license, training and specialty and within the scope of generally acceptable medical standards as determined by PAI:

- 1. Office visits, which are for the purpose of seeking or receiving care for an illness or injury;
- 2. Basic diagnostic services and machine tests;
- 3. Physician Services includes these services when performed by a medical doctor, osteopath, podiatrist or oral surgeon, but specifically excluding such services when performed by a chiropractor, optometrist, or licensed psychologist with a doctoral degree:
 - a. Benefits rendered to a Participant in a Hospital or Skilled Nursing Facility;
 - b. Benefits rendered in a Participant's home;
 - c. Surgical Services;
 - d. Anesthesia services, including the administration of general or spinal block anesthesia;
 - e. Radiological examinations;
 - f. Laboratory tests;

g. Maternity services, including consultation, prenatal care, conditions directly related to pregnancy, delivery and postpartum care, and delivery of one or more infants. Physician Services also include maternity services performed by certified nurse midwives.

Plan: any program that provides benefits or services for medical or dental care or treatment including:

- 1. Individual or group coverage, whether insured or self-insured. This includes, but is not limited to, prepayment, group practice or individual practice coverage;
- 2. Coverage under a governmental Plan or coverage required or provided by law. This does not include a state Plan under Medicaid (Title XIX, Grants to States for Medical Assistance Programs, of the United States Social Security Act, as amended).

Each contract or other arrangement for coverage is a separate Plan for purposes of this Plan of Benefits. If a Plan has two (2) or more parts and the coordination of benefits rules apply only to one (1) of the parts, each part is considered a separate Plan.

Plan Administrator: the entity charged with the administration of the Plan of Benefits. The Plan Sponsor is the Plan Administrator of this Plan of Benefits.

Plan of Benefits: This Plan of Benefits including, the membership application, the Schedule of Benefits, and all endorsements, amendments, riders or addendums.

Plan of Benefits Effective Date: 12:01 AM on the date listed on the Schedule of Benefits.

Plan Sponsor: also known as the Employer.

Plan Year: the 12-month period beginning on either the effective date of the Plan or on the day following the end of the first Plan Year which is a short Plan Year.

Post-Service Claim: any claim that is not a Pre-Service Claim.

Preadmission Review: the review that must be obtained by a Participant (or the Participant's representative) prior to all Admissions that are not related to an Emergency Medical Condition.

Preauthorized/Preauthorization: the approval of Benefits based on Medical Necessity prior to the rendering of such Benefits to a Participant. Preauthorization means only that the Benefit is Medically Necessary. Preauthorization is not a guarantee of payment or a verification that Benefits will be paid or are available to the Participant. Notwithstanding Preauthorization, payment for Benefits is subject to a Participant's eligibility and all other limitations and exclusions contained in this Plan of Benefits. A Participant's entitlement to Benefits is not determined until the Participant's claim is processed.

Preferred Brand Drug: a Prescription Drug that bears a recognized brand name of a particular manufacturer and appears on the list of Preferred Brand Drugs.

Preferred Brand Name Drug: a Prescription Drug that has been reviewed for cost effectiveness, clinical efficacy and quality that is preferred by the Pharmacy Benefit Manager for dispensing to Participants. Preferred Brand Name Drugs are subject to periodic review and modification by PAI, or its designated Pharmacy Benefit Manager, and include Brand Name Drugs and Generic Drugs.

Pregnancy: childbirth and conditions associated with Pregnancy, including complications.

Premium: the monthly amount paid to the Plan Sponsor by the Participant for coverage under this Plan of Benefits. Payment of Premiums by the Participant constitutes acceptance by the Participant of the terms of this Plan of Benefits.

Prescription Drugs: a drug or medicine that is:

- 1. Required to be labeled that it has been approved by the Food and Drug Administration;
- 2. Bears the legend "Caution: Federal Law prohibits dispensing without a prescription" or "R_x Only" prior to being dispensed or delivered, or labeled in a similar manner;
- 3. Insulin.

Additionally, to qualify as a Prescription Drug, the drug must:

- 1. Be ordered by a medical doctor or oral surgeon as a prescription;
- 2. Not be entirely consumed at the time and place where the prescription is dispensed;
- 3. Be purchased for use outside a Hospital.

Prescription Drugs which otherwise may not meet the definition of Prescription Drugs:

- 1. DESI drugs These drugs are determined by the FDA (Food and Drug Administration) as lacking substantial evidence of effectiveness. The DESI drugs do not have studies to back up the medications' uses, but since they have been used and accepted for many years without any safety problems, they continue to be used in today's marketplace.
- 2. Controlled substance 5 (CV) OTC's are covered. (Examples: Robitussin AC syrup and Naldecon-CX) Federal law designates these medications as OTC. Nevertheless, depending on certain state Pharmacy laws, the medications may be considered prescription medications and are, therefore, all covered.
- 3. Single entity vitamins These vitamins have indications in addition to their use as nutritional supplements. For this reason, Plan supervisor recommends covering these medications. Single entity vitamins are used for the treatment of specific vitamin deficiency diseases. Some examples include: vitamin B12 (cyanocobalamin) for the treatment of pernicious anemia and degeneration of the nervous system; vitamin K (phytonadione) for the treatment of hypoprothrombinemia or hemorrhage; and folic acid for the treatment of megaloblastic and macrocytic anemias.

Prescription Drug Copay: the amount payable, if any, set forth on the Schedule of Benefits, by the Participant for each Prescription Drug filled or refilled. This amount will not be applied to the Benefit Year Deductible or the Out-of-Pocket Maximum.

Pre-Service Claim: any claim or request for a Benefit where prior authorization or approval must be obtained from BlueCross Medical Review Department before receiving the medical care, service or supply.

Primary Plan: a Plan whose benefits must be determined without taking into consideration the existence of another Plan.

Prior to Effective Date or After Termination Date: dates occurring before a Participant gains eligibility from the Plan, or dates occurring after a Participant loses eligibility from the Plan, as well as charges incurred prior to the effective date of coverage under the Plan or after coverage is terminate, unless Extension of Benefits applies.

Protected Health Information (PHI): Protected Health Information as that term is defined under HIPAA.

Prosthetic Device: any device that replaces all or part of a missing body organ or body member, except a wig, hairpiece or any other artificial substitute for scalp hair.

Provider: any person or entity licensed by the appropriate state regulatory agency and legally engaged within the scope of such person or entity's license in the practice of:

- ♦ Medicine
- ♦ Dentistry
- **♦** Optometry
- Podiatry
- Chiropractic Services

- Physical Therapy
- ♦ Behavioral Health
- ♦ Oral Surgery
- ♦ Speech Therapy
- ♦ Occupational Therapy

Provider includes a long-term-care Hospital, a Hospital, a rehabilitation facility, Skilled Nursing Facility, and nurses practicing in expanded roles (such as pediatric nurse practitioners, family practice nurse practitioners and certified nurse midwives) when supervised by a medical doctor or oral surgeon. The term Provider does not include physical trainers, lay midwives or masseuses.

Qualified Medical Child Support Order (QMCSO): a Medical Child Support Order that:

- 1. Creates or recognizes the existence of an Alternate Recipient's right to enroll under this Plan of Benefits;
- 2. Assigns to an Alternate Recipient the right to enroll under this Plan of Benefits.

Qualifying Event: for continuation of coverage purposes, a Qualifying Event is any one of these:

- 1. Termination of the Employee's employment (other than for gross misconduct) or reduction of hours worked that renders the Employee no longer Actively at Work and therefore ineligible for coverage under the Plan of Benefits:
- 2. Death of the Employee;
- 3. Divorce or legal separation of the Employee from his or her spouse;
- 4. A Child ceasing to qualify as a Dependent under this Plan of Benefits.
- 5. Entitlement to Medicare by an Employee, or by a parent of a Child;
- 6. A proceeding in bankruptcy under Title 11 of the United States Code with respect to an Employer from whose employment an Employee retired at any time.

Reasonable and/or Reasonableness: in the administrator's discretion, services or supplies, or fees for services or supplies which are necessary for the care and treatment of illness or injury not caused by the treating Provider. Determination that fee(s) or services are reasonable will be made by the Plan Administrator, taking into consideration unusual circumstances or complications requiring additional time, skill and experience in connection with a particular service or supply; industry standards and practices as they relate to similar scenarios; and the cause of injury or illness necessitation the service(s) and/or charge(s).

This determination will consider, but will not be limited to, the findings and assessments of these entities: (a) The national Medical Associations, Societies, and organizations; and (b) The Food and Drug Administration. To be Reasonable, service(s) and/or fee(s) must e in compliance with generally accepted billing practices for unbundling or multiple procedures. Services, supplies, care and/or treatment that results from errors in medical care that are clearly identifiable, preventable, and serious in their consequence for patients, are not Reasonable. The Plan Administrator retains discretionary authority to determine whether service(s) and/or fee(s) are Reasonable based upon information presented to the Plan Administrator. A finding of Provider negligence and/or malpractice is not required for service(s) and/or fee(s) to be considered not Reasonable.

Charge(s) and/or service(s) are not considered to be Reasonable, and as such are not eligible for payment (exceed the Maximum Allowable Charge), when they result from Provider error(s) and/or facility-acquired conditions deemed "reasonably preventable" through the use of evidence-based guidelines, taking into consideration but not limited to CMS guidelines.

The Plan reserves for itself and parties acting on behalf of the right to review charges processed and/or paid y the Plan, to identify charge(s) and/or service(s) that are not Reasonable and therefore not eligible for payment by the Plan.

Rescission: a cancellation or discontinuance of coverage that has retroactive effect. A cancellation or discontinuance of coverage is not a Rescission if the cancellation or discontinuance of coverage:

- 1. Has only a prospective effect;
- 2. Is effective retroactively to the extent it is attributable to a failure to timely pay required premiums or contributions toward the cost of coverage.

A Rescission retroactively canceling coverage is permitted if an individual performs an act, practice or omission that constitutes fraud or if the individual makes an intentional misrepresentation of material fact, as prohibited by the terms of the Plan or coverage.

Residential Treatment Center: a licensed institution, other than a Hospital, which meets all six of these requirements:

- 1. Maintains permanent and full-time Facilities for bed care of resident patients,
- 2. Has the services of a Psychiatrist (Addictionologist, when applicable) or Physician extender available at all times and is responsible for the diagnostic evaluation, provides face-to-face evaluation services with documentation a minimum of once/week and PRN as indicated:
- 3. Has a Physician or registered nurse (RN) present onsite who is in charge of patient care along with one or more registered nurses (RNs) or licensed practical nurses (LPNs) onsite at all times (24/7);
- 4. Keeps a daily medical record for each patient;
- 5. Is primarily providing a continuous structured therapeutic program specifically designed to treat behavioral health disorders and is not a group or boarding home, boarding or therapeutic school, half-way house, sober living residence, wilderness camp or any other facility that provides Custodial Care;
- 6. Is operating lawfully as a residential treatment center in the area where it is located.

Retired Employee: a former Active Employee of the Plan Sponsor who was retired while employed by the Plan Sponsor under the formal written plan of the Employer and elects to contribute to the Plan the contribution required from the Retired Employee.

Schedule of Benefits: the pages of this Plan of Benefits so titled that specify the coverage provided and the applicable Copays, Coinsurance, Benefit Year Deductibles and Benefit limitations.

Second Opinion: an opinion from a Physician regarding a service recommended by another Physician before the service is performed, to determine whether the proposed service is Medically Necessary and covered under the terms of this Plan of Benefits.

Secondary Plan: the Plan that has secondary responsibility for paying a Participant's claim as determined through the coordination of benefits provisions of this Plan of Benefits.

Sickness: For a covered Employee and covered Spouse: Illness, disease or Pregnancy.

For a covered Dependent other than Spouse: Illness or disease.

Skilled Nursing Facility: a facility that fully meets all of these tests:

- 1. It is licensed to provide professional nursing services on an inpatient basis to person convalescing from Injury or Sickness. The service must be rendered by a registered nurse (R.N.) or by a licensed practical nurse (L.P.N.) under the direction of a registered nurse. Services to help restore patients to self-care in essential daily living activities must be provided.
- 2. It services are provided for compensation and under the full-time supervision of a Physician.
- 3. It provides 24 hour per day nursing services by licensed nurses, under the direction of a full-time registered nurse.
- 4. It maintains a complete medical record on each patient.
- 5. It has an effective utilization review plan.
- 6. It is not, other than incidentally, a place for rest, the aged, drug addicts, alcoholics, mentally challenged, Custodial or education care or care of Mental Disorders.
- 7. It is approved and licensed by Medicare.

This term also applies to charges incurred in a facility referring to itself as an extended care facility, convalescent nursing home, rehabilitation hospital, long-term acute care facility or any other similar nomenclature.

Special Enrollment: the time period during which an Employee or eligible Dependent who is not enrolled for coverage under this Plan of Benefits may enroll for coverage due to the involuntary loss of other coverage or under circumstances described in the Eligibility For Coverage section of this Plan of Benefits.

Specialist: a Physician who specializes in a particular branch of medicine.

Specialty Drugs: Prescription Drugs that treat a complex clinical condition and/or require special handling such as refrigeration. They generally require complex clinical monitoring, training and expertise. Specialty Drugs include, but are not limited to, infusible Specialty Drugs for chronic diseases, injectable and self-injectable drugs for acute and chronic diseases, and specialty oral drugs. Specialty Drugs are used to treat acute and chronic disease states (e.g. growth deficiencies, hemophilia, multiple sclerosis, rheumatoid arthritis, Gaucher's Disease, hepatitis, cancer, organ transplantation, Alpha 1-antitrypsin disease and immune deficiencies).

Spinal Manipulation/Chiropractic Care: skeletal adjustments, manipulation or other treatment in connection with the detection and correction by manual or mechanical means of structural imbalance or sublaxation in the human body. Such treatment is done by a Physician to remove nerve interference resulting from, or related to, distortion, misalignment or sublaxation of, or in, the vertebral column.

Substance Abuse: the continued use, abuse and/or dependence on legal or illegal substance(s), despite significant consequences or marked problems associated with the use (as defined, described or classified in the most current version of *Diagnostic and Statistical Manual of Mental Disorders* published by the American Psychiatric Association).

Substance Abuse Services: services or treatment relating to Substance Abuse.

Totally Disabled/Total Disability: the Participant is able to perform none of the usual and customary duties of such Participant's occupation. With respect to a Participant who is a Dependent, the terms refer to disability to the extent that such Participant can perform none of the usual and customary duties or activities of a person in good health of the same age. The Participant must provide a licensed medical doctor's statement of disability upon periodic request by the Group Health Plan.

Transplant: The transfer of organs or tissues, including bone marrow, stem cells and cord blood, from human to human. Transplants are covered only at facilities approved by PAI in writing and include only those procedures that otherwise are not excluded by this Plan of Benefits. Preauthorization is required. Transplant Physician Charges are subject to the Benefit Year Deductible.

Transplant Benefit Period: the period of time that for Transplant of:

- 1. an organ, the period that begins one day prior to the Admission date for Transplant and continues for a 12-month period. Anti-rejection drugs are not subject to the Transplant Benefit Period;
- 2. bone marrow, the period that begins one day prior to the date marrow ablative therapy begins, or one day prior to the day the preparative regimen for non-myeloablative Transplant begins and continues for a twelve (12) month period. Mobilization therapy and stem-cell harvest are also included. Anti-rejection drugs are not subject to the Transplant Benefit Period.

Urgent Care: treatment required in order to treat an unexpected illness or injury that is life-threatening and required in order to prevent a significant deterioration of the Participant's health if treatment were delayed.

Urgent Care Claim: any claim for medical care or treatment where making a determination under other than normal time frames could seriously jeopardize the Participant's life or health or the Participant's ability to regain maximum function; or, in the opinion of a medical doctor or oral surgeon with knowledge of the Participant's medical condition, would subject the Participant to severe pain that could not be managed adequately without the care or treatment that is the subject of the claim.

Usual and Customary (U & C): Only Usual and Customary charges are covered expenses. When determining whether an expense is Usual and Customary, the Plan Administrator will take into consideration the fee(s) which the provider most frequently charges the majority of patients for the service or supply, and the prevailing range of fees charged in the same "area" by provider of similar training and experience for the service or supply. The term(s) "same geographic locale" and/or "area" shall be defined as a metropolitan area, county, or such greater area as is necessary to obtain a representative cross-section of providers, person or organizations rendering such treatment, services, or supplies for which a specific charge is made. To be Usual and Customary, fee(s) must be in compliance with generally accepted billing practices for unbundling or multiple procedures.

The term "Customary" refers to the form and substance of a service, supply, or treatment provided in accordance with generally accepted standards of medical practice to one individual, which is appropriate for the care or treatment of the same sex, comparable age and who receive such services or supplies within the same geographic locale.

The term "Usual and Customary" does not necessarily mean the actual charge made nor the specific service or supply furnished to a Participant by a provider of services or supplies, such as a physician, therapist, nurse, hospital, or pharmacist. The Plan Administrator will determine what the Usual and Customary charge is, for any procedure, service, or supply, and has the discretionary authority to decide whether a specific procedure, service or supply is Usual and Customary.

Usual and Customary charges may alternatively be determined and established by the Plan using normative data such as Medicare cost to charge ratios, average wholesale price (AWP) for prescriptions and/or manufacturer's retail pricing (MRP) for supplies and devices. In the event a PPO network provider is utilized, the network scheduled allowance may be utilized in lieu of the Usual and Customary Charge. This does not, however, remove the Plan Administrator's discretionary authority to decide whether a charge is Usual and Customary.

Waiting Period: a period of continuous employment with the Plan Sponsor that an Employee must complete before becoming eligible to enroll in the Plan of Benefits.

INDEX

A '1 . 1T ' 16	G H H DI 1 4 7 0 11 17 22 20 20 21 22 22 24
Accidental Injury, 15	Group Health Plan, 1, 4, 7, 9, 11, 15, 22, 28, 29, 31, 32, 33, 34,
Actively at Work, 26, 28, 32, 37, 52, 65	35, 36, 37, 38, 39, 43, 44, 45, 46, 47, 48, 49, 50, 52, 53, 54, 55,
Admission, 4, 5, 11, 12, 15, 16, 18, 19, 23, 24, 52, 53, 55, 63, 67	56, 58, 61, 67
Adverse Benefit Determination, 3, 7, 8, 9, 52	Gynecological Exam, 13
Allowable Charge, 24, 58, 60, 65	Health Insurance Coverage, 49, 57
-	
Allowed Amount, 1, 2, 11, 15, 16, 19, 40, 52, 53, 54, 62	Health Insurance Portability and Accountability Act (HIPAA), 3,
Alternate Recipient, 64	30, 45, 57, 64
Ambulance, 13, 15	Health Status Related Factor, 52, 57
Ambulatory Surgical Center, 15, 52, 61	Home Health Agency, 57
Anesthesia, 12, 62	Home Health Care, 13, 16, 19, 21, 25, 56, 57
Annual Enrollment, 26	Hospice Care, 13, 16, 21, 57
Benefit, 1, 2, 3, 4, 5, 6, 8, 9, 10, 11, 12, 13, 14, 15, 16, 17, 18, 19,	Hospital, 1, 2, 4, 5, 11, 12, 15, 16, 17, 18, 19, 21, 23, 24, 48, 52,
21, 22, 23, 25, 26, 30, 31, 32, 33, 34, 35, 37, 38, 39, 40, 41, 42,	53, 54, 55, 56, 57, 58, 59, 61, 62, 64, 66, 68
43, 44, 45, 46, 48, 49, 50, 51, 52, 53, 54, 56, 57, 58, 59, 60, 61,	Identification Card, 3, 4, 6, 48, 57
62, 63, 64, 66, 67	Illness, 6, 10, 16, 17, 18, 19, 21, 22, 23, 25, 34, 37, 38, 39, 54, 56,
Benefit Year, 2, 11, 12, 13, 15, 34, 52, 53, 61, 64, 66, 67	57, 59, 62, 65, 66, 67
Benefit Year Deductible, 2, 11, 15, 34, 52, 53, 64, 66, 67	Impacted Teeth, 24
Brand Name Drug, 14, 53, 56, 61, 63	Incapacitated Dependent, 32, 53, 54, 57
Cardiac Rehabilitation, 12	Infertility, 22
Chemotherapy, 13, 19, 20, 22	Injections, 12
Child, 13, 17, 22, 25, 26, 29, 30, 32, 34, 35, 40, 53, 54, 55, 56, 58,	Injury, 2, 6, 10, 16, 17, 18, 19, 21, 22, 23, 24, 25, 34, 37, 38, 39,
59, 65	49, 54, 58, 59, 61, 62, 65, 66, 67
Child Care, 13	
	Intensive Care, 12, 19, 58
Chiropractic Care, 13, 16, 67	Intensive Care Unit, 12, 19, 58
COBRA, 29, 33, 35, 36, 37, 42, 43, 53	Laboratory, 12, 20, 22, 56, 61, 62
Coinsurance, 1, 2, 15, 52, 53, 54, 66	Late Enrollee, 58
Concurrent Care Claim, 7, 8, 9, 53	Mail Service Pharmacy, 14, 24, 58
Contact Lenses, 16	Mammogram, 13, 17
Continued Stay Review, 4, 15, 31, 53	Mammography, 13
Copay, 1, 2, 11, 12, 13, 14, 15, 34, 52, 53, 54, 66	Maternity Care, 13, 17
Corporation, 38	Maternity Management Program, 58
Cosmetic Procedure, 21	Maximum Payment, 41, 52, 58
Cosmetic Surgery, 16	Medicaid, 21, 22, 30, 63
Covered Expenses, 1, 6, 11, 15, 16, 17, 18, 19, 20, 31, 33, 34, 48,	Medical Child Support Order, 43, 59, 64
49, 52, 53, 54, 61, 67	Medical Necessity, 4, 8, 9, 15, 17, 48, 53, 59, 63
Credit, 53, 54, 55, 58	Medical Supplies, 17, 21, 22, 48, 52, 60
Creditable Coverage, 29	Medically Necessary, 5, 11, 15, 17, 19, 21, 22, 23, 24, 25, 52, 53,
Custodial Care, 22, 23, 25, 54	54, 58, 59, 60, 63, 66
Deductible, 1, 2, 11, 12, 13, 17, 52, 53	Medicare, 14, 21, 26, 35, 36, 41, 42, 56, 60, 65, 66, 68
Dependent, 2, 3, 5, 17, 26, 28, 29, 30, 32, 33, 35, 36, 37, 40, 42,	Mental Disorder, 18, 60, 66, 67
43, 48, 54, 56, 57, 58, 61, 65, 66, 67	Mental Health, 4, 10, 12, 17, 60
Detoxification, 19, 54	
	Mental Health Condition, 4
Durable Medical Equipment, 13, 16, 54, 55	Mental Health Services, 4, 10, 17, 60
Effective Date, 1, 26, 28, 33, 50, 55, 63, 64	Midwife, 60
Electronic Protected Health Information (ePHI), 46, 47	Milieu Therapy, 21, 60
Eligibility, 26, 29, 32, 50, 54, 56, 58, 61, 66	Natural Teeth, 60
Emergency Admission Review, 4, 15, 31, 55	Newborn, 12, 17, 29, 34
Emergency Medical Condition, 2, 4, 15, 55, 63	Newborn Care, 17
Emergency Room, 12, 17	Non-Participating Provider, 2, 11, 49, 52, 60
Employee, 1, 3, 17, 21, 26, 28, 29, 30, 32, 33, 34, 35, 36, 37, 40,	Non-PPO Provider, 1, 2, 4
41, 43, 44, 45, 46, 48, 49, 50, 51, 52, 53, 54, 55, 56, 58, 59, 61,	Non-Preferred Brand Name, 61
65, 66, 68	Notice of Determination, 8
Employee Retirement Income Security Act (ERISA), 3, 8, 9, 43,	Obesity, 14, 22, 60
44, 48, 55	Occupational Therapy, 64
Employer, 4, 51, 55, 63, 65, 66	Oral Surgery, 64
Enrollment Date, 55	Oral Surgical Procedure, 18, 22
Excepted Benefits, 55	Orthodontic, 22, 61
Experimental or Investigational, 8, 9, 22, 52, 55	Orthopedic Device, 55, 61
Explanation of Benefits, 2, 3, 6	Orthotic Device, 55, 61
Eyeglasses, 16	Orthotics, 13, 22
Family and Medical Leave Act (FMLA), 32, 33, 34, 35, 37	Out-of-Pocket Maximum, 11, 52, 61, 64
Generic Drug, 14, 56, 61, 63	Over-the-Counter Drug, 61
Genetic Information, 56, 57	Participant, 2, 3, 4, 6, 7, 8, 9, 10, 11, 13, 14, 15, 16, 17, 18, 19, 20,
Grace Period, 32, 56	21, 22, 23, 24, 25, 26, 30, 31, 32, 33, 34, 35, 36, 38, 39, 40, 41,

42, 43, 45, 46, 48, 49, 52, 53, 54, 55, 56, 57, 58, 59, 60, 61, 62, 63, 64, 66, 67, 68

Participant Effective Date, 15, 61

Participating Provider, 5, 6, 11, 49, 52, 53, 59, 62

Pathology, 12

Pharmacy, 24, 54, 56, 58, 61, 62, 63, 64

Pharmacy Benefit Manager, 24, 54, 56, 58, 61, 63

Physical Exam, 13

Physical Rehabilitation Facility, 12, 18

Physical Therapy, 64

Physician, 5, 12, 13, 16, 17, 18, 19, 21, 22, 23, 24, 48, 52, 57, 59, 60, 61, 62, 66, 67, 68

Plan, i, 1, 2, 3, 4, 5, 6, 8, 9, 10, 11, 14, 15, 16, 17, 18, 19, 21, 22, 23, 24, 25, 26, 28, 29, 30, 31, 32, 33, 34, 35, 36, 37, 38, 39, 40, 41, 42, 43, 44, 45, 46, 47, 48, 49, 50, 51, 52, 53, 54, 55, 56, 57, 58, 59, 60, 61, 62, 63, 64, 65, 66, 67, 68

Plan Administrator, 2, 3, 10, 24, 32, 35, 36, 41, 43, 44, 49, 50, 53, 58, 60, 63, 65, 67, 68

Plan of Benefits, 1, 2, 3, 6, 8, 9, 10, 11, 15, 17, 22, 23, 24, 26, 28, 29, 30, 32, 33, 34, 35, 36, 37, 38, 39, 40, 41, 45, 46, 48, 49, 50, 52, 53, 54, 55, 56, 59, 60, 61, 62, 63, 64, 65, 66, 67, 68

Plan Supervisor, 58

Planned Administrators, Inc. (PAI), 1, 2, 3, 4, 5, 6, 7, 8, 9, 10, 15, 17, 25, 33, 39, 41, 45, 48, 49, 51, 53, 54, 55, 57, 60, 61, 62, 63, 67

Post-Service Claim, 7, 9, 63

Preadmission Review, 4, 15, 31, 63

Preadmission Testing, 12, 18

Preauthorization, 4, 5, 11, 12, 13, 14, 15, 17, 25, 31, 49, 63, 67

Preferred Brand Name, 61, 63

Preferred Provider, 1, 17

Preferred Provider Organization, 1, 2, 4, 12, 13, 16, 17, 24, 58, 68

Premium, 30, 32, 33, 36, 37, 48, 49, 56, 63

Prescription Drug, 12, 14, 16, 21, 23, 24, 25, 53, 54, 56, 58, 61, 62, 63, 64, 67

Prescription Drug Copay, 64

Pre-Service Claim, 7, 9, 63, 64

Primary Plan, 40, 41, 64

Private Duty Nursing, 13, 19

Probationary Period, 37

Prostate, 13

Prosthetic Device, 55, 64

Protected Health Information, 3, 45, 46, 64

Provider, 1, 2, 3, 4, 5, 6, 10, 13, 15, 17, 23, 39, 48, 49, 52, 53, 54, 58, 59, 60, 62, 64, 65, 67, 68

Qualified Medical Child Support Order, 53, 64

Qualifying Event, 30, 35, 43, 65

Radiation Therapy, 13, 19

Radiology, 12

Schedule of Benefits, 4, 11, 15, 21, 22, 23, 24, 25, 40, 52, 53, 54, 61, 63, 64, 66

Second Opinion, 19, 66

Second Surgical Opinion, 13

Secondary Plan, 40, 41, 66

Skilled Nursing Facility, 4, 12, 16, 18, 21, 24, 52, 59, 62, 64, 66

Special Enrollment, 28, 29, 30, 58, 66

Specialist, 2, 66

Specialty Drug, 14, 67

Speech Therapy, 13, 19, 57, 64

Substance Abuse, 4, 10, 12, 19, 21, 23, 60, 61, 67

Substance Abuse Services, 4, 10, 21, 60, 67

Supplies, 1, 5, 12, 17, 21, 22, 23, 24, 25, 48, 54, 55, 57, 60, 61, 65, 68

Surgical Procedures, 19, 52, 54, 55

Surgical Services, 12, 62

Temporomandibular Joint Disorder (TMJ), 23

Termination, 8, 15, 29, 30, 32, 33, 35, 36, 46, 50, 52, 64, 65

Totally Disabled, 67

Transplant, 2, 5, 13, 17, 67

Transplant Benefit Period, 67

Uniformed Services Employment and Re-employment Rights Act (USERRA), 37

Urgent Care, 3, 7, 9, 49, 67

Urgent Care Benefit, 7

Urgent Care Claim, 3, 7, 9, 67

Waiting Period, 26, 28, 33, 37, 55, 68

X-ray, 12, 20, 22, 61

Oconee County Employee Medical Benefits Plan

Effective Date: May 1, 2019

Plan Document Signature Page

Employer hereby amends and restates by this Plan Document an employee welfare benefit plan. It is intended that this Plan Document will serve to describe the nature, funding and benefits of the Plan.

Amanda FBtorb

Title

Administrator

04.79.7019

Amanda F Brock
Typed/Printed Name

Date

Myra E. Hilson Witness

Oconee County Plan Sponsor OconeeCountyPD2019

Ordinance 2020-01

Himinishoon

entropy of the control of the contro

6.02.05.60

-paidle aproport

and the control of the second

MARINE F BROOK

Myra. E. Milson

Oconee County Ordinance 2016-24 EXHIBIT A

MODIFICATIONS TO THE OCONEE COUNTY HEALTH INSURANCE PLAN - RETIREE HEALTH INSURANCE PLAN PROVISIONS

THESE RETIREE HEALTH INSURANCE PLAN (THE "PLAN") PROVISIONS ARE SUBJECT TO CHANGE, AND THE COUNTY'S ABILITY TO FUND THIS BENEFIT CAN BE IMPACTED BY FISCAL CHALLENGES AND LEGISLATIVE CHANGES. DUE TO THE RISK OF UNKNOWN CIRCUMSTANCES, THIS PLAN, DESCRIBED HEREIN. MAY BE DEEMED UNSUSTAINABLE AT SOME FUTURE TIME. THE RETIREE HEALTH INSURANCE GUIDELINES DESCRIBED HEREIN, OR OTHERWISE, ARE DISCRETIONARY ON THE PART OF THE COUNTY AND THE EMPLOYEE AND DO NOT CREATE ANY EXPRESS OR IMPLIED CONTRACT OF THIS BENEFIT BEING PROVIDED IN THE FUTURE OR IN ANY PARTICULAR AMOUNT AT ANY PARTICULAR TIME. NO PAST PRACTICES OR PROCEDURES. PROMISES OR ASSURANCES, WHETHER WRITTEN OR ORAL, FORM ANY EXPRESS OR IMPLIED AGREEMENT TO CONTINUE SUCH PRACTICES OR PROCEDURES. IT IS EXPLICITLY STATED AND RECOGNIZED BY THE COUNTY AND EVERY EMPLOYEE OR OTHER PERSON ACCEPTING BENEFITS UNDER THE PLAN THAT ALL EMPLOYMENT IN OCONEE COUNTY (EXCEPT FOR THE OCONEE COUNTY ADMINISTRATOR) IS "AT WILL" AND THAT NO OCONEE COUNTY EMPLOYEE (EXCEPT FOR THE OCONEE COUNTY ADMINISTRATOR) HAS AN EMPLOYMENT AGREEMENT OR CONTRACT, AND THAT ALL PROVISIONS OF ANY AND ALL EMPLOYMENT BENEFITS, INCLUDING, WITHOUT LIMITATION, THOSE DESCRIBED IN THIS PLAN ARE ALWAYS SUBJECT TO ANNUAL APPROPRIATION BY THE OCONEE COUNTY COUNCIL, WHICH IS NEVER GUARANTEED AND NEVER WILL BE GUARANTEED.

- 1. To the extent there are any inconsistencies between the provisions contained herein and the provisions of "ATTACHMENT C" to Ordinance 2016-01, the provisions herein supersede and replace such provisions, which are hereby revoked and repealed.
- 2. Oconee County (the "County") acting by and through the Oconee County Council ("County Council") currently pays a percentage of the total cost of health benefits for certain retirees of Oconee County and desires to share cost increases of such benefits with current and future retirees who are qualified by twenty (20) or more years of consecutive full-time employment with Oconee County.
- 3. All current retirees will continue with their current retiree health insurance / plan benefits, with no changes at this time; however, such benefits are subject to change in the future.

4. **Grandfathered Employees**:

- a. "Grandfathered Employees" are those employees of Oconee County who had at least twenty (20) consecutive years of full-time employment for Oconee County as of December 31, 2013.
- b. Upon retirement, Grandfathered Employees will remain on the Oconee County Health Care Plan, under the same terms and conditions as when they were

actively employed, until age 65 or when they become Medicare eligible, whichever occurs first. Spouses of Grandfathered Employees are eligible for the same coverage as Grandfathered Employees, provided the spouse is on the Grandfathered Employee's County Health Care Plan at the time of his or her retirement.

c. Once a retired Grandfathered Employee reaches age 65, he or she is required to enroll in Medicare parts A & B in order to receive the Subsidy, as defined and described in Section 4.d. below,

d. The Subsidy:

- i. The County desires to contribute a monthly subsidy to all Grandfathered Employees upon retirement, when they reach 65 years of age or when they become Medicare eligible, whichever occurs first.
- ii. Current Oconee County paid health benefit coverage for Grandfathered Employees under the Oconee County Employee Health Care Plan shall cease when the Grandfathered Employee retires (becoming a "Grandfathered Retiree") and reaches age 65 or becomes Medicare eligible, whichever occurs first. Discontinuance of County paid health benefit coverage for spouses of Grandfathered Employees / Retirees will also occur when the spouse reaches age 65 or becomes Medicare eligible, whichever occurs first. Effective January 1, 2016 the County began contributing a monthly subsidy of \$158 per Grandfathered Retiree, or \$316 per month if married and the spouse is covered. This subsidy is solely for the purpose of assisting the Grandfathered Retiree and spouse, if applicable, in purchasing a Medicare supplemental insurance plan.
- iii. Increases to the cost of the Oconee County Employee Health Care Plan will depend upon actual costs; increases to the Subsidy will change annually by the lower of CPI (Consumer Price Index) or 3% per year. The CPI increase will be determined using September over September time frame
- iv. Grandfathered Employees / Retirees may choose to decline coverage under the Plan at any time, but they will not be allowed to re-enroll in the Plan in the future, (with the exception of 2 prior grandfathered employees with special circumstances).
- 5. "Non-grandfathered Employees" are those employees hired prior to July 1, 2005, who complete 20 years of consecutive employment for Oconee County but who do not qualify as Grandfathered Employees.
 - a. Non-grandfathered Employees will remain eligible for Oconee County Employee Health Care Plan benefits upon their retirement, subject to the conditions stated therein, and otherwise provided by law.
 - b. Spouses of Non-grandfathered Employees will not be eligible for Oconee County Employee Health Care Plan coverage upon retirement of the Non-grandfathered Employee.
 - c. Once a Non-grandfathered Employee retires and attains the age of 65 or becomes Medicare eligible, whichever occurs first, Oconee County Employee Health Care Plan Coverage will cease.
 - d. No Subsidy will be provided Non-grandfathered Employees or their spouses.

- 6. For all groups (Grandfathered and Non-grandfathered), identified in these guidelines, only actual Oconee County employment time is considered for the purpose of determining contributions by Oconee County. No purchased service time of any kind will be considered for any group for purposes of retiree health benefits from Oconee County.
- 7. Employees hired after June 30, 2005 are ineligible for both retiree health care coverage and the Subsidy

Summary:

Grandfathered Employees

- Must have 20 consecutive years of County employment as of December 31, 2013.
- Retiree and Spouse will remain on the Oconee County Health Care Plan until they reach age 65 or become Medicare eligible, whichever occurs first.
- At age 65 or upon Medicare eligibility, (whichever occurs first) a subsidy in the amount of \$158 for Retiree or \$316 for Retiree/Spouse will be offered in calendar year 2016. Subsidy increases over time by the lesser of 3% per year or the prevailing CPI rate increase each year.

Non-Grandfathered Employees

- Must have 20 consecutive years County employment and hired before July 1, 2005.
- If retired prior to age 65, Retiree will remain on the Oconee County Health Care Plan until the retiree reaches age 65 or becomes Medicare eligible, whichever occurs first.
- No coverage will be provided for spouse upon retirement of the Non-Grandfathered Employee.
- No Subsidy will be provided Non-grandfathered Employees or their spouses.

Employees hired on or after July 1, 2005

• Oconee County provides no retiree health care coverage or Subsidy.

Current Retirees

• Will continue with the current retiree health insurance / Plan benefits being received, with no changes at this time; however, the Plan is subject to change in the future.

STATE OF SOUTH CAROLINA COUNTY OF OCONEE ORDINANCE 2020-02

AN ORDINANCE TO ESTABLISH THE BUDGET FOR THE SCHOOL DISTRICT OF OCONEE COUNTY AND TO PROVIDE FOR THE LEVY OF TAXES FOR THE OPERATIONS OF THE SCHOOL DISTRICT OF OCONEE COUNTY FOR THE FISCAL YEAR BEGINNING JULY 1, 2020 AND ENDING JUNE 30, 2021.

BE IT ORDAINED by the County Council for Oconee County, South Carolina (the "County Council"), in accordance with the general law of the State of South Carolina and the Acts and Joint Resolutions of the South Carolina General Assembly, as follows:

SECTION 1

The following amounts are hereby approved for budget purposes and appropriated for the 2020-2021 fiscal year for the School District of Oconee County:

School Operations	\$ 67,085,205
School Debt	\$ 17,162,112
Total School District	\$ 84,247,317

SECTION 2

A tax of sufficient millage to fund the aforestated appropriations for the School District of Oconee County for the fiscal year beginning July 1, 2020 and ending June 30, 2021 is hereby directed to be levied upon all property eligible to be taxed for this purpose in Oconee County and duly collected.

SECTION 3

The Auditor of Oconee County is hereby requested to recommend to County Council, for approval by County Council, a sufficient millage levy, and the Treasurer of Oconee County is hereby directed to collect sufficient millage on all taxable property in Oconee County on which school taxes may be levied to provide for the aforestated operations appropriations and direct expenditures of the School District of Oconee County for the fiscal year beginning July 1, 2020 and ending June 30, 2021.

SECTION 4

In accordance with the Constitution and general law of the State of South Carolina, and the Acts and Joint Resolutions of the South Carolina General Assembly, the Auditor of Oconee County shall set the millage levy for the debt service requirements of the School District and the Treasurer of Oconee County shall collect sufficient millage on all taxable property in Oconee County on which school taxes may be levied to provide for the debt service requirements of the School District of Oconee County for the fiscal year beginning July 1, 2020 and ending June 30, 2021.

Ordinance 2020-02 Page 1 of 2

SECTION 5

If any clause, phrase, sentence, paragraph, appropriation, or section of this Ordinance shall be held invalid for any reason, it shall not affect the validity of this Ordinance as a whole or the remaining clauses, phrases, sentences, paragraphs, appropriations, or sections hereof, which are hereby declared severable.

SECTION 6

All other orders, resolutions, and ordinances of Oconee County, inconsistent herewith, are, to the extent of such inconsistency only, hereby revoked, rescinded, and repealed.

SECTION 7

This Ordinance shall become effective upon approval on third reading and enforced from and after July 1, 2020.

Adopted in meeting duly assembled this ____ day of June, 2020.

_	
	Julian Davis III
	Chairman Oconee County Council

OCONEE COUNTY, SOUTH CAROLINA

ATTEST

Katie Smith Clerk to County Council

First Reading: May 19, 2020 Second Reading: June 2, 2020 Public Hearings: June 11, 2020 Third Reading: June 16, 2020 Public Hearing: June 16, 2020

Ordinance 2020-02 Page 2 of 2

STATE OF SOUTH CAROLINA COUNTY OF OCONEE ORDINANCE 2020-03

AN ORDINANCE TO PROVIDE FOR THE LEVY OF TAXES FOR THE KEOWEE FIRE SPECIAL TAX DISTRICT AND TO ESTABLISH THE BUDGET FOR THE KEOWEE FIRE SPECIAL TAX DISTRICT FOR THE FISCAL YEAR BEGINNING JULY 1, 2020 AND ENDING JUNE 30, 2021.

BE IT ORDAINED by the County Council for Oconee County, South Carolina, (the "County Council"), in accordance with the general law of the State of South Carolina, including, without limitation, Section 4-9-30, South Carolina Code, 1976, as amended and the Acts and Joint Resolutions of the South Carolina General Assembly, as follows:

SECTION 1

For the fiscal year beginning July 1, 2020 and ending June 30, 2021, \$741,250 is hereby appropriated for fire protection services in the Keowee Fire Special Tax District.

SECTION 2

A tax of sufficient millage, not to exceed 14.5 mills, to fund the aforestated appropriations for the Keowee Fire Special Tax District for the fiscal year beginning July 1, 2020 and ending June 30, 2021, after crediting against such appropriations all other unrestricted revenue anticipated to accrue to Keowee Fire Special Tax District and any fund balance budgeted to be used during said fiscal year, is hereby directed to be levied on all taxable property, eligible to be lawfully taxed for such purposes, in the Keowee Fire Special Tax District.

SECTION 3

The Auditor of Oconee County is hereby requested to recommend to the Oconee County Council, for approval by Oconee County Council, a sufficient millage levy, and the Treasurer of Oconee County is herein directed to collect sufficient millage on taxable property in the Keowee Fire Special Tax District to provide for the aforestated appropriations and direct expenditures of that Special Tax District for the fiscal year beginning July 1, 2020 and ending June 30, 2021.

SECTION 4

If any clause, phrase, sentence, paragraph, appropriation, or section of this Ordinance shall be held invalid for any reason, it shall not affect the validity of this Ordinance as a whole or the remaining clauses, phrases, sentences, paragraphs, appropriations, or sections hereof, which are hereby declared separable.

SECTION 5

All other orders, resolutions, and ordinances of Oconee County, inconsistent herewith, are, to the extent of such inconsistency only, hereby revoked, rescinded, and repealed.

Ordinance 2020-03 Page 1 of 2

SECTION 6

This Ordinance shall become effective upon approval on third reading and enforced from and after July 1, 2020.

Adopted in meeting duly assembled this ____ day of June, 2020.

OCONEE COUNTY, SOUTH CAROLINA

Julian Davis III Chairman, Oconee County Council

ATTEST

Katie Smith

Clerk to County Council

First Reading: May 19, 2020
Second Reading: June 2, 2020
Public Hearings: June 11, 2020
Third Reading: June 16, 2020
Public Hearing: June 16, 2020

Ordinance 2020-03 Page 2 of 2

AGENDA ITEM SUMMARY OCONEE COUNTY, SC

COUNCIL MEETING DATE: June 2, 2020 COUNCIL MEETING TIME: 6:00 PM

ITEM TITLE OR DESCRIPTION:

State and Local ATAX recommendations of \$242,500 (See attached spreadsheet)

The requests were unanimously approved and recommended by the PRT Commission on 05/7/20.

BACKGROUND OR HISTORY:

PRT Commission and PRT staff recommends \$46,500 from Local ATAX funds for the Museum Docent Program-Year 4 (\$41,500) and the South Carolina Sports Alliance (\$5,000). In addition, Administrator recommends \$25,000 to supplement PRT seasonal staff line item for FY21.

PRT Commission and PRT staff recommends a total of \$171,000 in ATAX funds for the FY20 Visit Oconee SC Budget. It is estimated that \$150,000 will come from State ATAX funds and \$21,000 from Local ATAX funds. Exact amounts from each account will be determined upon receipt of the 4th Quarter State ATAX check in August 2020.

SPECIAL CONSIDERATIONS OR CONCERNS:

None

COMPLETE THIS PORTION FOR ALL PROCUREMENT REQUESTS:

Does this request follow Procurement Ordinance #2001-15 guidelines? Yes / No [review #2001-15 on Procurement's website] If no, explain briefly: NO-ATAX grants

STAFF RECOMMENDATION:

Staff recommends approval of ATAX recommendations from the PRT Commission!

FINANCIAL IMPACT:

Local ATAX balance including encumbrances as of 5.7.20 = \$140,831.11 State ATAX balance as of 5.7.20 = \$159,390.62

See spreadsheet for grant recommendations.

ATTACHMENTS			
Reviewed By/ Initials:			
County Attorney	Finance	Grants	Procurement
Submitted or Prepared By:	Approved	for Submittal to Cou	ncil:
Phil Shirley, PRT Director Department Head/Elected Official	Amanda F	Mad / M Brock, County Admin	istrator

Council has directed that they receive their agenda packages a week prior to each Council meeting, therefore, Agenda Items Summaries must be submitted to the Administrator for his review/approval no later than 12 days prior to each Council meeting. It is the Department Head / Elected Officials responsibility to ensure that all approvals are obtained prior to submission to the Administrator for inclusion on an agenda.

Jun-20

Local/State ATAX Red	Amount	PRT			
		Funds		Eligible for	Commission
Applicant	ATAX	Requested	Project Description	ATAX	Recommendation
South Carolina Sports Alliance	Local	\$5,000	Membership, recruiting, travel shows	\$5,000	\$5,000
Museum Docent Program -Year 4	Local	\$41,500	Patriots Hall, General Store and Cherokee Museums	\$41,500	\$41,500
PRT Seasonal Staffing	Local	\$25,000	Administrator recommended to supplement FY21 Budget FY21 Visit Oconee SC Funding	\$25,000	Admin Recommended
Visit Oconee SC (CVB) FY20 Funding	State/Local	\$171,000	(Estimated \$150,000-State/\$21,000-Local)	\$171,000	\$171,000
•	-	\$242,500	Total Local ATAX	\$242,500	\$217,500
			Administrator Recommended		\$25,000.00
			Total State and Local ATAX Recommendations	\$242,500	\$242,500



Chau Ram Stair and Parking Change Order Request

Oconee County, SC

Date: 5/28/2020

Inclusions:

- Project Management and Site Supervision
- Concrete Steps and 24" tall Concrete Side Walls from the front porch of the building to asphalt road. Includes a set of stairs at the top and bottom with a landing in between
- Stone Veneer on Walls and Flagstone on stair treads and landing to match stone on the building.
- 36" tall Single line hand rail on both sides of the stairs and landing. Painted to match frames of storefront door and windows.
- 14 ft radius concrete patio at the rear of the building for access to future parking lot
- 5 ft wide, ADA Complient sidewalks to run from patio to left side of the building in front of parking
- 36ft x 30 ft concrete parking pad to include 2 ADA Spaces (1 Van) with ADA Access in the middle and 1 Parking Space for Staff
- Striping
- ADA Parking Signs
- 3 Wheel Stops
- Removal of Stone and Asphalt in Front of the Building
- Crusher Run to Fill in Steps
- Prepwork for sidewalks and parking area

Exclusions:

Backfill and Landscaping

Total Proposed Change for the Above Scope of Work \$86,760.00

12245 S. Hwy 11

Westminster, SC 29693

		D	sn	S	F		John Elliott	Wayne McCall	Paul Cain	Julian Davis	Glenn Hart			
Boards &	oo/	Reps [DX-At	rmin	Limit	Year Term	Meeting	2019-2022	2017-2020	2019-2022	2017-2020	2017-2020	2019-2022	2017-2020	2019-2022
Boards & Commissions	State / OC Code Reference	Ex Offico]	Co-Terminus	Term Limits	4 Year	Date to Appoint	District I	District II	District III	District IV	District V	At Large	At Large	Ex-Officio
Aeronautics Commission	2-262	5 - 2	YES	n/a	YES	Jan - March	Randy Renz [3]	David Bryant [1]	Auby Perry [3]	Marion Lyles [1]	Ronald Chiles [2]	A. Brightwell [2]	Michael Gray [<1]	
Ag. Advisory Board	2016-17	5 - 2 - 1	YES	n/a	YES	Jan - March	Kim Alexander [1]	Doug Hollifield [<1]	Sandra Gray	Ed Land [<1]	Vickie Willoughby [<1]	Debbie	Rex Blanton [1]	Kerrie Roach [1]
Arts & Historical Commission	2-321	5 - 2	YES	2X	YES	Jan - March	Aubrey Miller [1]	Libby Imbody [1]	Thomas Jones [<1]	Tony Adams [1]	Mike Phillips	Daniel Dreher [1]	Suzuette Cross [1]	
Board of Zoning Appeals	38-6-1	5 - 2	YES	2X	YES	Jan - March	Jim Codner [2]	Gwen Fowler [1]	Bill Gilster [2]	Marty McKee [<2]	VACANT	John Eagar [1]	Charles Morgan [<1]	
Building Codes Appeal Board		0-7	YES	2X	YES	Jan - March		ster [2] Kenne jht [1]; John S		Joshua Lus	k [1];Osceola	Gilbert [1]];	VACANT	
Conservation Bank Board	2-381	Appointe Catego Prefer	ory	2X	YES	Jan - March	Laura Havran [1]	Andrew Smith [1]	D. Ryan Keese [1]	Marvin Prater [2]	VACANT	Emily Hitchcock [1]	Frances Rundlett [1]	
Destination Oconee Action Committee									Table State					
PRT Commission [members up for reappointment due to initial stagger]	6-4-25 2-381	Appoint Indus		2X	YES	Jan - March		h [1]; Andrew (evin Evans [2			tt [1], Riley Jo		Alex Butterbaugh [1]	
Scenic Highway Committee	26-151	0-2	YES	2X	YES	Jan - March						Scott Lusk	Stanley Powell [1]	
Library Board	4-9-35 / 18- 1	0 - 9	YES	2X	YES	Jan - March		<1, 1/7/2020]; Di Katherine Smith			1/17][1]; A. Gri Martin [1/17][2 Morrison]; A. Suddeth		
Planning Commission	6-29-310 32-4	5 - 2	YES	N/A	YES	Jan - March	Mike Smith [1]		Alex Vassey [2]	Frankie Pearson [1]	Stacy Lyles [1]	Gwen McPhail [2]	Mike Johnson [2]	
Anderson-Oconee Behavioral Health Services Commission	2-291	0 - 7	YES	2X	3 yr	N/A		ins [1], Harold lack [1], Jere						
Capital Project Advisory Committee (end 1.17)														
Oconee Business Education Partnership	N/A	N/A		N/A			Mr. Julian Da			L. I	4-1			
Oconee Economic Alliance Ten At The Top [TATT]	N/A	N/A	NO	N/A NO	NO		Mr. Paul Cair		. Amanda Bro	ock, County A	dministrator;	Mr. Sammy D	Dickson	
ACOG BOD					NO	January	Mr. Dave Eldridge Council Rep: Mr. John Elliott [yearly]; 2 yr terms Citizen Rep: Mr. Julian Davis, Minority Rep: Marta Wahlen							
Worklink Board					1.0	N/A						Current: B	Dobbins1	
Worklink Board N/A Worklink contacts Council w/ recommendations when seats open [Current: B. Dobbins] [#] - denotes term. [<2] denotes a member who has served one term and less than one half of an additional term making them eligible for one additional appointment. [SHADING ≈ reappointment requested ≈ questionnaire on file] Denotes Individual who DOES NOT WISH TO BE REAPPOINTED Bold Italics TEXT denotes member inelligible for reappointment - having served or will complete serving max # of terms at the end of their current term.														

LEGAL NOTICES

LEGALS

protest:

The specific reasons why application should be denied;

That the person protesting is willing to attend a hearing (if one is requested by the applicant); That the person protesting resides in the same county where the proposed place of business is located or within five miles of the business; and,

The name of the applicant and the address of the premises to be licensed

Protests must be mailed to: S.C. Department of Revenue, ABL SECTION, P.O. Box 125, Columbia, SC 29214-0907; or faxed to: (803) 896-0110.

> NOTICE OF PUBLIC HEARING

THERE WILL BE a public hearing at 6 pm, Tuesday, June 2, 2020 in Oconee County Council Chambers located at 415 South Pine Street, Walhalla, SC 29691 for the following ordinance:

STATE OF SOUTH CAROLINA

LEGAL NOTICES

LEGALS

OCONEE COUNTY

Ordinance 2020-13

AN ORDINANCE DIRECTING THAT THE IMPLEMENTATION OF REAL

LEGAL NOTICES

LEGALS

PROPERTY REASSESSMENT II OCONEE COUNTY BE DELAYEI FOR ONE (1) YEAR, AS AUTHOR IZED BY STATUTE; AND OTHER MATTERS RELATED THERETO.



We want to subsc

LAWN/LANDSCAPE

. Dalen

Professional **Building Services**

CARPENTRY PLUMBING ELECTRICAL PAINTING



FREE ESTIMATES 864-647-4705 John Dalen

LEAVING SPOTLESS LANDSCAPING

Residential & Commercial

LAWN/LANDSCAP

One Call **Full Service Lawn Care**

- · Grass Cutting
- · Landscaping
- · Hedge Trimming · Mulch Spreading

Free Estimates!



faskmaster Lawn Services

864-903-4938 864-247-2360

PEST CONTROL

ROOFERS

Roofing & Repairs

- Metal Roofs
- Storm Damage
- Written Guarantee
- S/C Discount
- 20+ Years Exp.
- 24 HOUR EMERGENCY SERVICE FREE ESTIMATES

FASTEST SERVICE IN TOWN

(C) (864) 213-7917 or (864) 972-0619

> Service Finder:

PUBLISHER'S AFFIDAVIT

STATE OF SOUTH CAROLINA COUNTY OF OCONEE

OCONEE COUNTY COUNCIL

IN RE: NOTICE OF PUBLIC HEARING - ORDINANCE 2020-13 - TUESDAY, JUNE 2, 2020 AT 6 PM

BEFORE ME the undersigned, a Notary Public for the State and County above named, This day personally came before me, Hal Welch, who being first duly sworn according to law, says that he is the General Manager of THE JOURNAL, a newspaper published Tuesday through Saturday in Seneca, SC and distributed in Oconee County, Pickens County and the Pendleton area of Anderson County and the notice (of which the annexed is a true copy) was inserted in said papers on 05/09/2020 and the rate charged therefore is not in excess of the regular rates charged private individuals for similar insertions.

Hal Welch General Manager

Subscribed and sworn to before me this 05/09/2020

Notary Public

State of South Carolina

My Commission Expires July 1, 2024



LEGAL NOTICES

LEGALS

Public Notice

The Oconee County Council meeting scheduled for 6pm, Tuesday, June 2, 2020 will have changes to the Public Comment Session and the Public Hearings as indicated below, as well as a Public Comment Session regarding the discussion and action of the Oconee County Rock Quarry. Please contact Katie Smith, Clerk to Council at ksmith@oconeesc.com or 864-718-1023 regarding the following:

Due to the Novel Coronavirus pandemic and the ongoing state of emergency, in-person attendance at this Council meeting by members of the general public will be limited. Attendance will be limited to twenty percent of the stated maximum occupancy, which equates to thirty-four (34) persons (including Council members, other elected officials, and staff). Attendees will be required to sit in designated seats, appropriately spaced. In-person attendance will be allowed on a "first-come" basis.

If you are unable to attend in person and have a comment you would like to submit, please contact our Clerk to Council to receive your comment and read into the record.

If you are unable to attend in person

■ LEGAL NOTICES

LEGALS

and would like to be heard during the public hearing, please contact our Clerk to Council so that she may coordinate your participation by telephone.

Public Comment regarding the Rock Quarry will be limited to 3 minutes per person. Any additional comments may be made during the public comment session at the beginning of the meeting. If you have a comment you would like to submit, please contact our Clerk to Council to receive your comment and read into the record.

FIND IT IN THE CLASSIFIEDS!

U-STOR-IT

Inside • Outside Fenced • Lighted • Secure

Old Clemson Hwy.

654-1000

YARD

15+ Families
Churchwide
Yard Sale
Sat. May 30th
7:30 a.m - Until
Lifeline
Community
Church
LCC
6979 Westminster Hwy.

Westminster, S.C.

Furniture, home decor, comforters, clothes, shoes.

•Too Much To List •Lot of Good Stuff

SERVICE

CARPET CLEANING

STEAM ESTER

Carpet & Upholstery Cleaning, INC.



⁽⁸⁶⁴⁾ 557-0380

HOME IMPROVEMENT

HOME IMPROVEMENT

20% Summer Discount 5/1/2020 to 8/1/2020

D&N REMODELING

35 Years Experience

(864)610-2481 (864)722-4933

"Licensed • Bonded • Insured" Better Business Bureau 5 Star Rating

• Free Estimates •

• 5 Yr. Warranty On All Jobs • Accepting All Major Credit Cards, Cash, & Checks

We want to make your dream home a reality!

Roofs (Shingles & Metal), Window Replacement, Full Kitchen, Bathroom, Living Area Remodel, Custom Built Decks, & Screened In Porches

Let us make your dreams come true!

LAWN/LANDSCAPE

I. Dalon

Professional Building Services

CARPENTRY PLUMBING ELECTRICAL PAINTING



30 years experience

HOME REPAIRS

FREE ESTIMATES 864-647-4705 John Dalen

LEAVING SPOTLESS LANDSCAPING

PUBLISHER'S AFFIDAVIT

STATE OF SOUTH CAROLINA COUNTY OF OCONEE

OCONEE COUNTY COUNCIL

IN RE: Public Notice Oconee County Council Meeting Tuesday, June 2

BEFORE ME the undersigned, a Notary Public for the State and County above named, This day personally came before me, Hal Welch, who being first duly sworn according to law, says that he is the General Manager of THE JOURNAL, a newspaper published Tuesday through Saturday in Seneca, SC and distributed in Oconee County, Pickens County and the Pendleton area of Anderson County and the notice (of which the annexed is a true copy) was inserted in said papers on 05/29/2020 and the rate charged therefore is not in excess of the regular rates charged private individuals for similar insertions.

Hal Welch General Manager

Subscribed and sworn to before me this 05/29/2020

Notary Public

State of South Carolina

My Commission Expires July 1, 2024



Oconee County Council

Oconee County Administrative Offices 415 South Pine Street Walhalla, SC 29691

Phone: 864-718-1023 Fax: 864 718-1024

E-mail: ksmith@oconeesc.com

John Elliott Chair Pro Tem District I

Wayne McCall District II

Paul A. Cain Vice Chair District III

Julian Davis, III Chairman District IV

J. Glenn Hart District V





The Oconee County Council will meet in 2020 on the first and third Tuesday of each month with the following exceptions:

 April, July, August, & November meetings, which will be only on the third Tuesday of each of the four months.

All Council meetings, unless otherwise noted, are held in Council Chambers, Oconee County Administrative Offices, 415 South Pine Street, Walhalla, South Carolina.

Oconee County Council will also hold a Planning Retreat from 9:00 a.m. to 12:00 p.m. on Tuesday, February 11, 2020 in Council Chambers to establish short and long term goals.

Oconee County Council will also meet on Tuesday, January 5, 2021 in Council Chambers at which point they will establish their 2021 Council and Committee meeting schedules.

Oconee County Council will also hold a Budget workshop on Tuesday, March 10, 2020 in Council Chambers.

Additional Council meetings, workshops, and/or committee meetings may be added throughout the year as needed.

Oconee County Council Committees will meet in 2020 prior to County Council meetings on the following dates/times in Council Chambers located at 415 South Pine Street, Walhalla, South Carolina unless otherwise advertised.

The Law Enforcement, Public Safety, Health, & Welfare Committee at 4 p.m. on the following dates: February 4, March 17, July 21, & October 6, 2020.

The Transportation Committee at 4:30 p.m. on the following dates: February 18, May 19, August 18, & October 20, 2020.

The Real Estate, Facilities, & Land Management Committee at 4 p.m. on March 17 and 4:30 p.m. on the following dates: June 16, September 15, & November 17, 2020.

The Budget, Finance, & Administration Committee at 4:30 p.m. on the following dates: March 10 [Budget Workshop], April 21, May 5, May 19, & June 2, 2020.

The Planning & Economic Development Committee at 4:30 p.m. on the following dates: March 3, June 2, September 1, & November 17, 2020.

The Oconee County Council will meet in 2020 on the first and third Tuesday of each month with the following exceptions: April, July, August, & November meetings, which will be only on the third Tuesday of each of the four months.

All Council meetings, unless other-wise noted, are held in Council Chambers, Oconee County Administrative Offices, 415 South Pine Street, Walhalla, South Carolina. Oconee County Council will also hold a Planning Retreat from 9:00 a.m. to 12:00 p.m. on Tuesday, February 11, 2020 in Council Chambers to establish short and long term goals. Oconee County Council will also meet on Tuesday, January 5, 2021 in Council Chambers at which point they will establish their 2021 Council

LEGAL NOTICES

LEGALS

and Committee meeting schedules. Oconee County Council will also hold a Budget workshop on Tuesday, March 10, 2020 in Council Cham-

Additional Council meetings, workshops, and/or committee meetings may be added throughout the year as needed.

Oconee County Council Committees will meet in 2020 prior to County Council meetings on the following dates/times in Council Chambers located at 415 South Chambers Walhalla, South Carolina unless otherwise advertised. The Law Enforcement, Public Safety,

Health, & Welfare Committee at 4 p.m. on the following dates: February 4, March 17, July 21, & October 6,

2020.
The Transportation Committee at 4:30 p.m. on the following dates: February 18, May 19, August 18, & October 20, 2020.

The Real Estate, Facilities, & Land Management Committee at 4 p.m. on March 17 and 4:30 p.m. on the following dates: June 16, September 15, & November 17, 2020.

The Budget, Finance, & Administra-

The Budget, Finance, & Administration Committee at 4:30 p.m. on the following dates: March 10 [Budget Workshop], April 21, May 5, May 19, & June 2, 2020.
The Planning & Economic Development Committee at 4:30 p.m. on the following dates: March 3, June 2, September 1, & November 17, 2020.

PUBLISHER'S AFFIDAVIT

STATE OF SOUTH CAROLINA COUNTY OF OCONEE

OCONEE COUNTY COUNCIL

IN RE: NOTICE OF MEETING SCHEDULE AND EXCEPTIONS FOR 2020

BEFORE ME the undersigned, a Notary Public for the State and County above named, This day personally came before me, Hal Welch, who being first duly sworn according to law, says that he is the General Manager of THE JOURNAL, a newspaper published Tuesday through Saturday in Seneca, SC and distributed in Oconee County, Pickens County and the Pendleton area of Anderson County and the notice (of which the annexed is a true copy) was inserted in said papers on 01/10/2020 and the rate charged therefore is not in excess of the regular rates charged private individuals for similar insertions.

Hal Welch General Manager

Subscribed and sworn to before me this 01/10/2020

John John A. White Notary Public

State of South Carolina

My Commission Expires July 1, 2024





June 2, 2020

Public Comment SIGN IN SHEET 6:00 PM

The Public Comment Sessions at this meeting is limited to a total of 40 minutes, 4 minutes per person. Please be advised that citizens not utilizing their full four [4] minutes may not "donate" their remaining time to another speaker.

PLEASE PRINT

	, FULL NAME	PURPOSE OF COMMENT
1	Jerry Barnett	
2	Mille Smith	internet and to
3	Richard Marcensil	Rock Crusher RC Public
4		Commer
5		Jan
6		
7		
8		
9		
10		
11		
12		
13		
14		
15		
16		
17		
18		
19		
20		
21		
22		
23		
24		
25	*	

Everyone speaking before Council will be required to do so in a civil manner. Council will not tolerate personal attacks on individual council members, county staff or any person or group. Racial slurs will not be permitted. Council's number one priority is to conduct business for the citizens of this county. All citizens who wish to address Council and all Boards and Commission appointed by Council should do so in an appropriate manner.



Public Comment ROCK QUARRY DISCUSSION SIGN IN SHEET

June 2, 2020

6:00 PM

The Public Comment Sessions at this meeting is limited to 3 minutes per person. Any additional comments may be made during the public comment session at the beginning of the meeting. If you have a comment you would like to submit, please contact our Clerk to Council, Katie Smith, at ksmith@oconeesc.com or 864-718-1023 or the County Administrator, Amanda Brock, at abrock@oconeesc.com or 864-903-5179 so that they may receive your comment and read it into the record.

PLEASE PRINT

	FULL NAME	PURPOSE OF COMMENT
1	Jem Barnett	660
2	gad wood	Concerned
3	Kichard Marcerail	RC
4	Randa Cobb	
5	Mikit fest	
6	1	
7		
8		
9		
10		
11		
12		
13		
14		
15		
16		
17		
18		
19		
20		
21		
22		
23		
24		
25		

Everyone speaking before Council will be required to do so in a civil manner. Council will not tolerate personal attacks on individual council members, county staff or any person or group. Racial slurs will not be permitted. Council's number one priority is to conduct business for the citizens of this county. All citizens who wish to address Council and all Boards and Commission appointed by Council should do so in an appropriate manner.



PUBLIC HEARING SIGN IN SHEET

OCONEE COUNTY COUNCIL MEETING DATE: June 2, 2020 6:00 p.m.

Ordinance 2020-13 "AN ORDINANCE DIRECTING THAT THE IMPLEMENTATION OF REAL PROPERTY REASSESSMENT IN OCONEE COUNTY BE DELAYED FOR ONE (1) YEAR, AS AUTHORIZED BY STATUTE; AND OTHER MATTERS RELATED THERETO."

Written comments may be submitted at any time prior to the hearing for inclusion in the official record of the meeting.

Everyone speaking before Council will be required to do so in a civil manner.

Council will not tolerate personal attacks on individual council members, county staff or any person or group. Racial slurs will not be permitted. Council's number one priority is to conduct business for the citizens of this county. All citizens who wish to address Council and all Boards and Commission appointed by Council should do so in an appropriate manner.


Public comment during a public hearing is not limited to four minutes per person.

Sign up sheets will be available thirty minutes prior to the hearing for those interested in addressing Council.

Written comments may be submitted at any time prior to the hearing for inclusion in the official record of the meeting.

Please submit written comments to the Clerk to Council, 415 South Pine Street, Walhalla, South Carolina, 29691.

Please PRINT your name






A REPORT FOR: OCONEE COUNTY



SOUTH CAROLINA
ASSOCIATION OF COUNTIES



Local Leaders. Statewide Strength.

For more than 50 years, the South Carolina Association of Counties (SCAC) has worked to empower county officials through advocacy, education, and collaboration. SCAC is the only organization dedicated to the statewide representation of county government in South Carolina. By bringing together Local Leaders, the Association and county officials are able to create Statewide Strength.

This report has been prepared for Oconee County. County-specific information is provided at the end of each report section.

SCAC 2019-2020 Program Highlights

500+

Since 1989, more than 500 county officials have completed the Institute of Government for County Officials.



10 surveys conducted and responded to an average of 50 requests per month for information and resources



\$110 million collected through SCAC's debt collection programs



1,000+ receive *County Focus* magazine, *Carolina Counties* newsletter, and the Association's *Friday Reports*



1,400+

County officials receive monthly What's New e-mail messages



Detention officers completed Detention Center Risk Management training

Financial Services



For more than 30 years, SCAC has offered financial solutions to help counties save money. The Association's debt collection programs, self-funded insurance pools, and risk management services are valuable resources for all counties.

Setoff Debt

SCAC assists numerous entities—including county emergency medical services, courts, delinquent tax offices, hospitals, alcohol and drug treatment centers, business license offices, water and sewer authorities, and housing authorities—in participating in both the Setoff Debt Collection Program and the Government

Enterprise Accounts Receivable Program (GEAR). These two programs aid governmental or quasi-governmental entities in collecting delinquent debts that would likely otherwise go unpaid and help counties avoid raising taxes.

Self-Funded Insurance Programs

The Association sponsors two self-insurance pools, open to member counties and to agencies with county government-related functions. Both the workers' compensation and the property & liability trusts are governed by boards of trustees appointed by SCAC's Board of Directors. All trustees are either county council members or chief administrative officers. The trusts employ independent auditors and actuaries to ensure the pools are financially strong. The key to the success of both programs is the adoption and enforcement of strong risk management programs by participating member counties.

The S.C. Counties Workers' Compensation Trust was formed in 1984 by the SCAC Board of Directors in response to a crisis in the commercial insurance market. The trust currently has 90 members, including 41 counties. Claims administration, general administration, and risk management are handled in-house by SCAC insurance staff.

The S.C. Counties Property & Liability Trust was formed in 1995, in response to rapidly rising liability insurance premiums. The trust has 26 members, including 16 counties.

Financial Services



Risk Management Training

The trustees of both insurance trusts have placed great importance on the application of sound risk management techniques. SCAC offered the first Certified County Risk Manager training program in 1999 to train county employees to lead local risk management efforts. During the past 20 years, SCAC's staff has trained hundreds of county employees and has adopted the current training program, Risk Management Principles. This training is usually conducted in member counties for convenience.

SCAC's staff monitors claims and develops training to address areas of concern. SCAC's staff continues to work with counties to reduce the frequency and severity of these claims. Staff members also provide detention center inspections and staffing studies.

The trusts continue to fund online training for law enforcement and detention center officers via lineofduty.com. SCAC has also developed three additional Continuing Law Enforcement Education classes to address law enforcement exposure, dealing with overall risk management and liability, risks specific to operating jails, and inmate supervision issues.

For non-law enforcement employees, a robust emphasis on defensive driver training continues. The trusts also provide a safety video lending library as well as online streaming of more than 450 safety videos for members.

A one-day continuing education seminar is held each year in September for risk managers and workers' compensation claims coordinators.

The Insurance Trusts' annual membership meeting is held in January. The purpose of this meeting is to bring council chairmen, chief administrative officers, and risk managers together to develop even stronger support for risk management among trust members.

FOR YOUR COUNTY:

Oconee County participates in the SCAC Setoff Debt Program. Since 2015, \$394,432 has been collected for the county. The county has been a member of the S.C. Counties Workers' Compensation Trust since 1998. As a member of this trust, the county participates in a large deductible program, which does not require the county to maintain a reserve balance for future claim payments.

Since 2015, SCAC risk management staff has trained 290 county employees in defensive driving and has conducted risk management surveys for the following departments: Detention Center, Quarry, Sheriff's Office, Vechicle Maintenence, Solid Waste, Emergency Services, and Parks and Recreation. Association staff is currently conducting a staffing analysis for the Detention Center. Oconee County has been recognized for its commitment to risk management and has received two awards.

Your County Advocates



The foremost reason for creating the Association in 1967 was to provide legislative advocacy and statewide representation for counties. The legislative program continues to be one of the Association's most visible services. SCAC's legal staff works closely with county officials on legislative matters and provides legal assistance on issues affecting county government operations.

Legislative Advocacy

The Association provides tools to involve county officials in the legislative process and keep them informed of the General Assembly's actions. The *Friday Report* is prepared and distributed weekly during the legislative session. It keeps county officials informed about legislation that affects their operations, reporting on all issues affecting county government, whether or not they involve official SCAC policy positions.

When legislative action is occurring too quickly for the *Friday Report*, special *Legislative Alerts* are sent, or individual telephone calls are made.

All of these steps are taken to support, amplify, and target the voices of county officials, so participation in the legislative process is timely and effective.

Legal Advocacy

Since the Association was formed, its legal staff has supported county officials seeking advice about legal issues affecting county government operations. Legal assistance includes researching pertinent statutes, case law, and attorney general opinions; preparing informal advisory opinions; assisting counties involved in litigation of statewide interests; and appearing as Amicus Curiae (friend of the court). SCAC's legal staff works through the county attorney and outside counsel on these and other issues.

FOR YOUR COUNTY:

The Local Government Fund (Act No. 84 of 2019) portion for Oconee County increased approximately \$150,000 with additional future increases.

In 2019, SCAC legal staff provided legal research on the dissolution of a special purpose district.



Education & Training



Throughout its history, SCAC has been committed to developing competent county leaders. Today, the Association offers a strong portfolio of educational programs with opportunities for orientation, certification, e-learning, and collaboration. By tapping into these resources, county officials and employees enhance their knowledge and skills and find innovative solutions.

E-learning

SCAC began providing training to county officials and employees via distance education programs in 1996. Today, the Association hosts training via webcasts. Each training session is made available via streaming video through SCAC's website or a loaned DVD. This e-learning library is a valuable tool for providing education at no cost to the counties.

Recent webinars include Freedom of Information Act
- New Rules; County Employment Law; Preventing
Workplace Violence; and New COVID-19 Federal
Supplemental Packages and HR Implications.

The Institute of Government for County Officials

SCAC's Institute of Government for County Officials (Institute of Government) provides the knowledge and skills that policymakers and executive staff need to address critical issues, meet the daily needs of their communities, and monitor the county's performance.

The primary curriculum includes two levels of certification and also offers advanced courses to permit graduates to enhance their knowledge of timely issues. Requirements for certification are 27 contact hours for Level I and 18 contact hours for Level II.

Orientation Training for Newly-Elected Council Members

Designed to provide a thorough insight into their new roles and responsibilities, the day long orientation also highlights how Association programs and services will be a valuable resource for them. The training is provided free of charge, and participants earn six hours of Institute of Government credit toward Level I certification.

Training for Council Officers

SCAC offers a workshop for council chairmen and vice chairmen in conjunction with the Institute of Government.

The workshop provides information about the duties, powers, and responsibilities of both leadership positions.

Participants learn strategies for running effective meetings, the importance of rules of procedure, and the value of building effective working relationships.

Education & Training



Planning and Zoning Training

SCAC provides mandatory training for planning and zoning officials/employees, as outlined in Act 39 of 2003. In addition to orientation training, the Association also offers continuing education to address current

issues and changes in state law. For those who are unable to participate in the live sessions via webcasts, the sessions are available on the Association's website as streaming videos or loaned DVDs.

Local Government Attorneys' Institute

First offered in 1995, the Association's Local Government Attorneys' Institute provides valuable training to local and state attorneys on statutory and case law pertaining to local governments. Nearly 200 attorneys attend this informative training each year. Topics typically covered during the training include the state ethics act; federal and state case law updates; and any major statutory changes affecting county government.

FOR YOUR COUNTY:

Oconee County has four council members and one staff member who are taking Institute of Government courses and are pursuing graduation. One council member is a Level I and Level II graduate. Since 2016, three county council members have attended SCAC's Orientation for Newly-Elected Council Members and one has attended the Council Chairperson's Workshop.

Since 2016, Oconee County officials and employees have participated in the following SCAC-sponsored webinars: GASB Statement No. 77; Ethics Act New Disclosure Requirements; Freedom of Information Act - New Rules; Planning Your County's Infrastrucutre; Resource Considerations for Planning and Zoning Officials; County Employment Law; Planning Strateiges for South Carolina Rural and Urban Counties; Legal & Ethical Considerations for Managing Public Meetings; Preventing Workplace Violence; and New COVID-19 Federal Supplemental Packages and HR Implications for Counties. The Association offers these educational sessions free-of-charge.

Oconee County's legal staff regularly attends SCAC's Local Government Attorneys' Institute.

Research & Technical Assistance



Each year, the Association's staff responds to hundreds of inquiries from county and state officials ranging from simple document requests to more complex questions requiring considerable research. The research staff stays abreast of topics and data resources to help county and state officials make informed decisions.

SCAC Performs Original Research

SURVEYS

SCAC's research staff often conducts statewide surveys and gathers information about the policies and practices of individual counties. The results help inform county policymakers and practitioners. The information is also used by the Association's legislative staff, state agencies, and the S.C. General Assembly.

SPECIAL RESEARCH PROJECTS

Occasionally the research staff is called upon to assist the Association's executive and legislative staff with timely topics of concern to SCAC and to counties as a whole. These matters often pertain to legislation being considered by the S.C. General Assembly.

PROPERTY TAX REPORT

SCAC publishes *Property Tax Rates by County* annually. This report is the most comprehensive, up-to-date listing of county property tax millage rates. *Property Tax Rates by County* is the primary source of statewide county property taxes and, as such, is widely used by local and state officials, the legislature, developers, and the public.

WAGE AND SALARY REPORT

The Wage and Salary Report is published biennially and contains the results of SCAC's survey of 200+ county government positions. In addition to detailed salary data by county and position, the report includes information on annual and sick leave benefits, holidays, budgets, payrolls, employee totals, and classification systems.

COUNTY PROFILES

The biennial *County Profiles* consists of county statistical information gathered from a variety of state and federal sources. Each county is represented by a one-page profile containing a brief county history, recent population trends, economic data, tax data, and county financial and employment data.

FOR YOUR COUNTY:

Since 2016, SCAC staff has assisted Oconee County by providing research assistance on the following topics: organizational location of the property tax function; litter survey development; and multi-year property tax information.

Connecting Counties



The Association connects counties to information and resources. Through SCAC's publications, website tools, and discussion forums county officials and employees stay abreast of current issues.

Technology Tools

SCCounties.org has been a resource for county officials and employees for 20 years. The site offers access to research, education, and training resources; insurance services; and publications tailored to meet the needs of county officials and employees.

The career center categorizes local government positions and makes them searchable for those interested in employment, making it easy to reach the best applicants. SCAC's website is also home to pages for several peer association groups.

SCAC administers online discussion forums for five distinct groups of county officials, allowing them to

post questions and share county-related information. The Association hosts listservs for county chief administrative officers; the S.C. Association of Auditors, Treasurers and Tax Collectors; the S.C. Association of Assessing Officials; county finance officers; and county personnel directors.

The What's New monthly e-mail message informs county officials about new or updated information available via SCAC's website. Web links are provided for upcoming events and training opportunities, new and updated publications, and timely topics of interest.

Publications

SCAC publishes three award-winning publications— Carolina Counties newsletter, County Focus magazine, and South Carolina's annual Directory of County Officials. All are available via SCCounties.org.

Carolina Counties newsletter is published five times per year. The newsletter has a circulation of more than 1,000 copies distributed to South Carolina county officials, regional councils of governments (COGs), and corporate supporters. First published in 1991, *County Focus* magazine is a quarterly publication that focuses on legislative issues, county programs, and successful projects. It has a circulation of 1,300 and is distributed to county officials, COGs, members of the S.C. General Assembly, other state officials, and corporate supporters.

State Regulations

Monthly updates are sent to county chief administrative officers regarding state regulations that may affect counties. Notices of proposed, drafted, and finalized

regulations are published by state agencies in the State Register.

Connecting Counties



FOR YOUR COUNTY:

Oconee County has posted five job openings on the Association's online career center since 2017. These job postings have received more than 450 views.

SCAC has a rich history of providing quality programs and services to counties and county officials. As members of the Association, all 46 counties, county elected officials, and employees have access to SCAC's programs designed to help counties serve their citizens. County leaders who fully participate in the Association's services reap the greatest benefits.

SCAC membership is a valuable investment for the county and its citizens. The Association values the partnerships it has with counties and will continue to work with local leaders to improve South Carolina's strength by delivering essential programs and services for the 21st century.

Like more information? Contact us.



1919 THURMOND MALL PO BOX 8207 COLUMBIA, SC 29202 1.800.922.6081

SCCOUNTIES.ORG

LOCAL LEADERS. STATEWIDE STRENGTH.®



ROCK QUARRY MISSION STATEMENT

The mission of the Oconee County Quarry is to provide a safe environment for employees and those who utilize the facility. It is our objective to produce a high-quality crushed stone product at a reasonable price thereby participating in the stimulation of our local economy. We will continue to work diligently to meet or exceed the expectations of our governing bodies.

DESCRIPTION OF SERVICES

The Rock Quarry mines granite and crushes it into various sized products. Once the County need for crushed stone is met, the surplus is sold. The sale of a quality product at a reasonable price allows the Quarry the opportunity to participate in the local economy. The Quarry provides products, equipment and the expertise of skilled employees to assist other County departments.



- Oconee County Rock Quarry was established in 1948
- Inmate labor, using picks, shovels and mule-drawn carts, worked to provide rock for use on County roads
- 1979, Oconee County invested \$750,000 in upgrades the 30-year old Crusher plant
- Over the next 25 years, components were repaired or replaced as they were worn beyond reasonable use



IN 2000, THE PLANT WAS PRODUCING 200 TONS PER HOUR

IN 2005, THE PLANT PRODUCTION WAS ABOUT 233 TONS PER HOUR

- TODAY, THE QUARRY PRODUCES ABOUT 485 TONS PER HOUR -- 575,000 TONS ANNUALLY
 - \$5,965,000.00 in annual sales



IN 2002, FACING INCREASING DEMAND, COUNTY COUNCIL RECOGNIZED THAT THE SALE OF SURPLUS MATERIALS COULD CREATE A SHORTAGE FOR THE NECESSARY OPERATIONS OF THE COUNTY,


AND INCLUDED LANGUAGE THAT REQUIRED THE COUNTY TO WITHHOLD A STOCKPILE OF PRODUCTS, AND AUTHORIZED "LIMITATIONS OF QUARRY PRODUCTS FOR SALE AS TO PROVIDE THE AVAILABILITY OF PRODUCT TO THE LARGEST NUMBER OF CITIZENS OF THE COUNTY WHO MAY DESIRE TO MAKE SUCH PURCHASES AS WAS REASONABLE AND PRACTICABLE."



- On June 19, 2018, Oconee County Council approved the purchase of a mobile mine duty crushing plant for the Rock Quarry.
- The mobile plant includes eight mobile units:
 - Primary Jaw
 - Secondary Cone Plant
 - Tertiary Cone Plant
 - Two Screen Plants
 - Three Tracked Stackers

This mobile equipment can be configured multiple ways and be moved around the Quarry to be closer to blasted sources of rock.

The mobile plant should produce up to 600 tons an hour of six different rock products when fully operational.



CHALLENGES:

- The Quarry experienced a gen-set failure for the cone due to a faulty stator.
 The gen-set failed due to arc flash. Since the plant is not yet wired into the power grid, these gen-sets are integral to the mobile plant operations.
- Sandvik provided a backup portable generator that was used to get up and running which is still on site.
- Various plant parts have been repaired or replaced by the vendor since the plant was delivered to the County:
 - Screeners
 - communication cables
 - an electrical sensor that controls a conveyor
- Additionally, a screen monitor was under factory recall. The monitor is operational but limits observation.
- A switch has also been replaced on an electric breaker to be up sized for the rock hammer at the jaw crusher



	Crushing Compone		
1981	Telsmith Screen Deck		
1988	Telsmith 44 Gyratory Cone Crusher – Replaced 2016		
1997	Simplicity Screen Deck		
1998	Telsmith 30XSS Jaw Crusher		
	Telsmith Grizzly Feeder		
2000	Telsmisth S2 Gyratory Cone Crusher – Replaced w/ Retrofit	2014	
	Telsmith S ₂ Gyratory Cone Crusher (Retrofit)		
2016	Telsmith 44 SBS Gyratory Cone Crusher		
2018	Sandvick Primary Jaw Crusher		
2018	Sandvick Secondary Cone Plant		
2018	Sandvick Tertiary Cone Plant		
2018	Sandvick Hybrid Mobile Screen Plant		
2018	Sandvick Hybrid Mobile Screen Plant w/ Vibrating Cone		



Current Product Prices

MATERIAL DESCRIPTION	CHECK PRICE	CREDIT/DEB	MATERIAL DESCRIPTION	AVERAGE
Oconee Rock Quarry	(PERTON)	IT (PER TON)	Local retail product prices	RESALE PRICE (PERTON)
CRUSHER RUN 1 1/2"	\$11.60	\$11.97	CRUSHER RUN 1 1/2"	\$39.96
CRUSHER RUN	\$9.35	\$9.65	CRUSHER RUN	N/A
2" X 3" SURGE	\$13.85	\$14.29	2" X 3" SURGE	\$50.60
SCREENINGS	\$6.60	\$6.81	SCREENINGS	\$45.27
57: 1" CLEAN STONE	\$13.60	\$14.04	57: 1" CLEAN STONE	\$44.30
789: 3/8" X ⅓"	\$13.10	\$13.52	789: 3/8" X ½"	\$46.90
4" X 8" RIP RAP – CLASS A	\$15.35	\$15.84	4" X 8" RIP RAP – CLASS A	\$57.27
9" X 15" RIP RAP – CLASS B	\$15.60	\$16.10	9" X 15" RIP RAP – CLASS B	\$45.80
ASPHALTSAND	\$10.85	\$11.20	ASPHALT SAND	\$46.90
BOULDERS - CLASS E	\$20.85	\$21.52	BOULDERS – CLASS E	\$51.80
FLAT BOULDERS	\$23.35	\$24.10	FLAT BOULDERS	\$55.80
15 1/2" X 27" RIP RAP – CLASS C	\$15.85	\$16.62	15 1/2" X 27" RIP RAP – CLASS C	\$45.80
21 1/2" X 27" RIP RAP – CLASS D	\$16.10	\$16.62	21 ½" X 27" RIP RAP – CLASS D	\$45.80
FILL DIRT	\$1.00	\$1.03	FILL DIRT	N/A

Oconee County's price per ton is less than half of the market price for quarry products in the area




Tonnage History

Year	Tons Sold
2008-2009	408,814
2009-2010	445,248
2010-2011	398,621
2011-2012	344,909
2012-2013	388,295
2013-2014	390,518
2014-2015	447,806
2015-2016	560,047
2016-2017	508,778
2017-2018	616,068
2018-2019	616,011
2019-2020*	539,869

Revenue History


	Revenue
2008-2009	\$2,910,674
2009-2010	\$3,042,536
2010-2011	\$2,844,466
2011-2012	\$2,571,970
2012-2013	\$2,771,055
2013-2014	\$3,168,773
	\$3,773,868
2015-2016	\$5,504,893
2016-2017	\$5,299,638
2017-2018	\$6,014,874
	\$6,311,441
2019-2020*	\$6,180,702





In 2020, 18 staff members produced an average of 4,000 tons per day, an estimated \$25,000 in daily revenue

OCONEE ROCK QUARRY: THEN AND NOW



June 02, 2020

An overview of the Oconee County Rock Quarry operations, revenue and expenses.

Oconee County Rock Quarry

PRESENTED BY: AMANDA BROCK, ADMINISTRATOR

ROCK QUARRY MISSION STATEMENT

The mission of the Oconee County Quarry is to provide a safe environment for employees and those who utilize the facility. It is our objective to produce a high-quality crushed stone product at a reasonable price thereby participating in the stimulation of our local economy. We will continue to work diligently to meet or exceed the expectations of our governing bodies.

DESCRIPTION OF SERVICES

The Rock Quarry mines granite and crushes it into various sized products. Once the County need for crushed stone is met, the surplus is sold. The sale of a quality product at a reasonable price allows the Quarry the opportunity to participate in the local economy. The Quarry provides products, equipment and the expertise of skilled employees to assist other County departments.

HISTORY

Ground was broken at the Oconee County Rock Quarry in 1948. Inmate labor, using picks, shovels and muledrawn carts, worked to provide rock for use on County roads. Equipment, manpower and know-how were scarce until 1975 when Tommy Crumpton, a knowledgeable and accomplished miner, was hired to bring the Quarry up to its potential production.

Though the Quarry now had the know-how, it was still lacking equipment and manpower. After evaluating the situation, Oconee County Council approved a plan to enable the plant to meet County and private demand. In 1979, Oconee County invested \$750,000 in upgrades the 30-year old Crusher plant, and began marketing quarry materials for sale to the private sector.

Council approved the funds needed to hire equipment operators and necessary personnel to maintain the plant and to put the infrastructure and stationary crushing equipment in place to bring production up to potential. Over the next 25 years, components were repaired or replaced as they were worn beyond reasonable use.

In 2000, the crushing plant was producing about 200 tons per hour. Demand increased substantially over the previous ten years. As demand increased and equipment deteriorated, Quarry personnel decided it was time to request monies to upgrade a small portion of the original concrete support structures, the jaw crusher feeder, one (of two) cone crushers and some of the electrical system. Council approved the request and bids were solicited with a scheduled completion date of May 1, 2000.

As production increased beyond the needs of the County (and donations made to municipalities), County Council, in Ordinance 2002-08, authorized the sale of "surplus" gravel, stone and like products for sale to exterior parties. Even at this time, the county recognized that the sale of surplus materials could create a shortage for the necessary operations of the County, and thus included language that required the county to withhold a stockpile of products, and authorized limitations of quarry products for sale as to provide the availability of product to the largest number of citizens of the County who may desire to make such purchases as was reasonable and practicable.

Oconee County Rock Quarry

In 2005, crushing plant production was about 233 tons per hour. The Rock Quarry began to focus on communicating with local contractors and implemented customer-friendly policies. Even in that volatile economy, rock sales tonnages increased a whopping 57% over the 1990 statistics.

Today, the Oconee County Quarry produces about 485 tons per hour and sells an average of 575,000 tons annually, which is approximately \$5,965,000.00 in yearly sales, despite the price per ton being less than half of the market price for quarry products in the area.

CURRENT PRODUCT PRICES OCONEE COUNTY ROCK QUARRY

Material Description	Check Price	Credit/Debit
·	(per ton)	(per ton)
Crusher Run 1 1/2"	\$11.60	\$11.97
Crusher Run	\$9.35	\$9.65
2" x 3" Surge	\$13.85	\$14.29
Screenings	\$6.60	\$6.81
57: 1" Clean Stone	\$13.60	\$14.04
789: 3/8" x ½"	\$13.10	\$13.52
4" x 8" Rip Rap – Class A	\$15.35	\$15.84
9" x 15" Rip Rap — Class B	\$15.60	\$16.10
Asphalt Sand	\$10.85	\$11.20
Boulders – Class E	\$20.85	\$21.52
Flat Boulders	\$23.35	\$24.10
15 ½" x 27" Rip Rap —	\$15.85	\$16.62
Class C	j	
21 ½" x 27" Rip Rap —	\$16.10	\$16.62
Class D		
Fill Dirt	\$1.00	\$1.03

LOCAL RETAIL PRODUCT PRICES

Material Description	Average Resale
	Price (per ton)
Crusher Run 1 1/2"	\$39.96
Crusher Run	N/A
2" x 3" Surge	\$50.60
Screenings	\$45.27
57: 1" Clean Stone	\$44.30
789: 3/8" x ½"	\$46.90
4" x 8" Rip Rap — Class A	\$57.27
9" x 15" Rip Rap — Class B	\$45.80
Asphalt Sand	\$46.90
Boulders – Class E	\$51.80
Flat Boulders	\$55.80
15 ½" x 27" Rip Rap – Class	\$45.80
C 21 14" + 27" Bin Bon Class	¢45.00
21 1/2" x 27" Rip Rap - Class	\$45.80
D	N. / A
Fill Dirt	<u> N/A</u>

CURRENT EQUIPMENT

The Oconee County Rock Quarry has been operating at a demanding pace over the last fifteen (15) years. The current crushing plant utilizes multiple components to produce over ten (10) different products. The main components are: the Jaw, conveyor belts, two (2) Cone Crushers, and two (2) Screen Decks.

The Jaw Crusher vibrates two metal plates together to break the large boulders which were produced by an emulsion blast. This is the first step in the process to produce a smaller product which can be fed in to the cone crushers. Conveyor systems move the processed material through multiple crushing channels. The Jaw production then moves into the first Cone Crusher which is a round crusher that vibrates back and forth as the material falls down the chamber and falls out the bottom onto a Screen Deck. The Screen Deck is a flat unit which has multiple metal screens which filter out smaller products and the larger product then moves to the next Cone Crusher which follows the same process. The second cone crusher product falls onto the second screen deck to be filtered once again. The layered Screen Deck mesh is sized to allow specific sizes to be removed from the process as a finished product.

On June 19, 2018, Oconee County Council approved the purchase of a mobile mine duty crushing plant for the Rock Quarry. This mobile plant includes eight mobile units: the Primary Jaw, the Secondary Cone Plant, the Tertiary Cone Plant, two Screen Plants, and three Tracked Stackers. This mobile equipment can be configured multiple ways and be moved around the Quarry to be closer to blasted sources of rock. The mobile plant should produce up to 600 tons an hour of six different rock products when fully operational.

The Oconee County Rock Quarry took ownership of the Sandvick mobile plant on December 19, 2019. While


some issues have caused down time, many have been resolved or being are addressed. Quarry experienced a gen-set failure for the cone due to a faulty stator. The gen-set failed due to arc flash which may have been caused by improper closure procedure by the vendor. Since the plant is not yet hooked into the power grid, these gen-sets are integral to the mobile plant operations. Sandvik



provided a backup portable generator that was used to get up and running which is still on site.

Various plant parts have been repaired or replaced by the vendor since the plant was delivered to the County, including screeners, communication cables, and an electrical sensor that controls a conveyor. A screen monitor was under factory recall. The monitor is operational but limits observation of the corresponding screener. A switch has also been replaced on an electric breaker to be up sized for the rock hammer at the jaw crusher.

Although facing growing pains from learning and operating the new plant, the Rock Quarry has been able to produce enough to sell approximately 4,000 tons per day, an estimated \$25,000 in daily revenue. All parts and components have been satisfactorily delivered and thoroughly inspected.



Oconee County Rock Quarry

The mobile plant will be commissioned when it has met peak production, all quality tests have passed and the warranty begins. Every piece of equipment is operational and has been operated to peak production; however, quality control testing continues.

The chart below identifies current equipment and the year the equipment was purchased. While some of the equipment has been upgraded, the stationary support component, which serves as the structural base is still original.

	Crushing Components	
1981	Telsmith Screen Deck	
1988	Telsmith 44 Gyratory Cone Crusher – Replaced 2016	
1997	Simplicity Screen Deck	
1998	Telsmith 30XSS Jaw Crusher	
2000	Telsmith Grizzly Feeder	
2000	Telsmisth S2 Gyratory Cone Crusher – Replaced w/ Retrofit 2014	
2014	Telsmith S2 Gyratory Cone Crusher (Retrofit)	
2016	Telsmith 44 SBS Gyratory Cone Crusher	
2018	Sandvick Primary Jaw Crusher	
2018	Sandvick Secondary Cone Plant	
2018	Sandvick Tertiary Cone Plant	
2018	Sandvick Hybrid Mobile Screen Plant	
2018	Sandvick Hybrid Mobile Screen Plant w/ Vibrating Cone	



Statistics

This section includes multiple spreadsheets and charts which indicate statistical performance of the Rock Quarry Operations.

Quarry Tons Sold

Year	Tons Sold		
2008-2009	408,814		
2009-2010	445,248		
2010-2011	398,621		
2011-2012	344,909		
2012-2013	388,295		
2013-2014	390,518		
2014-2015	447,806		
2015-2016	560,047		
2016-2017	508,778		
2017-2018	616,068		
2018-2019	616,011		
2019-2020*	539,869		

*FY 2019-2020 Outside Tons Sold do not reflect a full year as the information was pulled on May 22, 2020, prior to the end of the fiscal year.



Quarry Sales Revenue

Year	Revenue		
2008-2009	\$2,910,674		
2009-2010	\$3,042,536		
2010-2011	\$2,844,466		
2011-2012	\$2,571,970		
2012-2013	\$2,771,055		
2013-2014	\$3,168,773		
2014-2015	\$3,773,868		
2015-2016	\$5,504,893		
2016-2017	\$5,299,638		
2017-2018	\$6,014,874		
2018-2019	\$6,311,441		
2019-2020*	\$6,180,702		

Revenue has increased almost 50% in 10 years.



*FY2020 is YTD as of 5/31/2020

Annual Total Tonnage

Oconee County Quarry Annual Total Tonnage											
	FY 2010	FY 2011	FY 2012	FY 2013	FY 2014	FY 2015	FY 2016	FY 2017	FY 2018	FY 2019	FY 2020*
Tons	497,819	452,616	381,183	420,468	418,632	482,620	560,809	508,798	616,069	616,011	572,479



Rock Quarry Personnel

Oconee County Quarry Personnel									
	FY 2012	FY 2013	FY 2014	FY 2015	FY 2016	FY 2017	FY 2018	FY 2019	FY2020
Personnel	16	16	16	16	17	19	19	19	18

ROCK QUARRY ENTERPRISE FUND


The Fiscal Year 2019-2020 fee schedule included a fifty cent per ton increase on all products except dirt, which will increase by twenty-five cents per ton. The increase was necessary to offset projected operational costs. Twenty-five cents per each ton sold has been set aside for the purpose of land acquisition, should it become available, to enable the Quarry to expand in the future. The mine is currently permitted until the year 2050.

Fiscal Year 2019-2020 saw a transfer of \$750,000.00 from the Rock Quarry Enterprise Fund to the Oconee County General Fund, a \$250,000.00 increase from previous fiscal years. The transfer to the General Fund helps to offset the need for funds which would otherwise be necessary to produce through tax revenue.

Rock Quarry: Enterprise Fund 2019-2020 Budget

Description	FY 2016 Actual	FY 2017 Actual	FY 2018 Actual	FY 2015 Budget	FY 2020 Approved
Operating Revenues:		MATERIAL PROPERTY.	THE RESERVE OF THE PERSON NAMED IN		Charles of the
Customer Sales	\$ 5,020,500	\$ 5,231,194	\$ 5,868,823	\$ 5,750,000	\$ 6,685,075
Bond Proceeds	- The state of the	with a constraint well in		6,500,000	
Miscellaneous	5,961	425	6.248	5,500	5,500
Total Revenues	5,027,451	5,231,620	5,575,071	12,255,500	E(6810,67/5
Operating Expenses:			XIIII SULESIANIA	SHARE PROPERTY.	CARLES AND DESCRIPTION OF THE PARTY OF THE P
Salaries & Wages	705,443	758,920	810,994	785,591	843,663
Overtime	100,936	89,034	99,157	40,000	40,000
Social Security	57,371	59,615	64,437	63,158	67,600
Retirement	88,316	95,384	121,392	120,206	137,498
Workers Compensation	20,649	23,560	45,505	34,759	37,204
Health Insurance	197,672	222,846	264,895	173,641	173,641
Dental	8,848	9,252	1,572		
Vision	1,441	1,507	272	- 2	
GASB 68 Pension Expense	33,258	47,379	61,702	50,000	50,000
Salary & Wage Totals	1,214,934	1,307,497	1,470,026	1,267,355	1,349,606
Equipment Maintenance	425,771	326,098	260.224	319,300	290,000
Professional	2,769	11,920	70,560	6,324	6,450
Equipment Rental	15,465	10,807	17,803	17,340	17,350
Blasting	445,274	485,663	602,789	600,000	750,000
Telecommunications	2,787	2,734	2.830	3,825	3,825
Data Processing	996	2,649	2.094	2.754	2,755
Copier Click Charges	2.090	1,669	1,388	1,648	1,650
neurance - Property and Liability	8,193	25,860	27,387	40,000	60,000
Advertising	336	336	318	420	00,000
	330	200	310	200	200
Bonds	•	200	-	200	200
Dues: Organizations	2.002	4.207	E 071	10.374	10,375
Staff Development	2,082	1,387 3.496	5,971 3.500	3,600	3,600
Special Departmental Supplies	2,964	term outliness	the same of the sa		The second secon
Building/Grounds Maintenance	6,742	7,974	7,700	8,343	8,350
Gas and Fuel Oll	389	11	500	500	500
Electricity	105,461	114,526	127,371	120,000	140,000
Nater/Sewer/Garbage	1,922	1,217	1,233	2,100	2,000
Safety Equipment	5,311	6,087	5,379	5,460	5,450
Small Equipment	5,237	18,490	7,108	17,000	10,000
Operational	20,386	24,472	23,308	24,100	25,000
Food	1,000	1,255	1,177	1,300	1,500
T Replacement	4,325	4,114	1,090	2,600	2,600
UniformalClothing	6.310	4,708	7,030	6,400	6,400
Equipment, Capital Expense	0,510	4,700	1,000	5,300	0,400
Equipment Replacement				000,000	700,000
T Equipment, Capital Expense				000,000	,50,000
	1.5			400,000	400.000
Capital Land	1,422	1.425	841	1,000	1,000
Credit Application Fee	325.604	218,430	272.716	330.000	300,000
Vehicle Maintenance					12,000
Gasoline	6,999	8,474	9,699	12,000	
Dieeel	153,018	173,823	224,056	250,000	300,000
Update Crusher Plant	•				
Loss on Sale of Capital Assets	-			•	
Gasoline	364,538	347,312	354,636	365,489	690,010
Depletion Expense	6,901	6,882	6,882	10,000	10,000
Total Operating Expenditures	\$ 3,139,226	\$ 3,120,518	\$ 3,515,616	\$ 4,634,732	\$ 5,110,621
Net Operating Income (Loss)	1,888,235	2,111,102	2,359,455	7,620,768	1,579,954
Transfer to General Fund	(502,000)	(500,000)	(500,000)	(500,000)	(750,000
Plant Upgrade		-	-	(7,500,000)	
Loss on Disposal of Capital Assets	(12,174)	(32,982)		1	
Lease Interest Payment	1350	_	(10,869)		(450,072
Lesse Issuance Cost		-	(63,829)		(252,380
Capital Contributions	18,478		7,660		A STATE OF THE STA
Change in Net Assets	MANAGE I	1,57/8,120	THE PROPERTY OF	\$ (379,232)	\$ 127,500
Net Position, Beginning of Year	4,411,197	5,803,736	6,814,580	8,607,397	8,228,165
Net Position, End of Year	5,803,736	7,381,856	8,607,397	8,228,165	8,355,667

QUARRY OPERATIONS AND THE UPCOMING FISCAL YEAR





Oconee County Council, Administration and staff are currently working on the Fiscal Year 2020-2021 Budget. Oconee County Administrator, Amanda Brock, requested that Council considers the additional of a full-time staff member to help the Quarry meet the ever growing demand. Additional budget considerations include an increase to professional services and equipment maintenance.

Oconee County Administration recommended the FY 2020-2021 transfer from the Rock Quarry Enterprise Fund to the General Fund in the amount of \$1,000,000.00.

The commissioning of the mobile plant and increased production will allow from time to time surplus stone, gravel and related products available for sale at the Quarry. Based on previous years' data and increased production capabilities, the Quarry anticipates that the outside sale revenue will continue to increase.

The Quarry will continue to make improvements to produce the highest quality product in amounts necessary to meet demand and to give exceptional service to our citizens and patrons. The Quarry will take care to be good environmental stewards and meet or exceed the standards set by the industry and government agencies.

Quarry Five Year Sales Summary

2019-2020	Tonnage	Monies
Annual Totals	539,869.20	\$ 6,180,702.15
Annual Transactions		32,993

2018-2019	Tonnage	Monies		
	616,010.67	\$	6,311,441.84	
Annual Transactions			33,584	

2017-2018	Tonnage	Monies
	616,068.22	\$ 6,014,874.91
Annual Transactions		35,184

2016-2017	Tonnage	Monies
	508,777.67	\$ 5,299,638.58
Annual Transactions		29,042

2015-2016	Tonnage	Monies
	560,046.67	\$ 5,504,893.04
Annual Transactions		29,883.00

Sales to date 2019-2020

5/31/2020

May 2020			May 2019				May 2018				
	Out-life Color	<u> </u>		<u> </u>							
Outside Sales			Outside Sales				Outside Sales				
Product #1-Crusher Run	Tonnage	Monies	Product	Топпаде	L	Monles	Product	Tonnage	Т	Monies	
	23,492.12		46 #1-Crusher Run	16,297.51	\$	184,858.18	#1-Crusher Run	14,444.25	5	148,255,14	
#2-Crusher Run	573.17		27 #2-Crusher Run	196.46		1,843.00	#2-Crusher Run	1,979.59	5	17,527.84	
#3-Surge 2"x3"	4,477.85		59 #3-Surge 2"x3"	2,514.80	\$	35,103.53	#3-Surge 2"x3"	4,900.39		63,671.35	
#4-Screenings	3,423.59		57 #4-Screenings	4,706.75	\$	20,222.55	#4-Screenings	4,524.94		20,119.23	
#5-1" Clean (57)	10,624.56	\$ 152,078.	35 #5-1" Clean (57)	11,981.25	\$		#5-1" Clean (57)	14,766.60	-	179,842.32	
#6-Pea Gravel (789)	2,057.20		57 #6-Pea Gravel (789)	4,877.45	\$	55,585.51	#6-Pea Gravel (789)	3,814.82	ı.	40,645.73	
#7-Class A Rip Rap	1,366.00	\$ 22,047.	79 #7-Class A Rip Rap	1,908.71	\$		#7-Class A Rip Rap	1,260,83	Š	18,146.76	
#8-Class B Rip Rap	65.57	\$ 1,087.	77 #8-Class B Rip Rap	107.84	\$		#8-Class B Rip Rap	82.79	Š	1,118.87	
#9-Asphalt Sand	3,474.05	\$ 32,600.	9 #9-Asphalt Sand	4,556.24	\$		#9-Asphalt Sand	6,910,47	Š	64,625.14	
#13-Class E Boulders	-	\$ -	#13-Class E Boulders	17.51	\$		#13-Class E Boulders	130.21	Ś	2,670.75	
#14-Flat Boulders		\$	#14-Flat Boulders	108.60	5		#14-Flat Boulders	100.21		2,409.26	
#15-Class C Rip Rap	14.93	\$ 250.	4 #15-Class C Rip Rap	102.58	5		#15-Class C Rip Rap	59.74	Ś	854.68	
#16-Class D Rip Rap	<u> </u>	\$ -	#16-Class D Rip Rap	<u> </u>	s		#16-Class D Rip Rap	21.09	Š	326.38	
#17-Overburden	1,693.38	\$ 1,795.	3 #17-Overburden	13,771.95	S	8,468,76	#17-Overburden	2,427.34	Ś	1,286.45	
Subtotals	51,262.42	\$ 610,284.	3 Subtotals	61,147.65			Subtotals	55,423.27	Ś	561,509.90	
					<u> </u>	·			ř	301,309.30	
	County Use			County Use				County Use			
Product	Tonnage	Monies	Product	Топпаде	1	Monies	Product	Толладе		Monies	
#1-Crusher Run	1,533.10	\$ 17,784.0	0 #1-Crusher Run	4,438.32	5	48,991,16	#1-Crusher Run	3.238.50	Ś	32,708.88	
#2-Crusher Run		ş ·	#2-Crusher Run	-	5		#2-Crusher Run	3,230.50	Š	22,700.00	
#3-Surge 2"x3"	220.71	\$ 3,056.8	4 #3-Surge 2"x3"	14.06	s		#3-Surge 2"x3"	19.49	Ś	240.70	
#4-Screenings	•	\$	#4-Screenings	99.85	Ś		#4-Screenings	58.36	\$	326.82	
#S-1" Clean (57)		\$ -	#5-1" Clean (57)	410.47	Ś		#5-1" Clean (57)	30.30	Š	320.82	
#6-Pea Gravel (789)		\$ -	#6-Pea Gravel (789)	•	Š	-	#6-Pea Gravel (789)	 	5		
#7-Class A Rip Rap	18.86	\$ 289.	0 #7-Class A Rip Rap	22.04	\$	327,30	#7-Class A Rip Rap	98.93	Š	1,370.19	
#8-Class B Rip Rap		\$ -	#8-Class B Rip Rap	98.88	Ś		#8-Class & Rip Rap	37.62	Ś	530.45	
#9-Asphalt Sand	•	\$ -	#9-Asphalt Sand	•	ŝ		#9-Asphalt Sand	37.02	\$	330.43	
#13-Class E Boulders	-	\$ -	#13-Class & Boulders		\$		#13-Class E Boulders	 	\$	_ _	
#14-Flat Boulders	-	\$ -	#14-Flat Boulders		\$		#14-Flat Boulders	- `	\$	-	
#15-Class C Rip Rap	14.98	\$ 237.4		 	\$		#15-Class C Rip Rap	-	<u> </u>	<u> </u>	
#16-Class O Rip Rap	-	Š ·	#16-Class D Rip Rap		Š		#16-Class O Rip Rap	707.30	\$	2052.2	
#17-Overburden	-	s -	#17-Overburden	737.39	\$		#17-Overburden	202.20	5	2,952.12	
Subtotals	1,787.65	\$ 21,357.7		5,821.01			Subtotals	260.61	\$	130.34	
Monthly Total	53,050.07	\$ 631,651.9		66,968.66	5		Monthly Total	3,915.71		38,259.50	
Monthly Transactions	3,388		Monthly Transactions	4,011	•			59,338.98	\$	599,769.40	
			Individual Housecous	4,011			Monthly Transactions	3,347			

July 2019			-	July 2018		July 2017				
Outside Sales		Outside Sales				Outsiles				
Product	Tonnage	Monies	Product	Tonnage	1	Monies		Outside Sales	_	
#1-Crusher Run	13,520.55		7 #1-Crusher Run	12,679.28	İŝ	The second secon	#1-Crusher Run	Tonnage	-	Monies
#2-Crusher Run	1,138.27		9 #2-Crusher Run	1,019.06	-		#2-Crusher Run	16,146.68	\$	172,451.0
#3-Surge 2"x3"	3,229.39		9 #3-Surge 2"x3"	3,450.57	_			873.35	\$	7,735.4
#4-Screenings	4,375.57		0 #4-Screenings	4,750.99	_		#3-Surge 2"x3"	1,905.72	\$	24,933.8
#5-1" Clean (57)	12,806.27		5 #5-1" Clean (57)	13,197.97	-		#4-Screenings	9,086.24	\$	51,419.1
#6-Pea Gravel (789)	4,380.08		8 #6-Pea Gravel (789)	5,452.16			#5-1" Clean (57)	8,319.33	\$	106,013.6
#7-Class A Rip Rap	2,342.95		4 #7-Class A Rip Rap	1,463.38	-		#6-Pea Gravel (789)	1,338.62	\$	16,010.3
#8-Class B Rip Rap	195.12		7 #8-Class B Rip Rap	22.17	_		#7-Class A Rip Rap	811.54	\$	11,871.2
#9-Asphalt Sand	2,622.38		1 #9-Asphalt Sand	5,162.22			#8-Class B Rip Rap	218.66	\$	3,122.9
#13-Class E Boulders	91.54	\$ 1,974.6		152.01		48,267.88		3,983.47	\$	37,261.8
#14-Flat Boulders	36.06		The second secon	540.20	-		#13-Class E Boulders	18.47	\$	378.8
#15-Class C Rip Rap	88.53		9 #15-Class C Rip Rap		-		#14-Flat Boulders	92.23	\$	2,185.0
#16-Class D Rip Rap	-	\$ -	#16-Class O Rip Rap	102.66	-		#15-Class C Rip Rap	154.82	\$	2,234.3
#17-Overburden	6,696.29	\$ 4,880.00		7.21	\$		#16-Class D Rip Rap	19.93	\$	308.4
Subtotals	51,523.00		Subtotals	5,180.79	\$		#17-Overburden		\$	
	1 22,525.00	\$ 525,332.3·	Juntotals	53,180.67	\$	521,018.33	Subtotals	42,969.06	\$	435,926.2
	County Use			County Use	_			County Use		
Product	Tonnage	Monies	Product	Tonnage		Monies	Product			Monies
#1-Crusher Run	2,194.66	\$ 24,360.77	#1-Crusher Run	1,660.02	\$	16,766.27	#1-Crusher Run	1,497.68	\$	15,126.5
#2-Crusher Run		\$ -	#2-Crusher Run		\$	-	#2-Crusher Run		\$	13,120.3
#3-Surge 2"x3"	150-8	\$ -	#3-Surge 2"x3"	18.75	\$	231.56	#3-Surge 2"x3"	11.02	\$	136.1
#4-Screenings	-	\$ -	#4-Screenings		\$	-	#4-Screenings	-	\$	150.1
#5-1" Clean (57)	200.55	\$ 2,627.22	#5-1" Clean (57)		\$	-	#5-1" Clean (57)		\$	
#6-Pea Gravel (789)	-	\$ -	#6-Pea Gravel (789)		\$	-	#6-Pea Gravel (789)		\$	
#7-Class A Rip Rap	12.51	\$ 185.78	#7-Class A Rip Rap	32.40	\$	448.75	#7-Class A Rip Rap	100.25	\$	1,388.46
#8-Class B Rip Rap	105.18	\$ 1,588.22	#8-Class B Rip Rap		\$	-	#8-Class B Rip Rap	100.23	5	1,500.41
9-Asphalt Sand	10000	\$ -	#9-Asphalt Sand	21.85	\$	204.30	#9-Asphalt Sand	1	\$	
13-Class E Boulders		\$ -	#13-Class E Boulders	12.44	\$		#13-Class E Boulders	-	\$	
14-Flat Boulders		\$ -	#14-Flat Boulders				#14-Flat Boulders		\$	
115-Class C Rip Rap		\$ -	#15-Class C Rip Rap	-			#15-Class C Rip Rap	-	\$	
16-Class D Rip Rap	100	\$ -	#16-Class D Rip Rap				#16-Class D Rip Rap		\$	
117-Overburden	15.85	\$ 11.89		-			#17-Overburden		\$	
Subtotals	2,528.75	\$ 28,773.88	Subtotals	1,745.46	Ś	17,891.59		1,608.95	\$	10 000 10
Monthly Total	54,051.75		Monthly Total		Ś		Monthly Total	44,578.01	\$	16,651.14
Monthly Transactions	3,260		Monthly Transactions	3,167	-	0.00,505.52	Monthly Transactions	2,650	Þ	452,577.43
	Tonnage	Monies		Tonnage		Monies	monthly fransactions	Tonnage		Monies
Annual Totals	539,869.20	\$ 6,180,702.15			\$	6,311,441.84		616,068.22	Ś	6,014,874.91
Innual Transactions		32.993	Annual Transactions				Annual Transactions	020,000.22	4	35,184